

# PUBLIC NOTICE REGULAR BOARD MEETING AGENDA Wednesday, July 24, 2024 Station 32, 8905 Koch Field Road, Flagstaff AZ 6:00 pm

# www. zoom.us / Meeting ID: 885 2281 1636 Passcode 432385

https://us02web.zoom.us/j/88522811636?pwd=dlVDTzJzOHRRZWthaGdnU0gyTWtKQT09

Pursuant to A.R.S. 38-431.01, notice is hereby given to the Board of Directors and the public that the Summit Fire District will hold a Regular Meeting open to the public. The Governing Board of Summit Fire & Medical District will meet in a Regular Session on Wednesday July 24, 2024, at 6:00 p.m. The meeting will be held in person and remotely through technological means (see above). The meeting room will be open to the public at 5:30pm. Members of the Governing Board will attend either in person or by technological means. The Board may vote to go into Executive Session on any agenda item, pursuant to ARS 38-431.03(A)(3) Discussion or consultation for legal advice with the county attorney or attorneys of the public body. <u>All items are set for possible action</u>.

- 1. CALL TO ORDER
- 2. ROLL CALL OF BOARD MEMBERS / AFFIRMATION OF QUORUM
- 3. PLEDGE OF ALLEGIANCE

### 4. CALL TO THE PUBLIC

The Chairman shall announce this portion of the District Board meeting as a Call to the Public which is for public input/comment, in accordance with A.R.S. §38-431.0(H). Those wishing to address the Board regarding an issue within the jurisdiction of this public body may do so by completing a Request to Comment Form and submitting it to the Staff in person. If attending via remote, comments are to be sent to Staff via chat options prior to the start of the meeting. Individuals addressing the Board are limited to two minutes for their comments but may submit written comments for the Board records. The Chairman will recognize each individual. The Governing Board cannot discuss or take legal action on any issues raised during the Public Forum unless they are agendized due to restrictions of the Open Meeting Laws.

- 5. **CONSENT AGENDA** Items on the consent agenda are of a routine nature or have been previously studied by the Governing Board. Items on the Consent agenda are intended to be acted upon in one motion unless the Board wishes to hear any of the items separately.
  - a. Discussion and Approval of the Regular Board Meeting Minutes of June 19, 2024
  - b. Approval of Reconciliations and Financial Reports for June 2024

- Current Events Summaries, Reports, and/or Correspondence
  In accordance with A.R.S. 38-431.02(K), <u>the Board shall not propose, discuss, deliberate, or take legal action</u> on any matter in the following summaries:
  - a. Monthly Run Report On Duty Battalion Chief
  - b. Monthly Chief Updates Chief Gaillard, Chief Wilson, Chief Fennell
  - c. Local 1505 Update Union Representative
  - d. Coconino County Update
- 7. **NEW BUSINESS / ACTION ITEMS Public Comment**: Public comment/input is welcomed after each agenda item of New Business/Action Items and Unfinished Business. Individual comments are limited to two minutes per individual and must pertain to the specific agenda item.
  - a. Review, discuss, and possible action on **Intergovernmental Agreement** for Firefighter Mental Health Services between Pinewood Fire District, Highlands Fire District and Summit Fire & Medical District.
- 8. **FIRE BOARD COMMENTS** Board Member comments are meant to inform and clarify. No action will be taken. Only Board Members can speak.

#### ADJOURNMENT

Posted on or before July 23, 2024, which is at least 24 hours prior to the Public Hearing. The complete packet of information from the Board meetings or portions thereof is available from the Administrative Office upon completion of a Public Records Request. The District Administrative Office is accessible to the handicapped. In compliance with the Americans with Disabilities Act (ADA), those with special needs, such as large-type face print or other reasonable accommodations may request those through the Summit Fire and Medical District Administrative Offices (928-526-9537) at least twenty-four hours before the meeting.



# **BOARD MEETING MINUTES**

Wednesday, June 19, 2024

### Station 32, 8905 Koch Field Road, Flagstaff AZ

#### 1. CALL TO ORDER

Board Chair Timney called the Regular Board Meeting to order at 6:00 pm.

### 2. ROLL CALL OF BOARD MEMBERS / AFFIRMATION OF QUORUM

Members Present:Chair Timney, Board Members Scott Walton, Robb Faus, Rick Parker<br/>Jim Doskocil (Zoom)Members Absent:NoneAdministration:FC Gaillard, DC Fennell, BC Fisk, V Fennema, T Schieffer,<br/>A Kester (Zoom)

#### 3. Pledge of Allegiance

#### 4. CALL TO THE PUBLIC – N/A

- 5. CONSENT AGENDA
  - a. Discussion and Approval of the Regular Board Meeting Minutes of May 15, 2024
  - b. Approval of Reconciliations and Financial Reports for May 2024.

Board Member Rick Parker motioned to approve the minutes from the May 15 meeting, and the financial reports for May 2024. Motion was seconded by Scott Walton.

Vote Conducted. MOTION PASSED unanimously.

AYES: Walton, Timney, Doskocil, Faus

NAYES: None

#### 6. Current Events Summaries, Reports, and/or Correspondence

- a. Monthly Run Report
  - BC Fisk reported:
    - Run report for May 2024. Total of 112 calls, with 64 being emergent calls. Call distribution is as follows: District 31 had 39 calls, District 32 had 59, and District 37 had 17, and out of district was 21 calls.
    - Avg response times: Sta# 31 at 9.83 min, #32 at 7.78 mins, #33 at 8.42, #36 at 8.42 mins. and #37 at 9.83, and Guardian at 11.83 min.
    - Benchmark Goal (90% under 10 mins): We were at 69.5%; 32 of 46 calls.
    - o Automatic Aid: Given 12 incidents; Received 12 Incidents.

b. Monthly Chief Updates: FC Gaillard, DC Fennell

#### FC Gaillard:

- Chiefs attended another meeting with Coconino County P & Z staff to discuss a comprehensive plan. There is a whole section dedicated to the Public Safety. Discussion items- CUP requirements for areas outside of our response areas, discussing a WUI code for the County, insurance crisis in the area, and one of their goals is to support /seek new revenue for Fire Districts.
- Chief Fennell has been looking at the Statewide Mutual Aid plan. The Bravo Fire at Camp Navajo is a good example where the need to call for mutual aid from areas outside of the GFR might have been needed.
- As of June 30, 2024, we are terminating our agreement to provide administrative support to Woods Fire District. All the files/documents we had custody of have been turned over to their board. We will still help if they have any questions.

#### DC Fennell:

- Recruits are in the process of completing all the required Pre-Employment tests and paperwork. Summit will have 3 candidates in the Academy slated to start July 22, 2024.
- Congratulations to BC Fisk for completing his probation time as our newest BC.
- We just had a Wildland Callout team return from a 14-day assignment by Globe, AZ. The team consisted of 2 from Summit, 1 from FFD, and I from HFD.
- We finally got all our Knox Boxes for Summit and the City keyed the same so you only need 1 key for either department.
- We have 3 people testing to go through paramedic class. They will start class on August 29<sup>th</sup>. It takes 12-14 months to get through the class.

#### 7. NEW BUSINESS / ACTION ITEMS

- a. Public Hearing: Board Chair Timney opened the Public Hearing by asking if anyone wished to comment on the proposed FY24-25 Chiefs Budget or the FY24-25 Go Repayment Budget. No one wished to speak. Chair Timney then closed the Public Hearing.
- b. Approval of the Resolution 2024-03-Adoption of the Chief's Budget for FY 24/25

Motion to approve Resolution 2024-03- Chief's Budget for FY 24/25 was made by Board Member Parker, seconded by Board Member Fausl. Vote Conducted. MOTION PAST ALL IN FAVOR AYES: Timney, Doskocil, Walton, Parker, Faus

c. Approval of the Resolution 2024-04 Go Bond Repayment Budget for FY 24/25.

Motion to approve the General Obligation (GO) Bond repayment budget for FY 24/25 was made by Board Member Faus, seconded by Board Member Walton. Vote Conducted. MOTION PAST ALL IN FAVOR AYES: Timney, Doskocil, Walton, Faus, Parker

d. Approval of the proposed Redemption Counseling Contract for \$39,427 for FY 24/25 which provides annual wellness check-in for each fire employee, ongoing sessions (4.2/week for 51 weeks/year), and a training session every quarter.

Motion to approve the Redemption Counseling Contract was made by Board Member Parker, seconded by Board Member Faus. Vote Conducted. MOTION PAST ALL IN FAVOR AYES: Timney, Doskocil, Walton, Faus, Parker e. Approval of the sale of 2 Type VI trucks to Firetrucks Unlimited for a total of \$36,000. Board members clarified that we did our due diligence on the price negotiated. Fleet Supervisor confirmed we do not need these 2 trucks any longer, and the maintenance costs are too high.

Motion to approve the sale was made by Board Member Parker, seconded by Board Member Walton.

Vote Conducted. Motion passes 4 to 1 in favor. AYES: Doskocil, Walton, Faus, Parker NAY: Timney

f. Approval of the purchase of a new mechanics/utility truck for the shop, not to exceed \$55k, which will occur after July 1, 2024. \$40k has already been approved in the budget for next year, and then the proceeds from the sale of the two (2) Type VI trucks will cover any additional costs to furnish the vehicle.

Motion to approve the purchase of a mechanic/utility truck after July 1, 2024, not to exceed \$55k was made by Board Member Parker, seconded by Board Member Walton. Vote Conducted. MOTION PAST ALL IN FAVOR AYES: Timney, Doskocil, Walton, Faus, Parker

g. Approval of the IGA for the Arizona Department of Forestry and Fire Management Cooperative Agreement between the State Forester and Summit Fire & Medical District

Motion to approve the renewal of the Cooperative Agreement IGA between SFMD and the State Forester was made by Board Member Faus, seconded by Board Member Parker. Vote Conducted. MOTION PAST ALL IN FAVOR AYES: Timney, Doskocil, Walton, Faus, Parker

ADJOURNMENT: Board Meeting adjourned at 7:40 pm

Motion to adjourn by Board Member Parker, seconded by Board Member Walton. Vote Conducted. MOTION PAST ALL IN FAVOR AYES: Timney, Doskocil, Walton, Faus

Respectfully submitted by:

Robb Faus, Board Clerk

# Summit Fire & Medical District Account Balances

| <b>Registered Balance</b> | July 2023      | Aug 2023       | Sept 2023      | Oct 2023       | Nov 2023       | Dec 2023       | Jan 2024       | Feb 2024       | Mar 2024       | Apr 2024       | May 2024       | June 2024      |
|---------------------------|----------------|----------------|----------------|----------------|----------------|----------------|----------------|----------------|----------------|----------------|----------------|----------------|
| Budget Stabilization      | \$1,504,518.40 | \$1,343,304.84 | \$1,093,179.91 | \$2,064,592.75 | \$3,437,995.96 | \$3,326,290.56 | \$3,141,868.59 | \$2,807,693.16 | \$2,772,896.17 | \$3,887,920.18 | \$3,283,599.73 | \$3,161,131.19 |
| OWA                       | \$178,007.29   | \$178,218.30   | \$173,366.57   | \$185,876.61   | \$231,543.02   | \$182,902.85   | \$183,301.76   | \$183,569.66   | \$185,538.50   | \$185,780.43   | \$189,002.73   | \$180,780.55   |
| Petty Cash                | \$2,775.22     | \$2,767.84     | \$3,153.15     | \$3,383.15     | \$3,813.15     | \$4,184.95     | \$946.75       | \$1,196.75     | \$1,296.75     | \$1,346.75     | \$1,596.24     | \$1,596.24     |
| Capital                   | \$688,883.48   | \$689,100.33   | \$691,094.80   | \$692,089.21   | \$694,345.79   | \$695,968.50   | \$119,041.35   | \$119,269.49   | \$119,446.41   | \$119,602.77   | \$163,295.55   | \$164,337.52   |
| Westside Capital          | \$427,614.04   | \$427,860.49   | \$429,172.53   | \$429,790.03   | \$431,191.38   | \$432,199.09   | \$433,120.76   | \$433,753.78   | \$434,397.21   | \$434,965.85   | \$435,628.77   | \$438,719.52   |
| Emergency                 | \$164,123.99   | \$114,218.58   | \$164,643.02   | \$264,807.93   | \$215,266.45   | \$215,769.67   | \$216,229.80   | \$216,545.83   | \$216,867.05   | \$217,150.93   | \$217,481.89   | \$269,075.35   |
| Debt Services / GO        | \$39,290.83    | \$39,815.20    | \$42,428.94    | \$98,043.27    | \$159,009.85   | \$121,316.02   | \$125,141.24   | \$130,446.51   | \$136,346.15   | \$192,260.51   | \$200,492.10   | \$12,280.63    |
| Contingency / COP         | \$1,884,932.27 | \$1,884,932.27 | \$1,884,932.27 | \$1,884,932.27 | \$1,884,932.27 | \$1,777,204.90 | \$1,777,204.90 | \$1,777,204.90 | \$1,777,204.90 | \$1,777,204.90 | \$2,209,933.18 | \$1,777,204.90 |
|                           |                |                |                |                |                |                |                |                |                |                |                |                |
| TOTAL                     | \$4,890,145.52 | \$4,680,217.85 | \$4,481,971.19 | \$5,623,515.22 | \$7,058,097.87 | \$6,755,836.54 | \$5,996,855.15 | \$5,669,680.08 | \$5,643,993.14 | \$6,816,232.32 | \$6,701,030.19 | \$6,005,125.90 |

| ACTUALS    | YTD actuals    | YTD Budgeted   | Over / Under    | % of Budget |
|------------|----------------|----------------|-----------------|-------------|
| Revenue    | \$6,605,295.60 | \$7,672,458.03 | -\$1,067,162.43 | 86%         |
| Expenses   | \$5,559,049.61 | \$7,270,262.23 | -\$1,711,212.62 | 76%         |
| Net Income | \$1,046,245.99 | \$402,195.80   | \$644,050.19    | 260%        |

\*\*July: County did not process transfers from Budget Stabilization Acct to Emergency(50k) and Capital(80k)

\*\*August: County transferrred the Capital (80k), but did the other transfer backwards. Took (50k) from Emergency and put in Budget Stabilization.

Budget Stabilization s/b \$1,243,304.84

Emergency s/b \$214,123.99

\*\*September: County still has not transferred the money correct from the Budget Stab. acct to Emergency Acct.

County also created an acct descrepancy of \$270 in OWA acct which is to be fixed in October.

\*\*October: Transfer has been corrected by County. Totals in accounts are as they should be.

\*\*December FDAT was not credited to our acct by County

#### 1:05 PM 07/19/24 Cash Basis

# Summit Fire District Profit & Loss Budget vs. Actual

|                                 | Jun 24     | Budget     | \$ Over Budget | % of Budget |
|---------------------------------|------------|------------|----------------|-------------|
| Ordinary Income/Expense         |            |            |                |             |
| Income                          |            |            |                |             |
| 1100 TAX REVENUE                |            |            |                |             |
| 1101 Property Tax               | 77,053.72  | 57,995.37  | 19,058.35      | 132.86%     |
| 1102 FDAT                       | 5,687.94   | 5,332.73   | 355.21         | 106.66%     |
| 1103 Delinquent Property Tax    | 364.65     |            |                |             |
| Total 1100 TAX REVENUE          | 83,106.31  | 63,328.10  | 19,778.21      | 131.23%     |
| 1200 GRANTS                     |            |            |                |             |
| 1210 Other Grants               | 0.00       | 45,833.33  | -45,833.33     | 0.0%        |
| Total 1200 GRANTS               | 0.00       | 45,833.33  | -45,833.33     | 0.0%        |
| 1300 MISC INCOME                |            |            |                |             |
| 1301 OWA Income                 | 4,145.08   | 83,333.34  | -79,188.26     | 4.97%       |
| 1302 Interest                   | 32,656.00  | 414.04     | 32,241.96      | 7,887.16%   |
| 1304 Contracts with Towers      | 1,140.60   | 1,963.00   | -822.40        | 58.11%      |
| 1305 Out of District Calls      | 0.00       | 665.54     | -665.54        | 0.0%        |
| 1310 Misc. Income               | -5,000.00  | 5,689.76   | -10,689.76     | -87.88%     |
| 1311 Maint Facility Income      | -14,715.51 | 6,500.00   | -21,215.51     | -226.39%    |
| 1315 SSFND-Smart & Safe AZ Fund | 37,597.43  |            |                |             |
| Total 1300 MISC INCOME          | 55,823.60  | 98,565.68  | -42,742.08     | 56.64%      |
| Total Income                    | 138,929.91 | 207,727.11 | -68,797.20     | 66.88%      |
| Gross Profit                    | 138,929.91 | 207,727.11 | -68,797.20     | 66.88%      |
| Expense                         |            |            |                |             |
| 2000 PERSONNEL SALARIES         |            |            |                |             |
| 2009 Acting Pay                 |            |            |                |             |
| 2009 .1 Acting Pay BC           | 504.00     | 0.00       | 504.00         | 100.0%      |
| 2009. 2 Acting Captain          | 664.00     | 0.00       | 664.00         | 100.0%      |
| 2009.3 Acting Engineer          | 576.00     | 0.00       | 576.00         | 100.0%      |
| Total 2009 Acting Pay           | 1,744.00   | 0.00       | 1,744.00       | 100.0%      |
| 2032 OWA Backfill               | 7,608.96   | 7,000.00   | 608.96         | 108.7%      |
| 2033 OWA OT                     | 6,821.08   | 9,100.00   | -2,278.92      | 74.96%      |
| 2034 OWA Eng Boss               | 0.00       | 300.00     | -300.00        | 0.0%        |
| 2035 OWA Payroll                | 4,651.81   | 14,748.84  | -10,097.03     | 31.54%      |
| 2036 OWA Single Resource OT     | 3,661.20   | 34,295.79  | -30,634.59     | 10.68%      |
| 2037 OWA Holiday Pay            | 0.00       | 0.00       | 0.00           | 0.0%        |
| 2070 Battalion Chief            | 10,864.00  | 14,476.00  | -3,612.00      | 75.05%      |
| 2071 Administrative Officer     | 3,454.95   | 4,891.42   | -1,436.47      | 70.63%      |
| 2072 Admin Assistant II         | 3,869.54   | 3,806.10   | 63.44          | 101.67%     |
| 2073 EVT Mechanic III           | 4,775.13   | 4,486.62   | 288.51         | 106.43%     |
| 2073.2 EVT Mechanic II          | 4,450.93   | 4,307.70   | 143.23         | 103.33%     |
| 2075 Captains                   | 45,701.60  | 55,123.23  | -9,421.63      | 82.91%      |
| 2076 Engineer                   | 38,601.81  | 56,908.38  | -18,306.57     | 67.83%      |
| ·                               |            |            |                | 80.82%      |
| 2075 Captains                   | 45,701.60  | 55,123.23  | -9,421.63      | 82<br>67    |

|                                 | Jun 24     | Budget     | \$ Over Budget | % of Budget |
|---------------------------------|------------|------------|----------------|-------------|
| 2081 FLSA                       | 3,834.40   | 3,367.00   | 467.40         | 113.88%     |
| 2082 Overtime                   |            |            |                |             |
| 2082.1 OT FireOfficer 1         | 1,910.13   |            |                |             |
| 2082.2 OT FireOfficer Recall    | 0.00       | 10,000.00  | -10,000.00     | 0.0%        |
| 2082 Overtime - Other           | 21,727.39  |            |                |             |
| Total 2082 Overtime             | 23,637.52  | 10,000.00  | 13,637.52      | 236.38%     |
| 2083 Vacation Leave             | 20,483.64  | 21,354.82  | -871.18        | 95.92%      |
| 2084 Sick Leave                 | 5,809.97   | 7,249.10   | -1,439.13      | 80.15%      |
| 2088 Holiday Pay                | 2,926.80   |            |                |             |
| 2099.1 Vacation Leave Payout    | 0.00       | 0.00       | 0.00           | 0.0%        |
| 2099.2 Sick Leave Payout        | 0.00       | 0.00       | 0.00           | 0.0%        |
| Total 2000 PERSONNEL SALARIES   | 235,719.30 | 304,398.60 | -68,679.30     | 77.44%      |
| 2080 PSPRS                      | 0.00       | 34,013.00  | -34,013.00     | 0.0%        |
| 200 PENSION                     |            |            |                |             |
| 2201 NationW Hybrid Tier 3 FD   | 2,529.42   | 2,056.30   | 473.12         | 123.01%     |
| 2202 NationW - Tier 2 FD        | 192.69     | 399.42     | -206.73        | 48.24%      |
| 2203 NationW DC Only Tier 3FD   | 0.00       | 618.00     | -618.00        | 0.0%        |
| 2204 PSPRS - DROP               | 0.00       |            |                |             |
| 2206 PSPRS - Tier 1 FD          | 13,187.83  | 18,409.25  | -5,221.42      | 71.64%      |
| 2207 PSPRS - Hybrid Tier 3FD    | -122.27    |            |                |             |
| 2208 PSPRS - Tier 1A & 2 FD     | 951.21     | 4,634.40   | -3,683.19      | 20.53%      |
| 2209.1 PSPRS DC ONLY 3 FD Disab | 0.00       | 45.00      | -45.00         | 0.0%        |
| 2210.2 PSPRS - DB Tier 3        | 8,962.55   | 3,570.00   | 5,392.55       | 251.05%     |
| 2215 ASRS                       | 2,290.38   | 2,261.00   | 29.38          | 101.3%      |
| otal 2200 PENSION               | 27,991.81  | 31,993.37  | -4,001.56      | 87.49%      |
| 2300 PAYROLL EXPENSES           |            |            |                |             |
| 2301 Workmen's Comp.            | 0.00       | 0.00       | 0.00           | 0.0%        |
| 2303 Social Security            | 1,356.82   | 1,881.00   | -524.18        | 72.13%      |
| 2304 Medicare                   | 3,378.06   | 3,373.97   | 4.09           | 100.12%     |
| 2305 Direct Deposit             | 0.00       | 0.00       | 0.00           | 0.0%        |
| Total 2300 PAYROLL EXPENSES     | 4,734.88   | 5,254.97   | -520.09        | 90.1%       |
| 2400 PERSONNEL INSURANCE        |            |            |                |             |
| 2401 Medical Insurance          | 21,060.60  | 27,127.60  | -6,067.00      | 77.64%      |
| 2402 Dental Insurance           | 1,134.90   | 1,750.00   | -615.10        | 64.85%      |
| 2404 Life Insurance             | 315.12     | 445.00     | -129.88        | 70.81%      |
| 2405 Vision Insurance           | 202.80     | 320.00     | -117.20        | 63.38%      |
| Total 2400 PERSONNEL INSURANCE  | 22,713.42  | 29,642.60  | -6,929.18      | 76.62%      |
| 2500 CONTRACTUALS               | , -        | -,         | -,             |             |
| 2501 COP Payment                | 0.00       | 432,728.75 | -432,728.75    | 0.0%        |
| 2502 Legal Expenses by SFMD     | 0.00       | 250.00     | -250.00        | 0.0%        |
| 2503 Broker Fees Medical Ins    |            |            |                |             |
| 2503.1 East Flag Medical-Croft  | 0.00       | 0.00       | 0.00           | 0.0%        |
|                                 | 0.00       | 0.00       | 0.00           | 0.070       |

| -                                     | Jun 24     | Budget     | \$ Over Budget | % of Budget |
|---------------------------------------|------------|------------|----------------|-------------|
| 2503 Broker Fees Medical Ins - Othe   | 800.00     | 780.00     | 20.00          | 102.56%     |
| Total 2503 Broker Fees Medical Ins    | 800.00     | 780.00     | 20.00          | 102.56%     |
| 2503.1 Fit for Duty Expenses          | 0.00       | 0.00       | 0.00           | 0.0%        |
| 2510 FLAGIT Contract Services         | 2,163.15   | 3,000.00   | -836.85        | 72.11%      |
| 2511 Software Contracts               |            |            |                |             |
| 2511.10 Fire Manager Software         | 0.00       | 4,151.00   | -4,151.00      | 0.0%        |
| 2511.2 Quickbooks Software            | 0.00       | 0.00       | 0.00           | 0.0%        |
| 2511.3 NEO GOV                        | 0.00       | 0.00       | 0.00           | 0.0%        |
| 2511.4 Misc. Software                 | 0.00       | 83.33      | -83.33         | 0.0%        |
| 2511.5 Avenza Maps for IPAD           | 0.00       | 0.00       | 0.00           | 0.0%        |
| 2511.6 PS Trax Eng, SCBA, PPE,        | 0.00       | 0.00       | 0.00           | 0.0%        |
| 2511.7 Upkeep                         | 0.00       | 0.00       | 0.00           | 0.0%        |
| 2511.8 EMC2 Software                  | 0.00       | 0.00       | 0.00           | 0.0%        |
| 2511.9 ESO Software                   | 0.00       | 0.00       | 0.00           | 0.0%        |
| 2511 Software Contracts - Other       | 573.00     | 0.00       | 573.00         | 100.0%      |
| Total 2511 Software Contracts         | 573.00     | 4,234.33   | -3,661.33      | 13.53%      |
| 2514 Bld & Vehicle Insurance          | 0.00       | 0.00       | 0.00           | 0.0%        |
| 2515 IGA Services                     |            |            |                |             |
| 2515.1 Fire Chief                     | 71,250.00  | 0.00       | 71,250.00      | 100.0%      |
| 2515.2 Dispatch                       | 0.00       | 0.00       | 0.00           | 0.0%        |
| 2515.3 Training Coordinator           | 0.00       | 0.00       | 0.00           | 0.0%        |
| Total 2515 IGA Services               | 71,250.00  | 0.00       | 71,250.00      | 100.0%      |
| 2519 Memberships & Subscription       |            |            |                |             |
| 2519.1 AFDA                           | 0.00       | 0.00       | 0.00           | 0.0%        |
| 2519.2 NFPA                           | 0.00       | 0.00       | 0.00           | 0.0%        |
| 2519.3 AZ Fire Chiefs Assoc           | 0.00       | 0.00       | 0.00           | 0.0%        |
| 2519.4 PFAC                           | 0.00       | 0.00       | 0.00           | 0.0%        |
| 2519.5 Other (Feasability Study       | 2,013.20   | 35,000.00  | -32,986.80     | 5.75%       |
| 2519.6 Sam's Club Membership          | 0.00       | 0.00       | 0.00           | 0.0%        |
| Total 2519 Memberships & Subscription | 2,013.20   | 35,000.00  | -32,986.80     | 5.75%       |
| 2520 Computers, Printers              | 0.00       | 0.00       | 0.00           | 0.0%        |
| 2530 New Hire NTN, Fingerprints       | 0.00       | 0.00       | 0.00           | 0.0%        |
| Total 2500 CONTRACTUALS               | 76,799.35  | 475,993.08 | -399,193.73    | 16.14%      |
| 3000 FLEET SERVICES                   |            |            |                |             |
| 3005 Training-Certificates            | 0.00       | 0.00       | 0.00           | 0.0%        |
| 3010 Shop Uniforms                    | 403.69     | 130.12     | 273.57         | 310.24%     |
| 3015 Outside Repairs for SFMD         | 0.00       | 0.00       | 0.00           | 0.0%        |
| 3020 Parts for SFMD Vehicles          | 4,006.65   | 12,000.00  | -7,993.35      | 33.39%      |
| 3025 Shop Outside Customer Exp        | -22,943.37 | 625.00     | -23,568.37     | -3,670.94%  |
| 3030 EVT Tool Allowance               | 4,368.75   | 0.00       | 4,368.75       | 100.0%      |
| Total 3000 FLEET SERVICES             | -14,164.28 | 12,755.12  | -26,919.40     | -111.05%    |
| 3100 EQUIPMENT                        |            |            |                |             |

| •  | Jun 24       | Budget   | \$ Over Budget | % of Budget |
|--|--------------|----------|----------------|-------------|
| 3110 Apparatus Equipment                   |              |          |                |             |
| 3110.1 Holmatro Service                    | 506.97       | 0.00     | 506.97         | 100.0%      |
| 3110.2 Ladder Testing                      | 0.00         | 0.00     | 0.00           | 0.0%        |
| 3110.3 Foam                                | 0.00         | 0.00     | 0.00           | 0.0%        |
| 3110.4 Bar Oil, Fuel Power Equi            | 0.00         | 0.00     | 0.00           | 0.0%        |
| 3110.5 Nozzles, Hoses etc                  | 0.00         | 0.00     | 0.00           | 0.0%        |
| 3110 Apparatus Equipment - Other           | 685.27       | 0.00     | 685.27         | 100.0%      |
| Total 3110 Apparatus Equipment             | 1,192.24     | 0.00     | 1,192.24       | 100.0%      |
| 3115 Communication-Radios                  | 8,473.22     | 0.00     | 8,473.22       | 100.0%      |
| 3120 SCBA                                  | 0.00         | 0.00     | 0.00           | 0.0%        |
| Total 3100 EQUIPMENT                       | 9,665.46     | 0.00     | 9,665.46       | 100.0%      |
| 3200 SUPPLIES                              |              |          |                |             |
| 3210 EMS Program                           | 3,887.55     | 2,200.00 | 1,687.55       | 176.71%     |
| 3212 PPE Program                           | 848.12       | 0.00     | 848.12         | 100.0%      |
| 3220 Office Supplies                       | 436.34       | 666.67   | -230.33        | 65.45%      |
| 3225 BLD/Land Maint.                       | 774.33       | 2,000.00 | -1,225.67      | 38.72%      |
| 3227 Procurement                           | 2,571.63     | 750.00   | 1,821.63       | 342.88%     |
| 3235 PIO / Pub ED                          | 142.32       | 0.00     | 142.32         | 100.0%      |
| 3241 Honor Guard                           | 0.00         | 1,400.00 | -1,400.00      | 0.0%        |
| Total 3200 SUPPLIES                        | 8,660.29     | 7,016.67 | 1,643.62       | 123.43%     |
| 3300 UNIFORMS                              |              |          |                |             |
| 3310 Uniforms - SFMD                       | 4,344.79     | 0.00     | 4,344.79       | 100.0%      |
| 3312 Class AB Uniform                      | 0.00         | 0.00     | 0.00           | 0.0%        |
| 3325 PPE                                   | 1,200.00     |          |                |             |
| Total 3300 UNIFORMS                        | 5,544.79     | 0.00     | 5,544.79       | 100.0%      |
| 3400 FITNESS-HEALTH & SAFETY               |              |          |                |             |
| 3401 Fitness                               | 0.00         | 100.00   | -100.00        | 0.0%        |
| 3405 Health & Safety                       |              |          |                |             |
| 3405.1 Annual Physicals                    | 0.00         | 0.00     | 0.00           | 0.0%        |
| 3405.2 Staff Counseling                    | 384.00       | 3,083.33 | -2,699.33      | 12.45%      |
| 3405.3 Stress Test                         | 935.00       | 0.00     | 935.00         | 100.0%      |
| 3405.4 New Hire Physicals & Men            | 0.00         | 0.00     | 0.00           | 0.0%        |
| 3405.6 New Hire Mental Check               | 0.00         | 1,651.67 | -1,651.67      | 0.0%        |
| 3405.7 Family & Child Counsel              | 0.00         | 0.00     | 0.00           | 0.0%        |
| Total 3405 Health & Safety                 | 1,319.00     | 4,735.00 | -3,416.00      | 27.86%      |
| Total 3400 FITNESS-HEALTH & SAFETY         | 1,319.00     | 4,835.00 | -3,516.00      | 27.28%      |
| 3500 Wildland SFMD                         |              |          |                |             |
| 3501 New Equipment-Uniforms                |              |          |                |             |
|  | 3.47         |          |                |             |
| Total 3500 Wildland SFMD                   | 3.47<br>3.47 |          |                |             |
| Total 3500 Wildland SFMD<br>4000 UTILITIES |              |          |                |             |
|  |              | 2,333.34 | -1,108.85      | 52.48%      |

1:05 PM 07/19/24 Cash Basis

# **Summit Fire District** Profit & Loss Budget vs. Actual

|                                     | Jun 24      | Budget      | \$ Over Budget | % of Budget |
|-------------------------------------|-------------|-------------|----------------|-------------|
| 4015 Gas / Propane                  | 131.60      | 2,166.63    | -2,035.03      | 6.07%       |
| 4020 Water                          | 1,003.50    | 1,333.37    | -329.87        | 75.26%      |
| 4025 Phones / Internet / TV         | 2,261.77    | 2,916.63    | -654.86        | 77.55%      |
| 4030 Trash Pickup                   | 368.48      | 420.00      | -51.52         | 87.73%      |
| 4050 Radio Site Rental Elden        | 350.00      | 286.48      | 63.52          | 122.17%     |
| Total 4000 UTILITIES                | 6,524.21    | 11,789.79   | -5,265.58      | 55.34%      |
| 4100 Training and Travel            |             |             |                |             |
| 4105 Training Registration          | 0.00        | 0.00        | 0.00           | 0.0%        |
| 4110 Lodging                        | -247.04     | 0.00        | -247.04        | 100.0%      |
| 4115 Food                           | 99.58       | 0.00        | 99.58          | 100.0%      |
| 4120 Supplies/Vent                  | 0.00        | 0.00        | 0.00           | 0.0%        |
| 4125 Travel Fuel Rentals Air        | 0.00        | 0.00        | 0.00           | 0.0%        |
| 4130 Tuition Reimbursement          | 764.00      | 0.00        | 764.00         | 100.0%      |
| Total 4100 Training and Travel      | 616.54      | 0.00        | 616.54         | 100.0%      |
| 4200 OWA Expenses                   |             |             |                |             |
| 4230 OWA Exp.                       | 5,398.31    | 19,166.66   | -13,768.35     | 28.17%      |
| Total 4200 OWA Expenses             | 5,398.31    | 19,166.66   | -13,768.35     | 28.17%      |
| 4500 Grant Expenses                 |             |             |                |             |
| 4510 Other Grants                   | 0.00        | 0.00        | 0.00           | 0.0%        |
| Total 4500 Grant Expenses           | 0.00        | 0.00        | 0.00           | 0.0%        |
| 5000 CAPITAL                        |             |             |                |             |
| 5010 Vehicle/Equip Payments         | 2,000.00    |             |                |             |
| Total 5000 CAPITAL                  | 2,000.00    |             |                |             |
| Payroll Expenses                    | 6,094.84    |             |                |             |
| <b>Reconciliation Discrepancies</b> | -14,460.55  |             |                |             |
| Total Expense                       | 385,160.84  | 936,858.86  | -551,698.02    | 41.11%      |
| Net Ordinary Income                 | -246,230.93 | -729,131.75 | 482,900.82     | 33.77%      |
| Net Income                          | -246,230.93 | -729,131.75 | 482,900.82     | 33.77%      |

12:58 PM 07/19/24 Cash Basis

### Summit Fire District Profit & Loss Budget vs. Actual July 2023 through June 2024

Jul '23 - Jun 24 Budget \$ Over Budget % of Budget **Ordinary Income/Expense** Income **1100 TAX REVENUE** 1101 Property Tax 5,533,525.97 5,602,858.00 -69,332.03 98.76% 1102 FDAT 360,966.05 363,600.00 -2,633.95 99.28% **1103 Delinquent Property Tax** 44,314.52 0.00 44,314.52 100.0% Total 1100 TAX REVENUE -27,651.46 99.54% 5,938,806.54 5,966,458.00 **1200 GRANTS** 1210 Other Grants 240,381.00 550,000.00 -309,619.00 43.71% 1211 SAFER II 0.00 0.00 0.0% 0.00 Total 1200 GRANTS 240,381.00 550,000.00 -309,619.00 43.71% **1300 MISC INCOME** 1301 OWA Income 153,463.79 1,000,000.00 -846,536.21 15.35% 1302 Interest 103,588.49 414.04 103,174.45 25,018.96% 1303 Donations 5,000.00 5,000.00 0.00 100.0% **1304 Contracts with Towers** 37,832.76 13,355.94 24,476.82 154.57% 1305 Out of District Calls 1,794.00 7,557.97 -5,763.97 23.74% **1308 Service Subscriptions** 1,121.49 1310 Misc. Income 5,471.34 56,897.60 -51,426.26 9.62% 66,653.60 1311 Maint Facility Income 39,369.97 -27,283.63 59.07% 1312 Community Room Rental 2,889.69 0.00 2,889.69 100.0% **1314 Insurance Proceed Income** 0.00 0.00 0.00 0.0% 1315 SSFND-Smart & Safe AZ Fund 71,976.53 0.00 71,976.53 100.0% 1300 MISC INCOME - Other 3,600.00 Total 1300 MISC INCOME 426,108.06 1,156,000.03 -729,891.97 36.86% **Total Income** 6,605,295.60 7,672,458.03 -1,067,162.43 86.09% **Gross Profit** 6,605,295.60 7,672,458.03 -1,067,162.43 86.09% Expense 2000 PERSONNEL SALARIES 2009 Acting Pay 2009 .1 Acting Pay BC 664.93 1,782.00 -1,117.0737.31% 2009. 2 Acting Captain 3,159.29 6,077.00 -2,917.71 51.99% 2009.3 Acting Engineer 3,417.75 4,686.00 -1,268.2572.94% **Total 2009 Acting Pay** 7,241.97 12,545.00 -5,303.03 57.73% 2032 OWA Backfill 7,608.96 41,681.45 -34,072.49 18.26% 2033 OWA OT 12,519.70 54,595.93 -42,076.23 22.93% 2034 OWA Eng Boss 1,000.00 -1,000.00 0.00 0.0% 2035 OWA Payroll 187,295.77 -176,327.30 10,968.47 5.86% 2036 OWA Single Resource OT -418,956.38 96.043.66 515.000.04 18.65% 2037 OWA Holiday Pay 426.77 -426.77 0.0% 0.00 2070 Battalion Chief 206,327.70 173,712.00 32,615.70 118.78% 2071 Administrative Officer 56,477.06 58,697.04 96.22% -2,219.98

# Summit Fire District Profit & Loss Budget vs. Actual July 2023 through June 2024

|                                 | Jul '23 - Jun 24 | Budget       | \$ Over Budget | % of Budget |
|---------------------------------|------------------|--------------|----------------|-------------|
| 2072 Admin Assistant II         | 41,475.38        | 45,673.20    | -4,197.82      | 90.81%      |
| 2073 EVT Mechanic III           | 59,375.29        | 55,207.11    | 4,168.18       | 107.55%     |
| 2073.1 EVT Mechanic 1           | 0.00             | 0.00         | 0.00           | 0.0%        |
| 2073.2 EVT Mechanic II          | 51,776.38        | 53,392.30    | -1,615.92      | 96.97%      |
| 2075 Captains                   | 599,327.96       | 661,478.76   | -62,150.80     | 90.6%       |
| 2076 Engineer                   | 499,116.83       | 678,282.37   | -179,165.54    | 73.59%      |
| 2077 Firefighters               | 535,658.84       | 580,682.40   | -45,023.56     | 92.25%      |
| 2080 Mileage                    | 14.81            |              |                |             |
| 2081 FLSA                       | 50,564.50        | 40,404.00    | 10,160.50      | 125.15%     |
| 2082 Overtime                   |                  |              |                |             |
| 2082.1 OT FireOfficer 1         | 9,153.81         |              |                |             |
| 2082.2 OT FireOfficer Recall    | 0.00             | 155,849.62   | -155,849.62    | 0.0%        |
| 2082 Overtime - Other           | 357,484.98       | 0.00         | 357,484.98     | 100.0%      |
| Total 2082 Overtime             | 366,638.79       | 155,849.62   | 210,789.17     | 235.25%     |
| 2083 Vacation Leave             | 150,630.73       | 152,154.45   | -1,523.72      | 99.0%       |
| 2084 Sick Leave                 | 97,601.13        | 94,508.21    | 3,092.92       | 103.27%     |
| 2088 Holiday Pay                | 28,940.34        | 0.00         | 28,940.34      | 100.0%      |
| 2089 One Time Bonus             | 0.00             | 0.00         | 0.00           | 0.0%        |
| 2099.1 Vacation Leave Payout    | -1,255.44        | 5,108.00     | -6,363.44      | -24.58%     |
| 2099.2 Sick Leave Payout        | 9,825.59         | 1,954.23     | 7,871.36       | 502.79%     |
| Total 2000 PERSONNEL SALARIES   | 2,886,878.65     | 3,569,648.65 | -682,770.00    | 80.87%      |
| 2080 PSPRS                      | 0.00             | 430,769.50   | -430,769.50    | 0.0%        |
| 2200 PENSION                    |                  |              |                |             |
| 2201 NationW Hybrid Tier 3 FD   | 26,290.74        | 24,675.60    | 1,615.14       | 106.55%     |
| 2202 NationW - Tier 2 FD        | 2,376.21         | 4,793.04     | -2,416.83      | 49.58%      |
| 2203 NationW DC Only Tier 3FD   | -8,064.00        | 6,791.76     | -14,855.76     | -118.73%    |
| 2204 PSPRS - DROP               | 0.00             | 0.00         | 0.00           | 0.0%        |
| 2206 PSPRS - Tier 1 FD          | 156,230.65       | 239,320.25   | -83,089.60     | 65.28%      |
| 2207 PSPRS - Hybrid Tier 3FD    | -1,635.56        |              |                |             |
| 2208 PSPRS - Tier 1A & 2 FD     | 11,909.49        | 55,725.82    | -43,816.33     | 21.37%      |
| 2209 PSPRS DC Only Tier 3FD     | -2,663.06        | 0.00         | -2,663.06      | 100.0%      |
| 2209.1 PSPRS DC ONLY 3 FD Disab | -86.91           | 565.00       | -651.91        | -15.38%     |
| 2210.2 PSPRS - DB Tier 3        | 97,250.56        | 46,334.06    | 50,916.50      | 209.89%     |
| 2215 ASRS                       | 28,467.94        | 27,132.00    | 1,335.94       | 104.92%     |
| 2200 PENSION - Other            | 1,600.00         |              |                |             |
| Total 2200 PENSION              | 311,676.06       | 405,337.53   | -93,661.47     | 76.89%      |
| 2300 PAYROLL EXPENSES           |                  |              |                |             |
| 2301 Workmen's Comp.            | 124,340.00       | 124,340.00   | 0.00           | 100.0%      |
| 2303 Social Security            | 20,277.99        | 22,572.00    | -2,294.01      | 89.84%      |
| 2304 Medicare                   | 40,899.09        | 40,487.64    | 411.45         | 101.02%     |
| 2305 Direct Deposit             | 0.00             | 0.00         | 0.00           | 0.0%        |
| Total 2300 PAYROLL EXPENSES     | 185,517.08       | 187,399.64   | -1,882.56      | 99.0%       |

|                                      | Jul '23 - Jun 24 | Budget     | \$ Over Budget | % of Budget |
|--------------------------------------|------------------|------------|----------------|-------------|
| 2400 PERSONNEL INSURANCE             |                  |            |                |             |
| 2401 Medical Insurance               | 265,431.53       | 325,531.20 | -60,099.67     | 81.54%      |
| 2402 Dental Insurance                | 14,552.95        | 21,000.00  | -6,447.05      | 69.3%       |
| 2404 Life Insurance                  | 4,092.79         | 4,950.36   | -857.57        | 82.68%      |
| 2405 Vision Insurance                | 2,637.59         | 3,488.40   | -850.81        | 75.61%      |
| Total 2400 PERSONNEL INSURANCE       | 286,714.86       | 354,969.96 | -68,255.10     | 80.77%      |
| 2500 CONTRACTUALS                    |                  |            |                |             |
| 2501 COP Payment                     | 432,728.28       | 540,457.75 | -107,729.47    | 80.07%      |
| 2502 Legal Expenses by SFMD          | 0.00             | 45,000.00  | -45,000.00     | 0.0%        |
| 2503 Broker Fees Medical Ins         |                  |            |                |             |
| 2503.1 East Flag Medical-Croft       | 2,700.00         | 3,600.00   | -900.00        | 75.0%       |
| 2503.2 Cancer Screening              | 2,437.82         |            |                |             |
| 2503 Broker Fees Medical Ins - Other | 10,300.00        | 9,360.00   | 940.00         | 110.04%     |
| Total 2503 Broker Fees Medical Ins   | 15,437.82        | 12,960.00  | 2,477.82       | 119.12%     |
| 2503.1 Fit for Duty Expenses         | 0.00             | 3,600.00   | -3,600.00      | 0.0%        |
| 2504 Audit                           | 17,730.00        | 17,500.00  | 230.00         | 101.31%     |
| 2509 Admin Service Contracts         | 850.00           | 0.00       | 850.00         | 100.0%      |
| 2510 FLAGIT Contract Services        | 25,372.60        | 36,000.00  | -10,627.40     | 70.48%      |
| 2511 Software Contracts              |                  |            |                |             |
| 2511.10 Fire Manager Software        | 0.00             | 4,151.00   | -4,151.00      | 0.0%        |
| 2511.11 Flagit Additional Svc        | 10,118.50        | 10,119.00  | -0.50          | 100.0%      |
| 2511.2 Quickbooks Software           | 2,994.27         | 2,852.00   | 142.27         | 104.99%     |
| 2511.3 NEO GOV                       | 0.00             | 0.00       | 0.00           | 0.0%        |
| 2511.4 Misc. Software                | 2,591.65         | 1,000.00   | 1,591.65       | 259.17%     |
| 2511.5 Avenza Maps for IPAD          | 999.90           | 949.00     | 50.90          | 105.36%     |
| 2511.6 PS Trax Eng, SCBA, PPE,       | 1,823.47         | 3,400.00   | -1,576.53      | 53.63%      |
| 2511.7 Upkeep                        | 0.00             | 0.00       | 0.00           | 0.0%        |
| 2511.8 EMC2 Software                 | 0.00             | 18,180.00  | -18,180.00     | 0.0%        |
| 2511.9 ESO Software                  | 7,864.55         | 6,745.00   | 1,119.55       | 116.6%      |
| 2511 Software Contracts - Other      | 8,994.28         | 0.00       | 8,994.28       | 100.0%      |
| Total 2511 Software Contracts        | 35,386.62        | 47,396.00  | -12,009.38     | 74.66%      |
| 2514 Bld & Vehicle Insurance         | 76,740.00        | 75,140.00  | 1,600.00       | 102.13%     |
| 2515 IGA Services                    |                  |            |                |             |
| 2515.1 Fire Chief                    | 142,500.00       | 142,500.00 | 0.00           | 100.0%      |
| 2515.2 Dispatch                      | 27,436.58        | 68,000.00  | -40,563.42     | 40.35%      |
| 2515.3 Training Coordinator          | 22,161.55        | 22,162.00  | -0.45          | 100.0%      |
| Total 2515 IGA Services              | 192,098.13       | 232,662.00 | -40,563.87     | 82.57%      |
| 2517 EMS Fees & Maint Agreement      | 700.00           |            |                |             |
| 2519 Memberships & Subscription      |                  |            |                |             |
| 2519.1 AFDA                          | 1,319.50         | 1,050.00   | 269.50         | 125.67%     |
| 2519.2 NFPA                          | 0.00             | 210.00     | -210.00        | 0.0%        |
| 2519.3 AZ Fire Chiefs Assoc          | 414.24           | 500.00     | -85.76         | 82.85%      |
|                                      |                  |            |                |             |

|                                       | Jul '23 - Jun 24 | Budget       | \$ Over Budget | % of Budget |
|---------------------------------------|------------------|--------------|----------------|-------------|
| 2519.4 PFAC                           | 0.00             | 200.00       | -200.00        | 0.0%        |
| 2519.5 Other (Feasability Study       | 6,240.92         | 35,200.00    | -28,959.08     | 17.73%      |
| 2519.6 Sam's Club Membership          | 0.00             | 45.00        | -45.00         | 0.0%        |
| 2519 Memberships & Subscription - Oth | <b>(</b> 128.25  |              |                |             |
| Total 2519 Memberships & Subscription | 8,102.91         | 37,205.00    | -29,102.09     | 21.78%      |
| 2520 Computers, Printers              | 410.34           | 7,500.00     | -7,089.66      | 5.47%       |
| 2530 New Hire NTN, Fingerprints       | 0.00             | 1,000.00     | -1,000.00      | 0.0%        |
| Total 2500 CONTRACTUALS               | 805,556.70       | 1,056,420.75 | -250,864.05    | 76.25%      |
| 3000 FLEET SERVICES                   |                  |              |                |             |
| 3005 Training-Certificates            | 0.00             | 1,500.00     | -1,500.00      | 0.0%        |
| 3010 Shop Uniforms                    | 4,825.04         | 2,500.00     | 2,325.04       | 193.0%      |
| 3015 Outside Repairs for SFMD         | 3,985.10         | 0.00         | 3,985.10       | 100.0%      |
| 3020 Parts for SFMD Vehicles          | 53,647.19        | 80,000.00    | -26,352.81     | 67.06%      |
| 3025 Shop Outside Customer Exp        | -518.54          | 7,500.00     | -8,018.54      | -6.91%      |
| 3030 EVT Tool Allowance               | 4,744.42         | 2,000.00     | 2,744.42       | 237.22%     |
| Total 3000 FLEET SERVICES             | 66,683.21        | 93,500.00    | -26,816.79     | 71.32%      |
| 3100 EQUIPMENT                        |                  |              |                |             |
| 3110 Apparatus Equipment              |                  |              |                |             |
| 3110.1 Holmatro Service               | 506.97           | 2,085.00     | -1,578.03      | 24.32%      |
| 3110.2 Ladder Testing                 | 599.98           | 1,200.00     | -600.02        | 50.0%       |
| 3110.3 Foam                           | 0.00             | 11,761.44    | -11,761.44     | 0.0%        |
| 3110.4 Bar Oil, Fuel Power Equi       | 336.20           | 800.00       | -463.80        | 42.03%      |
| 3110.5 Nozzles, Hoses etc             | 0.00             | 0.00         | 0.00           | 0.0%        |
| 3110 Apparatus Equipment - Other      | 6,366.90         | 1,700.00     | 4,666.90       | 374.52%     |
| Total 3110 Apparatus Equipment        | 7,810.05         | 17,546.44    | -9,736.39      | 44.51%      |
| 3115 Communication-Radios             | 23,774.93        | 4,000.00     | 19,774.93      | 594.37%     |
| 3120 SCBA                             | 11,941.90        | 14,800.00    | -2,858.10      | 80.69%      |
| 3130 Computers, Printers ETC.         | 3,133.75         |              |                |             |
| Total 3100 EQUIPMENT                  | 46,660.63        | 36,346.44    | 10,314.19      | 128.38%     |
| 3200 SUPPLIES                         |                  |              |                |             |
| 3210 EMS Program                      | 25,147.75        | 41,803.00    | -16,655.25     | 60.16%      |
| 3212 PPE Program                      | 49,977.13        | 65,389.00    | -15,411.87     | 76.43%      |
| 3215 Training Supplies                | 5,569.54         |              |                |             |
| 3220 Office Supplies                  | 5,721.01         | 8,000.00     | -2,278.99      | 71.51%      |
| 3225 BLD/Land Maint.                  | 26,008.39        | 24,000.00    | 2,008.39       | 108.37%     |
| 3227 Procurement                      | 12,126.57        | 11,500.00    | 626.57         | 105.45%     |
| 3235 PIO / Pub ED                     | 581.96           | 7,250.00     | -6,668.04      | 8.03%       |
| 3241 Honor Guard                      | 816.51           | 4,100.00     | -3,283.49      | 19.92%      |
| Total 3200 SUPPLIES                   | 125,948.86       | 162,042.00   | -36,093.14     | 77.73%      |
| 3300 UNIFORMS                         |                  |              |                |             |
| 3310 Uniforms - SFMD                  | 26,691.22        | 32,200.00    | -5,508.78      | 82.89%      |
| 3312 Class AB Uniform                 | 0.00             | 0.00         | 0.00           | 0.0%        |

|                                    | Jul '23 - Jun 24 | Budget     | \$ Over Budget | % of Budget |
|------------------------------------|------------------|------------|----------------|-------------|
| 3325 PPE                           | 1,200.00         |            |                |             |
| 3350 New Hire Expenses             | 1,200.00         |            |                |             |
| Total 3300 UNIFORMS                | 29,091.22        | 32,200.00  | -3,108.78      | 90.35%      |
| 3400 FITNESS-HEALTH & SAFETY       | ,                | ,          |                |             |
| 3401 Fitness                       | 14,354.21        | 16,000.00  | -1,645.79      | 89.71%      |
| 3405 Health & Safety               |                  |            |                |             |
| 3405.1 Annual Physicals            | 1,170.56         | 5,180.00   | -4,009.44      | 22.6%       |
| 3405.2 Staff Counseling            | 50,533.50        | 37,000.00  | 13,533.50      | 136.58%     |
| 3405.3 Stress Test                 | 1,530.00         | 1,850.00   | -320.00        | 82.7%       |
| 3405.4 New Hire Physicals & Men    | 4,482.00         | 6,000.00   | -1,518.00      | 74.7%       |
| 3405.6 New Hire Mental Check       | 0.00             | 19,820.00  | -19,820.00     | 0.0%        |
| 3405.7 Family & Child Counsel      | 0.00             | 1,800.00   | -1,800.00      | 0.0%        |
| 3405 Health & Safety - Other       | 175.00           |            |                |             |
| Total 3405 Health & Safety         | 57,891.06        | 71,650.00  | -13,758.94     | 80.8%       |
| 345.8 Counseling Training          | 0.00             | 0.00       | 0.00           | 0.0%        |
| Total 3400 FITNESS-HEALTH & SAFETY | 72,245.27        | 87,650.00  | -15,404.73     | 82.43%      |
| 3500 Wildland SFMD                 |                  |            |                |             |
| 3501 New Equipment-Uniforms        | 2,132.07         |            |                |             |
| 3502 Maintenance Replacement       | 77.93            |            |                |             |
| 3500 Wildland SFMD - Other         | 6,225.66         |            |                |             |
| Total 3500 Wildland SFMD           | 8,435.66         |            |                |             |
| 4000 UTILITIES                     |                  |            |                |             |
| 4005 Fuel for Apparatus            | 38,388.30        | 28,000.00  | 10,388.30      | 137.1%      |
| 4010 Electric                      | 23,839.69        | 28,000.00  | -4,160.31      | 85.14%      |
| 4015 Gas / Propane                 | 15,770.59        | 26,000.00  | -10,229.41     | 60.66%      |
| 4020 Water                         | 14,991.23        | 16,000.00  | -1,008.77      | 93.7%       |
| 4025 Phones / Internet / TV        | 34,741.04        | 35,000.00  | -258.96        | 99.26%      |
| 4030 Trash Pickup                  | 6,608.18         | 5,040.00   | 1,568.18       | 131.12%     |
| 4050 Radio Site Rental Elden       | 3,725.00         | 3,437.76   | 287.24         | 108.36%     |
| Total 4000 UTILITIES               | 138,064.03       | 141,477.76 | -3,413.73      | 97.59%      |
| 4100 Training and Travel           |                  |            |                |             |
| 4105 Training Registration         | 2,973.00         | 12,400.00  | -9,427.00      | 23.98%      |
| 4110 Lodging                       | 4,570.68         | 2,800.00   | 1,770.68       | 163.24%     |
| 4115 Food                          | 1,570.97         | 1,300.00   | 270.97         | 120.84%     |
| 4120 Supplies/Vent                 | 0.00             | 1,000.00   | -1,000.00      | 0.0%        |
| 4125 Travel Fuel Rentals Air       | 382.75           | 1,000.00   | -617.25        | 38.28%      |
| 4130 Tuition Reimbursement         | 9,131.00         | 10,000.00  | -869.00        | 91.31%      |
| Total 4100 Training and Travel     | 18,628.40        | 28,500.00  | -9,871.60      | 65.36%      |
| 4200 OWA Expenses                  |                  |            |                |             |
| 4230 OWA Exp.                      | 39,781.12        | 109,000.00 | -69,218.88     | 36.5%       |
| Total 4200 OWA Expenses            | 39,781.12        | 109,000.00 | -69,218.88     | 36.5%       |
| 4300 INTERST / FEES                |                  |            |                |             |

|                              | Jul '23 - Jun 24 | Budget       | \$ Over Budget | % of Budget |
|------------------------------|------------------|--------------|----------------|-------------|
| 4315 Interest / Fees         | 250.00           | 0.00         | 250.00         | 100.0%      |
| Total 4300 INTERST / FEES    | 250.00           | 0.00         | 250.00         | 100.0%      |
| 4500 Grant Expenses          |                  |              |                |             |
| 4510 Other Grants            | 0.00             | 575,000.00   | -575,000.00    | 0.0%        |
| 4515 Homeland Security Grant | 0.00             | 0.00         | 0.00           | 0.0%        |
| Total 4500 Grant Expenses    | 0.00             | 575,000.00   | -575,000.00    | 0.0%        |
| 5000 CAPITAL                 |                  |              |                |             |
| 5010 Vehicle/Equip Payments  | 518,425.26       | 0.00         | 518,425.26     | 100.0%      |
| 5025 Refurbishing Apparatus  | 0.00             | 0.00         | 0.00           | 0.0%        |
| Total 5000 CAPITAL           | 518,425.26       | 0.00         | 518,425.26     | 100.0%      |
| Payroll Expenses             | 32,450.20        | 0.00         | 32,450.20      | 100.0%      |
| Reconciliation Discrepancies | -13,957.60       | 0.00         | -13,957.60     | 100.0%      |
| Total Expense                | 5,559,049.61     | 7,270,262.23 | -1,711,212.62  | 76.46%      |
| Net Ordinary Income          | 1,046,245.99     | 402,195.80   | 644,050.19     | 260.13%     |
| Net Income                   | 1,046,245.99     | 402,195.80   | 644,050.19     | 260.13%     |

|   | Jun 30, 2   | 4            |
|---|-------------|--------------|
| Beginning Balance<br>Cleared Transactions |             | 3,477,197.28 |
| Checks and Payments - 78 items            | -473,692.81 |              |
| Deposits and Credits - 86 items           | 172,412.46  |              |
| Total Cleared Transactions                | -301,280    | .35          |
| Cleared Balance                           |             | 3,175,916.93 |
| Uncleared Transactions                    |             |              |
| Checks and Payments - 13 items            | -14,785.74  |              |
| Deposits and Credits - 123 items          | 0.00        |              |
| Total Uncleared Transactions              | -14,785     | .74          |
| Register Balance as of 06/30/2024         |             | 3,161,131.19 |
| New Transactions                          |             |              |
| Checks and Payments - 30 items            | -262,074.72 |              |
| Deposits and Credits - 3 items            | 45,351.00   |              |
| Total New Transactions                    | -216,723    | .72          |
| Ending Balance                            |             | 2,944,407.47 |

County Acet reconciled 7/10/24

Deposit Summary

7/9/2024 12:36 PM

#### Summit Fire District

### Summary of Deposits to 101 County Treasurer on 06/15/2024

| Amount    | Memo                   | Rcd From | PmtMethod | Chk No. |
|-----------|------------------------|----------|-----------|---------|
| 77,053.72 | June 2024 Property Tax |          | E-Check   |         |
| 364.65    | June 2024 Del Tax      |          | E-Check   |         |
| 5,687.94  | June 2024 FDAT         |          | E-Check   |         |

Less Cash Back:

**Deposit Total:** 

83,106.31

8:17 AM

07/10/24 Accrual Basis

## Summit Fire District General Journal Transaction June 15, 2024

| Num   | Name | Memo        | Account           | Class | Debit     | Credit    |
|-------|------|-------------|-------------------|-------|-----------|-----------|
| FY24  |      | Cty credite | 101 County Trea   |       | 14,460.55 |           |
|       |      | Cty credite | Reconciliation Di | _     |           | 14,460.55 |
|       |      |             |                   |       | 14,460.55 | 14,460.55 |
| TOTAL |      |             |                   |       | 14,460.55 | 14,460.55 |

07/10/24

| Туре                               | Date                     | Num          | Name                                | Cir    | Amount                  | Balance                    |
|------------------------------------|--------------------------|--------------|-------------------------------------|--------|-------------------------|----------------------------|
| Beginning Balan                    |                          |              |                                     |        |                         | 3,477,197.28               |
| Cleared Tra                        |                          | 70 :4        |                                     |        |                         |                            |
|                                    | nd Payments -            |              | Municipal Encora                    | v      | 4 070 67                | 4 070 07                   |
| Bill Pmt -Check                    | 05/09/2024               | 8240<br>8240 | Municipal Emerg<br>National Bank of | X      | -4,070.67<br>-16,039.84 | -4,070.67                  |
| Check<br>Liability Check           | 05/10/2024<br>05/23/2024 | 8240         | Nationwide Trust                    | X<br>X | -2,478.38               | -20,110.51<br>-22,588.89   |
| Liability Check                    | 05/23/2024               | 8240         | United Summit F                     | x      | -1,475.50               |                            |
| Liability Check                    | 05/30/2024               | 8240         | Principal Life Ins                  | â      | -3,051.60               | -24,064.39<br>-27,115.99   |
| Bill Pmt -Check                    | 05/30/2024               | 8240         | APS                                 | x      | -1,856.87               | -28,972.86                 |
| Bill Pmt -Check                    | 05/30/2024               | 8240         | RWC International                   | x      | -1,500.73               | -30,473.59                 |
| Bill Pmt -Check                    | 05/30/2024               | 8240         | Arizona Fire Dist                   | x      | -1,319.50               | -31,793.09                 |
| Bill Pmt -Check                    | 05/30/2024               | 8240         | Light House of A                    | x      | -1,168.49               | -32,961.58                 |
| Liability Check                    | 05/30/2024               | 8240         | AFLAC                               | x      | -991.88                 | -33,953.46                 |
| Bill Pmt -Check                    | 05/30/2024               | 8240         | Optimum Busine                      | x      | -675.88                 | -34,629.34                 |
| Bill Pmt -Check                    | 05/30/2024               | 8240         | AT&T Mobility                       | x      | -412.29                 | -35,041.63                 |
| Bill Pmt -Check                    | 05/30/2024               | 8240         | Thermo Fluids, I                    | x      | -385.00                 | -35,426.63                 |
| Bill Pmt -Check                    | 05/30/2024               | 8240         | Right Water Hau                     | x      | -233.00                 | -35,659.63                 |
| Bill Pmt -Check                    | 05/30/2024               | 8240         | Orion Energy Inc.                   | x      | -221.42                 | -35,881.05                 |
| Bill Pmt -Check                    | 05/30/2024               | 8240         | UniSource Ener                      | x      | -174.68                 | -36,055.73                 |
| Bill Pmt -Check                    | 05/30/2024               | 8240         | Prudential Overa                    | x      | -148.38                 | -36,204.11                 |
| Bill Pmt -Check                    | 05/30/2024               | 8240         | Rush Truck                          | x      | -99.12                  | -36,303.23                 |
| Bill Pmt -Check                    | 05/30/2024               | 8240         | Vestis                              | x      | -45.28                  | -36,348.51                 |
| Bill Pmt -Check                    | 05/30/2024               | 8240         | Linde Gas & Equ                     | x      | -41.11                  | -36,389.62                 |
| Bill Pmt -Check                    | 05/30/2024               | 8240         | DSB Distributing                    | x      | -37.96                  | -36,427.58                 |
| Liability Check                    | 05/30/2024               | 8240         | 5 Star Life Insur                   | x      | -34.67                  | -36,462.25                 |
| Liability Check                    | 06/05/2024               |              | QuickBooks Pay                      | X      | -79,010.37              | -115,472.62                |
| Liability Check                    | 06/06/2024               | 8240         | KAIROS Health                       | x      | -22,958.00              | -138,430.62                |
| Liability Check                    | 06/06/2024               | EFT          | Public Safety Re                    | X      | -18,448.01              | -156,878.63                |
| Liability Check                    | 06/06/2024               | EFT          | United States Tr                    | Х      | -11,187.84              | -168,066.47                |
| Bill Pmt -Check                    | 06/06/2024               | 8240         | Arizona Fire Chi                    | Х      | -5,000.00               | -173,066.47                |
| Liability Check                    | 06/06/2024               | EFT          | Health Equity                       | X      | -3,740.50               | -176,806.97                |
| Liability Check                    | 06/06/2024               | EFT          | Voya Financial                      | Х      | -2,683.73               | -179,490.70                |
| Liability Check                    | 06/06/2024               | 8240         | Nationwide Trust                    | Х      | -2,550.79               | -182,041.49                |
| Liability Check                    | 06/06/2024               | EFT          | Arizona Departm                     | Х      | -2,320.42               | -184,361.91                |
| Liability Check                    | 06/06/2024               | EFT          | Arizona State Re                    | Х      | -2,290.38               | -186,652.29                |
| Liability Check                    | 06/06/2024               | 8240         | United Summit F                     | Х      | -1,433.19               | -188,085.48                |
| Bill Pmt -Check                    | 06/06/2024               | 8240         | Life Assist, Inc                    | Х      | -970.93                 | -189,056.41                |
| Bill Pmt -Check                    | 06/06/2024               | 8240         | Galeton                             | Х      | -805.30                 | -189,861.71                |
| Bill Pmt -Check                    | 06/06/2024               | 8240         | Rush Truck                          | Х      | -420.88                 | -190,282.59                |
| Bill Pmt -Check                    | 06/06/2024               | 8240         | QC Office                           | Х      | -417.98                 | -190,700.57                |
| Bill Pmt -Check                    | 06/06/2024               | 8240         | NAPA                                | Х      | -399.27                 | -191,099.84                |
| Bill Pmt -Check                    | 06/06/2024               | 8240         | Public Safety Cri                   | Х      | -384.00                 | -191,483.84                |
| Liability Check                    | 06/06/2024               | 8240         | Support Paymen                      | Х      | -347.70                 | -191,831.54                |
| Liability Check                    | 06/06/2024               | 8240         | Support Paymen                      | Х      | -292.65                 | -192,124.19                |
| Bill Pmt -Check                    | 06/06/2024               | 8240         | Vestis                              | Х      | -90.56                  | -192,214.75                |
| Bill Pmt -Check                    | 06/06/2024               | 8240         | Artisan Metal W                     | Х      | -35.76                  | -192,250.51                |
| Bill Pmt -Check                    | 06/13/2024               | 8240         | City of Flagstaff                   | Х      | -71,250.00              | -263,500.51                |
| Bill Pmt -Check                    | 06/13/2024               | 8240         | Executech                           | Х      | -3,150.87               | -266,651.38                |
| Liability Check                    | 06/13/2024               | 8240         | AFLAC                               | Х      | -991.88                 | -267,643.26                |
| Bill Pmt -Check                    | 06/13/2024               | 8240         | Peak Heart & Va                     | X      | -935.00                 | -268,578.26                |
| Bill Pmt -Check                    | 06/13/2024               | 8240         | Benefit Commer                      | X      | -800.00                 | -269,378.26                |
| Bill Pmt -Check                    | 06/13/2024               | 8240         | Doney Park Water                    | Х      | -768.50                 | -270,146.76                |
| Bill Pmt -Check                    | 06/13/2024               | 8240         | Verizon Wireless                    | Х      | -592.63                 | -270,739.39                |
| Bill Pmt -Check                    | 06/13/2024               | 8240         | Life Assist, Inc                    | Х      | -564.41                 | -271,303.80                |
| Bill Pmt -Check                    | 06/13/2024               | 8240         | Niles Radio                         | Х      | -540.36                 | -271,844.16                |
| Bill Pmt -Check                    | 06/13/2024               | 8240         | APS                                 | Х      | -450.24                 | -272,294.40                |
| Bill Pmt -Check                    | 06/13/2024               | 8240         | Right Water Hau                     | Х      | -115.00                 | -272,409.40                |
| Bill Pmt -Check                    | 06/13/2024               | 8240         | Directv                             | X      | -112.99                 | -272,522.39                |
| Bill Pmt -Check                    | 06/13/2024               | 8240         | Prudential Overa                    | X      | -74.19                  | -272,596.58                |
| Bill Pmt -Check                    | 06/13/2024               | 8240         | Vestis                              | X      | -45.28                  | -272,641.86                |
| Check                              | 06/14/2024               | EFT          | Arizona Departm                     | Х      | -135.55                 | -272,777.41                |
| Transfer                           | 06/19/2024               | 00.10        | Niles Davi                          | X      | -50,000.00              | -322,777.41                |
| Bill Pmt -Check                    | 06/19/2024               | 8240         | Niles Radio                         | X      | -8,282.86               | -331,060.27                |
| Bill Pmt -Check                    | 06/19/2024               | 8240<br>8240 | Rush Truck                          | X<br>X | -3,589.66               | -334,649.93                |
| Bill Pmt -Check                    | 06/19/2024               |              | Firetrucks Unlimi                   |        | -322.55                 | -334,972.48                |
| Rill Dont Chack                    | 06/10/2021               | 2010         | Right Water Lou                     | x      |                         |                            |
| Bill Pmt -Check<br>Bill Pmt -Check | 06/19/2024<br>06/19/2024 | 8240<br>8240 | Right Water Hau<br>UniSource Ener   | X<br>X | -120.00<br>-69.68       | -335,092.48<br>-335,162.16 |

07/10/24

| Туре                 | Date                     | Num          | Name                                 | Cir    | Amount       | Balance                  |
|----------------------|--------------------------|--------------|--------------------------------------|--------|--------------|--------------------------|
| Bill Pmt -Check      | 06/19/2024               | 8240         | DSB Distributing                     | Х      | -18.98       | -335,226.42              |
| Liability Check      | 06/20/2024               |              | QuickBooks Pay                       | х      | -86,662.87   | -421,889.29              |
| Liability Check      | 06/20/2024               | EFT          | Public Safety Re                     | Х      | -20,620.86   | -442,510.15              |
| Liability Check      | 06/20/2024               | EFT          | United States Tr                     | х      | -13,010.66   | -455,520.81              |
| Liability Check      | 06/20/2024               | EFT          | Health Equity                        | х      | -3,740.50    | -459,261.31              |
| Liability Check      | 06/20/2024               | 8240         | Principal Life Ins                   | х      | -3,202.34    | -462,463.65              |
| Liability Check      | 06/20/2024               | 8240         | Nationwide Trust                     | х      | -2,899.99    | -465,363.64              |
| Liability Check      | 06/20/2024               | EFT          | Voya Financial                       | Х      | -2,689.47    | -468,053.11              |
| Liability Check      | 06/20/2024               | EFT          | Arizona Departm                      | Х      | -2,560.59    | -470,613.70              |
| Liability Check      | 06/20/2024               | EFT          | Arizona State Re                     | Х      | -2,290.38    | -472,904.08              |
| Liability Check      | 06/20/2024               | 8240         | Support Paymen                       | Х      | -347.70      | -473,251.78              |
| Liability Check      | 06/20/2024               | 8240         | Support Paymen                       | X      | -292.65      | -473,544.43              |
| Bill Pmt -Check      | 06/20/2024               | 8240         | Prudential Overa                     | Х      | -148.38      | -473,692.81              |
| Total Che            | cks and Payme            | nts          |                                      |        | -473,692.81  | -473,692.81              |
| Deposits             | and Credits - 8          | 6 items      |                                      |        |              |                          |
| Deposit              | 06/05/2024               |              |                                      | Х      | 3,998.56     | 3,998.56                 |
| General Journal      | 06/15/2024               | FY24         |                                      | Х      | 14,460.55    | 18,459.11                |
| Deposit              | 06/15/2024               |              |                                      | х      | 25,612.72    | 44,071.83                |
| Deposit              | 06/15/2024               |              |                                      | Х      | 83,106.31    | 127,178.14               |
| Bill Pmt -Check      | 06/19/2024               | 8240         | Aladtec, Inc Fire                    | Х      | 0.00         | 127,178.14               |
| Deposit              | 06/19/2024               |              |                                      | Х      | 6,496.29     | 133,674.43               |
| Paycheck             | 06/20/2024               | 7084         | Hunt, Gannon                         | Х      | 0.00         | 133,674.43               |
| Paycheck             | 06/20/2024               | 7084         | Slayton, Preston P                   | Х      | 0.00         | 133,674.43               |
| Paycheck             | 06/20/2024               | 7084         | Harper, Tyler                        | Х      | 0.00         | 133,674.43               |
| Paycheck             | 06/20/2024               | 7084         | Riggs, Elliott A                     | Х      | 0.00         | 133,674.43               |
| Paycheck             | 06/20/2024               | 7084         | Vaughn, Russell                      | X      | 0.00         | 133,674.43               |
| Paycheck             | 06/20/2024               | 7084         | Greenwalt, Davi                      | X<br>X | 0.00         | 133,674.43               |
| Paycheck<br>Paycheck | 06/20/2024<br>06/20/2024 | 7084<br>7084 | Pickett, Michael E.<br>Stalvey, Adam | x      | 0.00<br>0.00 | 133,674.43               |
| Paycheck             | 06/20/2024               | 7084         | Robinson, Case                       | x      | 0.00         | 133,674.43<br>133,674.43 |
| Paycheck             | 06/20/2024               | 7084         | Palm, Torsten H.                     | x      | 0.00         | 133,674.43               |
| Paycheck             | 06/20/2024               | 7084         | Swatzell, Brandon                    | x      | 0.00         | 133,674.43               |
| Paycheck             | 06/20/2024               | 7084         | Zambeck, Christ                      | x      | 0.00         | 133,674.43               |
| Paycheck             | 06/20/2024               | 7084         | Russo, David B.                      | x      | 0.00         | 133,674.43               |
| Paycheck             | 06/20/2024               | 7084         | Gibbs, Reuben L.                     | X      | 0.00         | 133,674.43               |
| Paycheck             | 06/20/2024               | 7084         | Morse, Zachary                       | Х      | 0.00         | 133,674.43               |
| Paycheck             | 06/20/2024               | 7084         | Gibbs, Matthew L                     | Х      | 0.00         | 133,674.43               |
| Paycheck             | 06/20/2024               | 7084         | Unmacht III, Ja                      | Х      | 0.00         | 133,674.43               |
| Paycheck             | 06/20/2024               | 7084         | Gia, Brandon                         | х      | 0.00         | 133,674.43               |
| Paycheck             | 06/20/2024               | 7084         | Allen, Michael W.                    | Х      | 0.00         | 133,674.43               |
| Paycheck             | 06/20/2024               | 7084         | Schieffer, Tamm                      | Х      | 0.00         | 133,674.43               |
| Paycheck             | 06/20/2024               | 7084         | Fisk, Benjamin J.                    | Х      | 0.00         | 133,674.43               |
| Paycheck             | 06/20/2024               | 7084         | Harrison, Maguire                    | Х      | 0.00         | 133,674.43               |
| Paycheck             | 06/20/2024               | 7084         | Kester, Alan                         | Х      | 0.00         | 133,674.43               |
| Paycheck             | 06/20/2024               | 7084         | Fennema, Vivian L                    | Х      | 0.00         | 133,674.43               |
| Paycheck             | 06/20/2024               | 7084         | Luna, Carlos L.                      | Х      | 0.00         | 133,674.43               |
| Paycheck             | 06/20/2024               | 7084         | Drennan, Steven                      | X      | 0.00         | 133,674.43               |
| Paycheck<br>Paycheck | 06/20/2024<br>06/20/2024 | 7084<br>7084 | Black, William A<br>Lopez, Vincent   | X<br>X | 0.00<br>0.00 | 133,674.43<br>133,674.43 |
|                      | 06/20/2024               | 7084         | Davis, Warren K                      | x      | 0.00         | 133,674.43               |
| Paycheck             |                          | 7084         | Modrell, Ian P.                      | x      | 0.00         | 133,674.43               |
| Paycheck             | 06/20/2024<br>06/20/2024 | 7084         | Schmidt, Wesley                      | x      | 0.00         | 133,674.43               |
| Paycheck<br>Paycheck | 06/20/2024               | 7084         | Christian III, Nik                   | x      | 0.00         | 133,674.43               |
| Paycheck             | 06/20/2024               | 7084         | Collins, James                       | x      | 0.00         | 133,674.43               |
| Paycheck             | 06/20/2024               | 7084         | Brooks, Robert W                     | x      | 0.00         | 133,674.43               |
| Paycheck             | 06/20/2024               | 7084         | Walsh, Brian M                       | X      | 0.00         | 133,674.43               |
| Paycheck             | 06/20/2024               | 7084         | Hernandez, Fern                      | Х      | 0.00         | 133,674.43               |
| Paycheck             | 06/20/2024               | 7084         | Bain, Chuck A.                       | х      | 0.00         | 133,674.43               |
| Paycheck             | 06/20/2024               | 7084         | Jamison Jr., Ric                     | Х      | 0.00         | 133,674.43               |
| Paycheck             | 06/20/2024               | 7084         | Hodges, McNeil                       | Х      | 0.00         | 133,674.43               |
| Deposit              | 06/24/2024               |              |                                      | Х      | 1,140.60     | 134,815.03               |
| Deposit              | 06/27/2024               |              |                                      | Х      | 37,597.43    | 172,412.46               |
| Paycheck             | 07/03/2024               | 7085         | Robinson, Case                       | Х      | 0.00         | 172,412.46               |
| Paycheck             | 07/03/2024               | 7084         | Black, William A                     | X      | 0.00         | 172,412.46               |
| Paycheck             | 07/03/2024               | 7085         | Riggs, Elliott A                     | Х      | 0.00         | 172,412.46               |
| Paycheck             | 07/03/2024               | 7084         | Bain, Chuck A.                       | X      | 0.00         | 172,412.46               |
| Paycheck             | 07/03/2024               | 7084         | Greenwalt, Davi                      | Х      | 0.00         | 172,412.46               |

07/10/24

| Туре                     | Date                     | Num          | Name                               | Clr    | Amount             | Balance                  |
|--------------------------|--------------------------|--------------|------------------------------------|--------|--------------------|--------------------------|
| Paycheck                 | 07/03/2024               | 7085         | Walsh, Brian M                     | Х      | 0.00               | 172,412.46               |
| Paycheck                 | 07/03/2024               | 7084         | Brooks, Robert W                   | Х      | 0.00               | 172,412.46               |
| Paycheck                 | 07/03/2024               | 7085         | Jamison Jr., Ric                   | Х      | 0.00               | 172,412.46               |
| Paycheck                 | 07/03/2024               | 7085         | Schieffer, Tamm                    | Х      | 0.00               | 172,412.46               |
| Paycheck                 | 07/03/2024               | 7085         | Vaughn, Russell                    | Х      | 0.00               | 172,412.46               |
| Paycheck                 | 07/03/2024               | 7085         | Unmacht III, Ja                    | Х      | 0.00               | 172,412.46               |
| Paycheck                 | 07/03/2024               | 7084         | Christian III, Nik                 | Х      | 0.00               | 172,412.46               |
| Paycheck                 | 07/03/2024               | 7085         | Kester, Alan                       | Х      | 0.00               | 172,412.46               |
| Paycheck                 | 07/03/2024               | 7085<br>7085 | Modrell, Ian P.                    | Х      | 0.00               | 172,412.46               |
| Paycheck<br>Paycheck     | 07/03/2024<br>07/03/2024 | 7085         | Zambeck, Christ                    | X      | 0.00               | 172,412.46               |
| Paycheck                 | 07/03/2024               | 7084         | Collins, James<br>Gibbs, Reuben L. | X<br>X | 0.00               | 172,412.46               |
| Paycheck                 | 07/03/2024               | 7085         | Hunt, Gannon                       | x      | 0.00<br>0.00       | 172,412.46               |
| Paycheck                 | 07/03/2024               | 7084         | Davis, Warren K                    | x      | 0.00               | 172,412.46<br>172,412.46 |
| Paycheck                 | 07/03/2024               | 7085         | Stalvey, Adam                      | x      | 0.00               | 172,412.46               |
| Paycheck                 | 07/03/2024               | 7085         | Schmidt, Wesley                    | X      | 0.00               | 172,412.46               |
| Paycheck                 | 07/03/2024               | 7085         | Swatzell, Brandon                  | x      | 0.00               | 172,412.46               |
| Paycheck                 | 07/03/2024               | 7084         | Allen, Michael W.                  | Х      | 0.00               | 172,412.46               |
| Paycheck                 | 07/03/2024               | 7084         | Drennan, Steven                    | Х      | 0.00               | 172,412.46               |
| Paycheck                 | 07/03/2024               | 7084         | Gibbs, Matthew L                   | Х      | 0.00               | 172,412.46               |
| Paycheck                 | 07/03/2024               | 7085         | Palm, Torsten H.                   | Х      | 0.00               | 172,412.46               |
| Paycheck                 | 07/03/2024               | 7084         | Hernandez, Fern                    | Х      | 0.00               | 172,412.46               |
| Paycheck                 | 07/03/2024               | 7084         | Fennema, Vivian L                  | X      | 0.00               | 172,412.46               |
| Paycheck                 | 07/03/2024               | 7085         | Morse, Zachary                     | Х      | 0.00               | 172,412.46               |
| Paycheck                 | 07/03/2024               | 7085         | Pickett, Michael E.                | Х      | 0.00               | 172,412.46               |
| Paycheck<br>Paycheck     | 07/03/2024<br>07/03/2024 | 7084<br>7085 | Fisk, Benjamin J.                  | X      | 0.00               | 172,412.46               |
| Paycheck                 | 07/03/2024               | 7085         | Hodges, McNeil<br>Lopez, Vincent   | X<br>X | 0.00<br>0.00       | 172,412.46<br>172,412.46 |
| Paycheck                 | 07/03/2024               | 7085         | Luna, Carlos L.                    | x      | 0.00               | 172,412.46               |
| Paycheck                 | 07/03/2024               | 7084         | Harrison, Maguire                  | x      | 0.00               | 172,412.40               |
| Paycheck                 | 07/03/2024               | 7085         | Slayton, Preston P                 | x      | 0.00               | 172,412.46               |
| Paycheck                 | 07/03/2024               | 7084         | Gia, Brandon                       | X      | 0.00               | 172,412.46               |
| Paycheck                 | 07/03/2024               | 7084         | Harper, Tyler                      | Х      | 0.00               | 172,412.46               |
| Paycheck                 | 07/03/2024               | 7085         | Russo, David B.                    | Х      | 0.00               | 172,412.46               |
| Total Dep                | osits and Credit         | S            |                                    |        | 172,412.46         | 172,412.46               |
| Total Cleare             | d Transactions           |              |                                    |        | -301,280.35        | -301,280.35              |
| Cleared Balance          |                          |              |                                    |        | -301,280.35        | 3,175,916.93             |
| Uncleared 1              | ransactions              |              |                                    |        |                    |                          |
| Checks a                 | nd Payments -            | 13 items     |                                    |        |                    |                          |
| Check                    | 03/06/2023               | EFT          | Coconino Count                     |        | -189.11            | -189.11                  |
| Check                    | 03/07/2024               | 8240         | Elliott Riggs                      |        | -46.00             | -235.11                  |
| Bill Pmt -Check          | 05/30/2024               | 8240         | Northern Arizona                   |        | -220.00            | -455.11                  |
| Bill Pmt -Check          | 06/19/2024               | 8240         | Mountain Ts                        |        | -4,281.85          | -4,736.96                |
| Bill Pmt -Check          | 06/19/2024               | 8240         | axene Continuin                    |        | -3,515.00          | -8,251.96                |
| Bill Pmt -Check          | 06/19/2024               | 8240         | Optimum Busine                     |        | -344.49            | -8,596.45                |
| Liability Check          | 06/20/2024               | 8240         | United Summit F                    |        | -1,433.19          | -10,029.64               |
| Check<br>Bill Pmt -Check | 06/20/2024               | 8240         | Benjamin Fisk                      |        | -764.00            | -10,793.64               |
| Bill Pmt -Check          | 06/27/2024               | 8240<br>8240 | AP Triton<br>APS                   |        | -2,013.20          | -12,806.84               |
| Bill Pmt -Check          | 06/27/2024<br>06/27/2024 | 8240         | Optimum Busine                     |        | -734.13<br>-675.88 | -13,540.97<br>-14,216.85 |
| Bill Pmt -Check          | 06/27/2024               | 8240         | Extrication Conc                   |        | -506.97            | -14,216.85               |
| Bill Pmt -Check          | 06/27/2024               | 8240         | UniSource Ener                     |        | -61.92             | -14,785.74               |
| Total Che                | cks and Paymer           | nts          |                                    |        | -14,785.74         | -14,785.74               |

07/10/24

| Туре                 | Date                     | Num          | Name                                  | Clr | Amount       | Balance      |
|----------------------|--------------------------|--------------|---------------------------------------|-----|--------------|--------------|
|                      | ts and Credits -         |              |                                       |     |              |              |
| Check<br>Paycheck    | 09/21/2023               | 8240         | Zachary Morse-                        |     | 0.00         | 0.00         |
| Paycheck             | 02/15/2024<br>02/15/2024 | 7080<br>7080 | Zambeck, Christ<br>Kester, Alan       |     | 0.00         | 0.00         |
| Paycheck             | 02/15/2024               | 7080         | Gibbs, Reuben L.                      |     | 0.00<br>0.00 | 0.00<br>0.00 |
| Paycheck             | 02/15/2024               | 7080         | Walsh, Brian M                        |     | 0.00         | 0.00         |
| Paycheck             | 02/15/2024               | 7080         | Vaughn, Russell                       |     | 0.00         | 0.00         |
| Paycheck             | 02/15/2024               | 7080         | Hanisee, Robert                       |     | 0.00         | 0.00         |
| Paycheck             | 02/15/2024               | 7080         | Gibbs, Matthew L                      |     | 0.00         | 0.00         |
| Paycheck<br>Paycheck | 02/15/2024<br>02/15/2024 | 7080         | Unmacht III, Ja                       |     | 0.00         | 0.00         |
| Paycheck             | 02/15/2024               | 7080<br>7080 | Swatzell, Brandon<br>Stalvey, Adam    |     | 0.00         | 0.00         |
| Paycheck             | 02/15/2024               | 7080         | Brooks, Robert W                      |     | 0.00<br>0.00 | 0.00         |
| Paycheck             | 02/15/2024               | 7080         | Slayton, Preston P                    |     | 0.00         | 0.00         |
| Paycheck             | 02/15/2024               | 7080         | Gia, Brandon                          |     | 0.00         | 0.00         |
| Paycheck             | 02/15/2024               | 7080         | Schmidt, Wesley                       |     | 0.00         | 0.00         |
| Paycheck             | 02/15/2024               | 7080         | Schieffer, Tamm                       |     | 0.00         | 0.00         |
| Paycheck<br>Paycheck | 02/15/2024<br>02/15/2024 | 7080         | Hernandez, Fern                       |     | 0.00         | 0.00         |
| Paycheck             | 02/15/2024               | 7080<br>7080 | Fisk, Benjamin J.<br>Palm, Torsten H. |     | 0.00         | 0.00         |
| Paycheck             | 02/15/2024               | 7080         | Morse, Zacharv                        |     | 0.00<br>0.00 | 0.00         |
| Paycheck             | 02/15/2024               | 7080         | Modrell, Ian P.                       |     | 0.00         | 0.00<br>0.00 |
| Paycheck             | 02/15/2024               | 7080         | Fennema, Vivian L                     |     | 0.00         | 0.00         |
| Paycheck             | 02/15/2024               | 7080         | Luna, Carlos L.                       |     | 0.00         | 0.00         |
| Paycheck             | 02/15/2024               | 7080         | Bain, Chuck A.                        |     | 0.00         | 0.00         |
| Paycheck             | 02/15/2024               | 7080         | Lopez, Vincent                        |     | 0.00         | 0.00         |
| Paycheck             | 02/15/2024               | 7080         | Drennan, Steven                       |     | 0.00         | 0.00         |
| Paycheck<br>Paycheck | 02/15/2024<br>02/15/2024 | 7080<br>7080 | Jamison Jr., Ric                      |     | 0.00         | 0.00         |
| Paycheck             | 02/15/2024               | 7080         | Black, William A<br>Hunt, Gannon      |     | 0.00<br>0.00 | 0.00         |
| Paycheck             | 02/15/2024               | 7080         | Collins, James                        |     | 0.00         | 0.00<br>0.00 |
| Paycheck             | 02/15/2024               | 7080         | Harrison, Maguire                     |     | 0.00         | 0.00         |
| Paycheck             | 02/15/2024               | 7080         | Harper, Tyler                         |     | 0.00         | 0.00         |
| Paycheck             | 02/15/2024               | 7080         | Christian III, Nik                    |     | 0.00         | 0.00         |
| Paycheck             | 02/15/2024               | 7080         | Russo, David B.                       |     | 0.00         | 0.00         |
| Paycheck<br>Paycheck | 02/15/2024<br>02/15/2024 | 7080<br>7080 | Riggs, Elliott A                      |     | 0.00         | 0.00         |
| Paycheck             | 02/15/2024               | 7080         | Robinson, Case<br>Davis, Warren K     |     | 0.00         | 0.00         |
| Paycheck             | 02/15/2024               | 7080         | Hodges, McNeil                        |     | 0.00<br>0.00 | 0.00<br>0.00 |
| Paycheck             | 02/15/2024               | 7080         | Pickett, Michael E.                   |     | 0.00         | 0.00         |
| Paycheck             | 02/15/2024               | 7080         | Greenwalt, Davi                       |     | 0.00         | 0.00         |
| Paycheck             | 02/29/2024               | 7081         | Kester, Alan                          |     | 0.00         | 0.00         |
| Paycheck             | 02/29/2024               | 7081         | Schieffer, Tamm                       |     | 0.00         | 0.00         |
| Paycheck             | 02/29/2024               | 7080         | Hernandez, Fern                       |     | 0.00         | 0.00         |
| Paycheck<br>Paycheck | 02/29/2024<br>02/29/2024 | 7081<br>7080 | Russo, David B.<br>Davis, Warren K    |     | 0.00         | 0.00         |
| Paycheck             | 02/29/2024               | 7081         | Zambeck, Christ                       |     | 0.00<br>0.00 | 0.00<br>0.00 |
| Paycheck             | 02/29/2024               | 7081         | Walsh, Brian M                        |     | 0.00         | 0.00         |
| Paycheck             | 02/29/2024               | 7081         | Vaughn, Russell                       |     | 0.00         | 0.00         |
| Paycheck             | 02/29/2024               | 7081         | Unmacht III, Ja                       |     | 0.00         | 0.00         |
| Paycheck             | 02/29/2024               | 7081         | Swatzell, Brandon                     |     | 0.00         | 0.00         |
| Paycheck<br>Paycheck | 02/29/2024<br>02/29/2024 | 7081         | Stalvey, Adam                         |     | 0.00         | 0.00         |
| Paycheck             | 02/29/2024               | 7081<br>7081 | Slayton, Preston P<br>Schmidt, Wesley |     | 0.00         | 0.00         |
| Paycheck             | 02/29/2024               | 7081         | Robinson, Case                        |     | 0.00<br>0.00 | 0.00<br>0.00 |
| Paycheck             | 02/29/2024               | 7081         | Riggs, Elliott A                      |     | 0.00         | 0.00         |
| Paycheck             | 02/29/2024               | 7081         | Pickett, Michael E.                   |     | 0.00         | 0.00         |
| Paycheck             | 02/29/2024               | 7081         | Palm, Torsten H.                      |     | 0.00         | 0.00         |
| Paycheck             | 02/29/2024               | 7081         | Morse, Zachary                        |     | 0.00         | 0.00         |
| Paycheck             | 02/29/2024               | 7081         | Modrell, Ian P.                       |     | 0.00         | 0.00         |
| Paycheck<br>Paycheck | 02/29/2024<br>02/29/2024 | 7081<br>7081 | Luna, Carlos L.                       |     | 0.00         | 0.00         |
| Paycheck             | 02/29/2024               | 7081         | Lopez, Vincent<br>Jamison Jr., Ric    |     | 0.00<br>0.00 | 0.00<br>0.00 |
| Paycheck             | 02/29/2024               | 7080         | Fennema, Vivian L                     |     | 0.00         | 0.00         |
| Paycheck             | 02/29/2024               | 7080         | Hunt, Gannon                          |     | 0.00         | 0.00         |
| Paycheck             | 02/29/2024               | 7080         | Hodges, McNeil                        |     | 0.00         | 0.00         |
| Paycheck             | 02/29/2024               | 7080         | Harrison, Maguire                     |     | 0.00         | 0.00         |
| Paycheck             | 02/29/2024               | 7080         | Harper, Tyler                         |     | 0.00         | 0.00         |

07/10/24

| Туре                        | Date                     | Num          | Name                                | Clr | Amount       | Balance      |
|-----------------------------|--------------------------|--------------|-------------------------------------|-----|--------------|--------------|
| Paycheck                    | 02/29/2024               | 7080         | Hanisee, Robert                     |     | 0.00         | 0.00         |
| Paycheck                    | 02/29/2024               | 7080         | Greenwalt, Davi                     |     | 0.00         | 0.00         |
| Paycheck                    | 02/29/2024               | 7080         | Gibbs, Reuben L.                    |     | 0.00         | 0.00         |
| Paycheck                    | 02/29/2024               | 7080         | Gibbs, Matthew L                    |     | 0.00         | 0.00         |
| Paycheck                    | 02/29/2024               | 7080         | Gia, Brandon                        |     | 0.00         | 0.00         |
| Paycheck                    | 02/29/2024               | 7080         | Fisk, Benjamin J.                   |     | 0.00         | 0.00         |
| Paycheck                    | 02/29/2024               | 7080         | Drennan, Steven                     |     | 0.00         | 0.00         |
| Paycheck                    | 02/29/2024               | 7080         | Collins, James                      |     | 0.00         | 0.00         |
| Paycheck                    | 02/29/2024               | 7080         | Christian III, Nik                  |     | 0.00         | 0.00         |
| Paycheck                    | 02/29/2024               | 7080         | Brooks, Robert W                    |     | 0.00         | 0.00         |
| Paycheck                    | 02/29/2024               | 7080         | Black, William A                    |     | 0.00         | 0.00         |
| Paycheck                    | 02/29/2024               | 7080         | Bain, Chuck A.                      |     | 0.00         | 0.00         |
| Paycheck<br>Bill Pmt -Check | 02/29/2024<br>03/07/2024 | 7080         | Allen, Michael W.                   |     | 0.00         | 0.00         |
| Bill Pmt -Check             | 03/07/2024               |              | Hughes Fire Equ<br>LN Curtis & Sons |     | 0.00         | 0.00         |
| Paycheck                    | 03/14/2024               | 7081         |                                     |     | 0.00         | 0.00         |
| Paycheck                    | 03/14/2024               | 7081         | Bain, Chuck A.<br>Black, William A  |     | 0.00         | 0.00         |
| Paycheck                    | 03/14/2024               | 7081         | Brooks, Robert W                    |     | 0.00         | 0.00         |
| Paycheck                    | 03/14/2024               | 7081         | Christian III, Nik                  |     | 0.00<br>0.00 | 0.00         |
| Paycheck                    | 03/14/2024               | 7081         | Collins, James                      |     | 0.00         | 0.00<br>0.00 |
| Paycheck                    | 03/14/2024               | 7081         | Schieffer, Tamm                     |     | 0.00         | 0.00         |
| Paycheck                    | 03/14/2024               | 7081         | Drennan, Steven                     |     | 0.00         | 0.00         |
| Paycheck                    | 03/14/2024               | 7081         | Fisk, Benjamin J.                   |     | 0.00         | 0.00         |
| Paycheck                    | 03/14/2024               | 7081         | Gibbs, Matthew L                    |     | 0.00         | 0.00         |
| Paycheck                    | 03/14/2024               | 7081         | Gibbs, Reuben L.                    |     | 0.00         | 0.00         |
| Paycheck                    | 03/14/2024               | 7081         | Greenwalt, Davi                     |     | 0.00         | 0.00         |
| Paycheck                    | 03/14/2024               | 7081         | Hanisee, Robert                     |     | 0.00         | 0.00         |
| Paycheck                    | 03/14/2024               | 7081         | Harper, Tyler                       |     | 0.00         | 0.00         |
| Paycheck                    | 03/14/2024               | 7081         | Harrison, Maguire                   |     | 0.00         | 0.00         |
| Paycheck                    | 03/14/2024               | 7081         | Hernandez, Fern                     |     | 0.00         | 0.00         |
| Paycheck                    | 03/14/2024               | 7081         | Hodges, McNeil                      |     | 0.00         | 0.00         |
| Paycheck                    | 03/14/2024               | 7081         | Hunt, Gannon                        |     | 0.00         | 0.00         |
| Paycheck                    | 03/14/2024               | 7081         | Jamison Jr., Ric                    |     | 0.00         | 0.00         |
| Paycheck                    | 03/14/2024               | 7081         | Lopez, Vincent                      |     | 0.00         | 0.00         |
| Paycheck                    | 03/14/2024               | 7081         | Modrell, Ian P.                     |     | 0.00         | 0.00         |
| Paycheck                    | 03/14/2024               | 7081         | Morse, Zachary                      |     | 0.00         | 0.00         |
| Paycheck<br>Paycheck        | 03/14/2024<br>03/14/2024 | 7081<br>7081 | Palm, Torsten H.                    |     | 0.00         | 0.00         |
| Paycheck                    | 03/14/2024               | 7081         | Pickett, Michael E.<br>Kester, Alan |     | 0.00         | 0.00         |
| Paycheck                    | 03/14/2024               | 7081         | Fennema, Vivian L                   |     | 0.00<br>0.00 | 0.00<br>0.00 |
| Paycheck                    | 03/14/2024               | 7081         | Davis, Warren K                     |     | 0.00         | 0.00         |
| Paycheck                    | 03/14/2024               | 7081         | Russo, David B.                     |     | 0.00         | 0.00         |
| Paycheck                    | 03/14/2024               | 7081         | Robinson, Case                      |     | 0.00         | 0.00         |
| Paycheck                    | 03/14/2024               | 7081         | Walsh, Brian M                      |     | 0.00         | 0.00         |
| Paycheck                    | 03/14/2024               | 7081         | Vaughn, Russell                     |     | 0.00         | 0.00         |
| Paycheck                    | 03/14/2024               | 7081         | Swatzell, Brandon                   |     | 0.00         | 0.00         |
| Paycheck                    | 03/14/2024               | 7081         | Stalvey, Adam                       |     | 0.00         | 0.00         |
| Paycheck                    | 03/14/2024               | 7081         | Slayton, Preston P                  |     | 0.00         | 0.00         |
| Paycheck                    | 03/14/2024               | 7081         | Schmidt, Wesley                     |     | 0.00         | 0.00         |
| Paycheck                    | 03/14/2024               | 7081         | Allen, Michael W.                   |     | 0.00         | 0.00         |
| Paycheck                    | 03/14/2024               | 7081         | Riggs, Elliott A                    |     | 0.00         | 0.00         |
| Liability Check             | 03/27/2024               |              | QuickBooks Pay                      |     | 0.00         | 0.00         |
| Bill Pmt -Check             | 04/04/2024               |              | Hughes Fire Equ                     |     | 0.00         | 0.00         |
| Bill Pmt -Check             | 05/30/2024               |              | Hughes Fire Equ                     |     | 0.00         | 0.00         |
| Bill Pmt -Check             | 06/12/2024               |              | Audit Adjustment                    |     | 0.00         | 0.00         |
| Bill Pmt -Check             | 06/13/2024               |              | Hughes Fire Equ                     |     | 0.00         | 0.00         |
|                             | osits and Credits        |              |                                     |     | 0.00         | 0.00         |
|                             | red Transactions         |              |                                     |     | -14,785.74   | -14,785.74   |
| Register Balance            | as of 06/30/2024         | 4            |                                     |     | -316,066.09  | 3,161,131.19 |

07/10/24

| Туре            | Date             | Num      | Name              | Cir | Amount      | Balance      |
|-----------------|------------------|----------|-------------------|-----|-------------|--------------|
| New Transa      | actions          |          |                   |     |             |              |
|                 | and Payments -   | 30 items |                   |     |             |              |
| Liability Check | 07/02/2024       |          | QuickBooks Pay    |     | -76,789.53  | -76,789.53   |
| Bill Pmt -Check | 07/03/2024       | 8250     | Securis           |     | -45,226.00  | -122,015,53  |
| Bill Pmt -Check | 07/03/2024       | 8250     | Fleet Truck USA   |     | -42,293.00  | -164,308.53  |
| Bill Pmt -Check | 07/03/2024       | 8250     | HUB Internation   |     | -22,027.00  | -186,335.53  |
| Liability Check | 07/03/2024       | EFT      | Public Safety Re  |     | -19,443.78  | -205,779.31  |
| Liability Check | 07/03/2024       | EFT      | United States Tr  |     | -11,047.96  | -216,827.27  |
| Bill Pmt -Check | 07/03/2024       | 8250     | Aladtec, Inc Fire |     | -4,117.00   | -220,944.27  |
| Liability Check | 07/03/2024       | EFT      | Health Equity     |     | -3,740.50   | -224,684,77  |
| Liability Check | 07/03/2024       | EFT      | Voya Financial    |     | -2,941.15   | -227,625.92  |
| Liability Check | 07/03/2024       | 8250     | Nationwide Trust  |     | -2,430.74   | -230,056.66  |
| Liability Check | 07/03/2024       | EFT      | Arizona State Re  |     | -2,290.38   | -232,347.04  |
| Liability Check | 07/03/2024       | EFT      | Arizona Departm   |     | -2,201.02   | -234,548.06  |
| Liability Check | 07/03/2024       | 8250     | United Summit F   |     | -1,433.19   | -235,981.25  |
| Bill Pmt -Check | 07/03/2024       | 8250     | APS               |     | -1,432.29   | -237,413.54  |
| Bill Pmt -Check | 07/03/2024       | 8250     | Orion Energy Inc. |     | -1,287.85   | -238,701.39  |
| Bill Pmt -Check | 07/03/2024       | 8250     | Spry Doors and    |     | -897.00     | -239,598.39  |
| Bill Pmt -Check | 07/03/2024       | 8250     | Rush Truck        |     | -732.72     | -240,331.11  |
| Bill Pmt -Check | 07/03/2024       | 8250     | Dallacqua Psych   |     | -500.00     | -240,831.11  |
| Bill Pmt -Check | 07/03/2024       | 8250     | NAPA              |     | -473.47     | -241,304.58  |
| Bill Pmt -Check | 07/03/2024       | 8250     | AT&T Mobility     |     | -411.23     | -241,715.81  |
| Bill Pmt -Check | 07/03/2024       | 8250     | Harper's Plumbing |     | -398.00     | -242,113.81  |
| Liability Check | 07/03/2024       | 8250     | Support Paymen    |     | -347.70     | -242,461.51  |
| Liability Check | 07/03/2024       | 8250     | Support Paymen    |     | -292.65     | -242,754.16  |
| Bill Pmt -Check | 07/03/2024       | 8250     | Vestis            |     | -45.28      | -242,799.44  |
| Bill Pmt -Check | 07/03/2024       | 8250     | Department of P   |     | -44.00      | -242,843.44  |
| Liability Check | 07/03/2024       | 8250     | 5 Star Life Insur |     | -34.67      | -242,878.11  |
| Liability Check | 07/09/2024       | 8250     | Colonial Supple   |     | -100.54     | -242,978.65  |
| Liability Check | 07/10/2024       | 0200     | QuickBooks Pay    |     | -173.15     | -242,978.85  |
| Check           | 07/10/2024       | ET       | Arizona Departm   |     | -25.00      | -243,151.80  |
| Check           | 07/11/2024       | 8250     | National Bank of  |     | -18,897.92  | -243,176.80  |
| Total Che       | cks and Paymer   | nts      |                   |     | -262,074.72 | -262,074.72  |
| Deposits        | and Credits - 3  | items    |                   |     |             |              |
| Deposit         | 07/01/2024       | Items    |                   |     | 1,058.00    | 1,058.00     |
| Transfer        | 07/03/2024       |          |                   |     | 44.293.00   | 45,351,00    |
| Bill Pmt -Check | 07/08/2024       |          | Coconino Auto S   |     | 0.00        | 45,351.00    |
| Total Dep       | osits and Credit | s        |                   |     | 45,351.00   | 45,351.00    |
| Total New T     | ransactions      |          |                   |     | -216,723.72 | -216,723.72  |
| Ending Balance  |                  |          |                   |     | -532,789.81 | 2,944,407.47 |
|                 |                  |          |                   |     |             |              |

### **Summit Fire District Reconciliation Summary** 150 Emergency Fund, Period Ending 06/30/2024

|   | Jun 30, 24 |            |
|---|------------|------------|
| Beginning Balance<br>Cleared Transactions<br>Deposits and Credits - 2 items | 51,593.46  | 217,481.89 |
| Total Cleared Transactions  | 51,593.46  |            |
| Cleared Balance   | -          | 269,075.35 |
| Register Balance as of 06/30/2024   |            | 269,075.35 |
| Ending Balance  |            | 269,075.35 |

Emergency Fund reconciled 7/9/24

9:57 AM

07/01/24

### Summit Fire District Reconciliation Detail 105 Petty Cash, Period Ending 07/01/2024

| Туре                                 | Date       | Num | Name | Clr | Amount | Balance              |
|--------------------------------------|------------|-----|------|-----|--------|----------------------|
| Beginning Balance<br>Cleared Balance |            |     |      |     |        | 1,596.24<br>1,596.24 |
| Register Balance as of               | 07/01/2024 |     |      |     | ·      | 1,596.24             |
| Ending Balance                       |            |     |      | =   | 1 ° V  | 1,596.24             |

Reconciled 7)1124 Jammy

| July 1, 2024                      |
|-----------------------------------|
| ally Dayy                         |
|                                   |
| .04                               |
|                                   |
| · 55                              |
|                                   |
| ,90                               |
|                                   |
| 6.75                              |
|                                   |
| 11.00                             |
|                                   |
| 130 -                             |
|                                   |
| 30-                               |
|                                   |
| 1596° 150 -<br>1596° 150 -<br>100 |
|                                   |
| ald' 150-                         |
| 1690                              |
| 107                               |
|                                   |
| 75                                |
|                                   |
| $\int O$                          |
|                                   |
| 10                                |
| 2                                 |
| $\Theta$                          |
|                                   |
| 10                                |
|                                   |
|                                   |

### **Summit Fire District Reconciliation Summary** 120 Capital Fund, Period Ending 06/30/2024

|   | Jun 30, 24 |            |
|---|------------|------------|
| Beginning Balance<br>Cleared Transactions |            | 163,295.55 |
| Deposits and Credits - 1 item             | 1,041.97   |            |
| Total Cleared Transactions                | 1,041.97   |            |
| Cleared Balance                           |            | 164,337.52 |
| Register Balance as of 06/30/2024         | 5          | 164,337.52 |
| New Transactions                          |            |            |
| Checks and Payments - 1 item              | -44,293.00 |            |
| Total New Transactions                    | -44,293.00 |            |
| Ending Balance                            |            | 120,044.52 |

Capital Fund reconciled 7/9/24

**Joard Approved** Date: Signature:

12:00 PM 07/09/24

~

## Summit Fire District Reconciliation Summary 136 Westside Capital Fund, Period Ending 06/30/2024

|   | Jun 30, 24 |  |
|---|------------|--|
| Beginning Balance<br>Cleared Transactions                   | 435,628.77 |  |
| Deposits and Credits - 1 item<br>Total Cleared Transactions | 3,090.75   |  |
|   | 3,090.75   |  |
| Cleared Balance   | 438,719.52 |  |
| Register Balance as of 06/30/2024                           | 438,719.52 |  |
| Ending Balance  | 438,719.52 |  |

12:10 PM 07/09/24

# SFMD Contingency Fund Reconciliation Summary

Coconino County Treasurer, Period Ending 06/30/2024

| 그는 그는 것을 다 한 것을 다 한 것을 했다.   | Jun 30, 24   |  |  |
|--|--------------|--|--|
| Beginning Balance<br>Cleared Transactions<br>Checks and Payments - 2 items<br>Total Cleared Transactions | 2,209,933.18 |  |  |
|  | -432,728.28  |  |  |
|  | -432,728.28  |  |  |
| Cleared Balance  | 1,777,204.90 |  |  |
| Register Balance as of 06/30/2024  | 1,777,204.90 |  |  |
| Ending Balance   | 1,777,204.90 |  |  |

Contingency Fund

recorialea -19/24

12:00 PM 07/09/24

~

### Summit Fire District Reconciliation Summary 136 Westside Capital Fund, Period Ending 06/30/2024

|   | Jun 30, 24 |  |
|---|------------|--|
| Beginning Balance<br>Cleared Transactions                   | 435,628.77 |  |
| Deposits and Credits - 1 item<br>Total Cleared Transactions | 3,090.75   |  |
|   | 3,090.75   |  |
| Cleared Balance   | 438,719.52 |  |
| Register Balance as of 06/30/2024                           | 438,719.52 |  |
| Ending Balance  | 438,719.52 |  |

Westside

reconciled 7/9/24

12:31 PM 07/09/24

# Summit GO Bond Account Reconciliation Summary

300315 Debt Services Account, Period Ending 06/30/2024

| 그는 것같이 잘 같은 것을 걸었다. 한 것을 들어야 한다.                               | Jun 30, 24              |            |  |
|--|-------------------------|------------|--|
| Beginning Balance<br>Cleared Transactions                      |                         | 200,492.10 |  |
| Checks and Payments - 2 items<br>Deposits and Credits - 1 item | -191,200.00<br>2,988.53 |            |  |
| Total Cleared Transactions                                     | -188,211.47             |            |  |
| Cleared Balance  |                         | 12,280.63  |  |
| Uncleared Transactions<br>Deposits and Credits - 1 item        | 0.00                    |            |  |
| Total Uncleared Transactions                                   | 0.00                    |            |  |
| Register Balance as of 06/30/2024                              |                         | 12,280.63  |  |
| Ending Balance   |                         | 12,280.63  |  |

GO Bond

reconciled 7/9/24

### Summit Fire District Reconciliation Summary 102 OWA Account, Period Ending 06/30/2024

|   | Jun 30, 24             |            |
|---|------------------------|------------|
| Beginning Balance<br>Cleared Transactions                       |                        | 186,063.58 |
| Checks and Payments - 7 items<br>Deposits and Credits - 3 items | -10,745.21<br>5,462.18 |            |
| Total Cleared Transactions                                      | -5,283.03              |            |
| Cleared Balance   | <u>,</u>               | 180,780.55 |
| Register Balance as of 06/30/2024                               |                        | 180,780.55 |
| New Transactions<br>Checks and Payments - 4 items               | -1,500.12              |            |
| Total New Transactions  | -1,500.12              |            |
| Ending Balance  |                        | 179,280.43 |

OWA boot

1

reconciled 7/10/24

# 8:52 AM

07/10/24

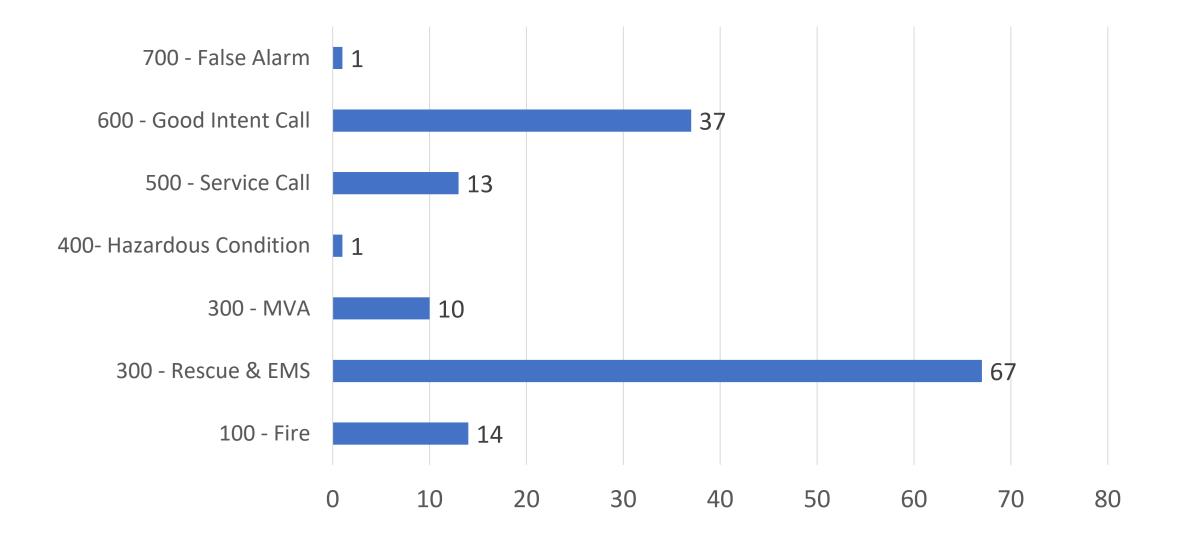
### Summit Fire District Reconciliation Detail 102 OWA Account, Period Ending 06/30/2024

| Туре                              | Date                        | Num             | Name                                | Clr        | Amount               | Balance                |
|-----------------------------------|-----------------------------|-----------------|-------------------------------------|------------|----------------------|------------------------|
| Beginning Balan                   | ice                         |                 |                                     |            |                      | 186,063.58             |
| Cleared Tra                       |                             |                 |                                     |            |                      |                        |
| Checks a                          | nd Payments -               | 7 items         |                                     |            |                      |                        |
| Liability Check                   | 06/06/2024                  |                 | QuickBooks Pay                      | Х          | -3,198.61            | -3,198.61              |
| Liability Check                   | 06/07/2024                  | EFT             | United States Tr                    | Х          | -1,052.16            | -4,250.77              |
| Liability Check                   | 06/07/2024                  | EFT             | Arizona Departm                     | Х          | -153.77              | -4,404.54              |
| Paycheck                          | 06/20/2024                  | 8441            | Robinson, Case                      | Х          | -3,581.04            | -7,985.58              |
| Paycheck                          | 06/20/2024                  | 8441            | Harrison, Maguire                   | X          | -2,025.82            | -10,011.40             |
| Liability Check                   | 06/20/2024                  | EFT             | Arizona Departm                     | Х          | -167.71              | -10,179.11             |
| Liability Check                   | 06/21/2024                  | EFT             | United States Tr                    | х          | -566.10              | -10,745.21             |
| Total Checks and Payments         |                             |                 |                                     | -10,745.21 | -10,745.21           |                        |
| Deposits                          | and Credits - 3             | items           |                                     |            |                      |                        |
| Deposit                           | 06/01/2024                  |                 |                                     | Х          | 1,317.10             | 1,317.10               |
| Deposit                           | 06/05/2024                  |                 |                                     | Х          | 4,145.08             | 5,462.18               |
| Paycheck                          | 07/11/2024                  | 7085            | Baker, Noah                         | х          | 0.00                 | 5,462.18               |
| Total Deposits and Credits        |                             |                 |                                     | 5,462.18   | 5,462.18             |                        |
| Total Cleare                      | d Transactions              |                 |                                     |            | -5,283.03            | -5,283.03              |
| Cleared Balance                   |                             |                 | $\lambda$                           |            | -5,283.03            | 180,780.55             |
| Register Balance as of 06/30/2024 |                             |                 |                                     | -5,283.03  | 180,780.55           |                        |
| New Transa                        |                             | 4 14            |                                     |            |                      |                        |
| Paycheck                          | nd Payments -<br>07/03/2024 | 4 items<br>8451 | Debingen Case                       |            | 4 440 05             | 4 440 05               |
| Paycheck                          | 07/03/2024                  | 8451            | Robinson, Case<br>Harrison, Maguire |            | -1,119.95<br>-294.78 | -1,119.95<br>-1,414.73 |
| Liability Check                   | 07/03/2024                  | EFT             | United States Tr                    |            | -294.78<br>-46.92    | -1,414.73<br>-1,461.65 |
| Liability Check                   | 07/03/2024                  | EFT             | Arizona Departm                     |            | -40.92<br>-38.47     | -1,500.12              |
| Total Checks and Payments         |                             | -               | -1,500.12                           | -1,500.12  |                      |                        |
| Total New Transactions            |                             |                 | _                                   | -1,500.12  | -1,500.12            |                        |
|                                   |                             |                 |                                     |            |                      | *****                  |

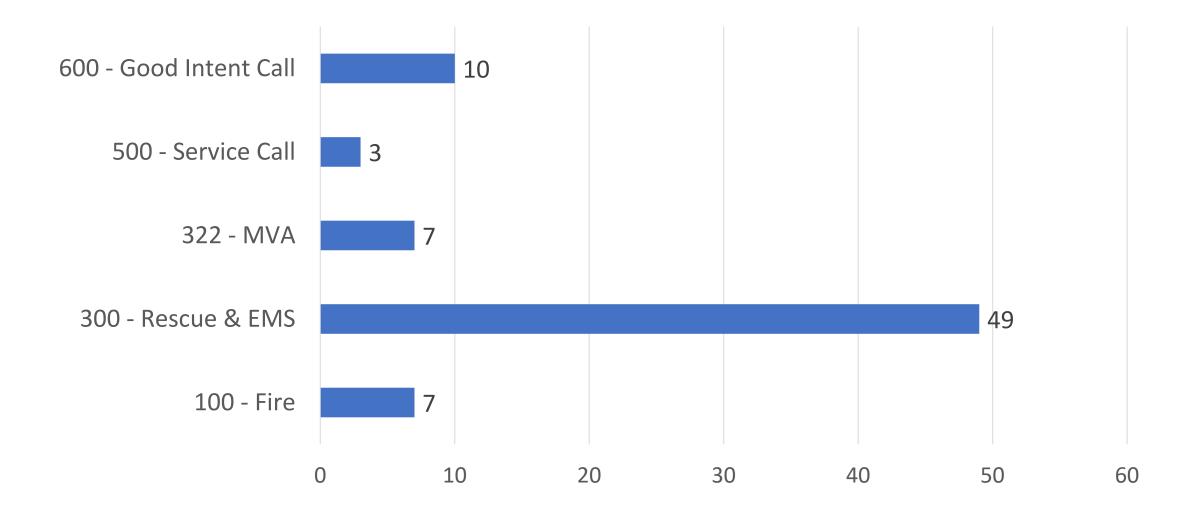
# SFMD BC Run Report

June 2024 Statistics

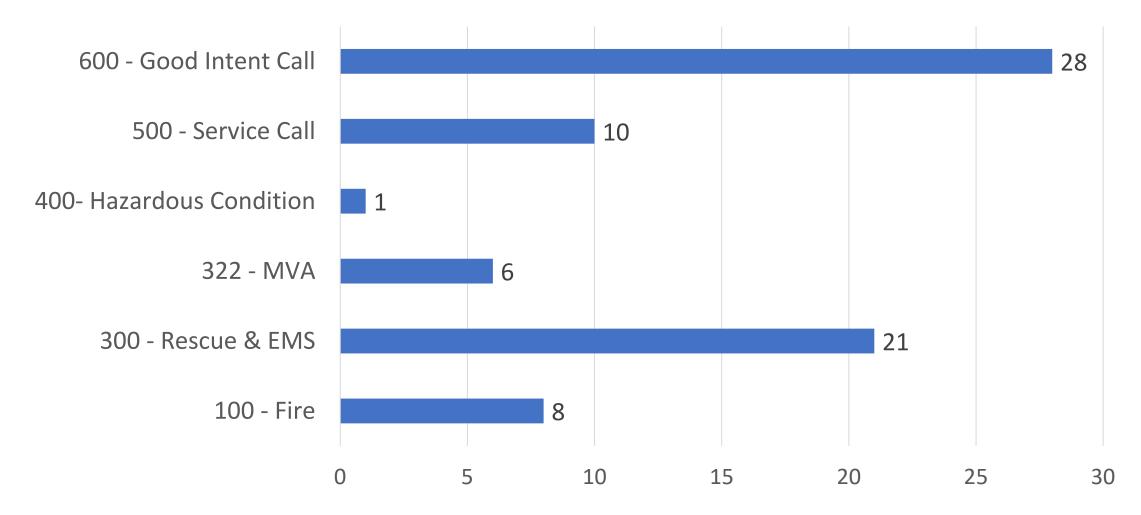
## Total Incidents (143)



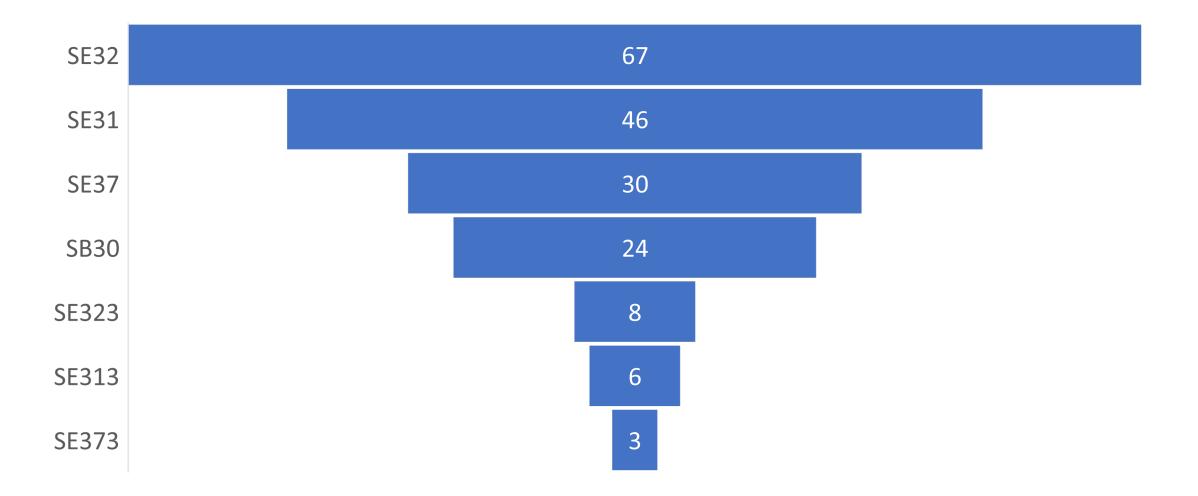
## Emergent Calls (76 Total)



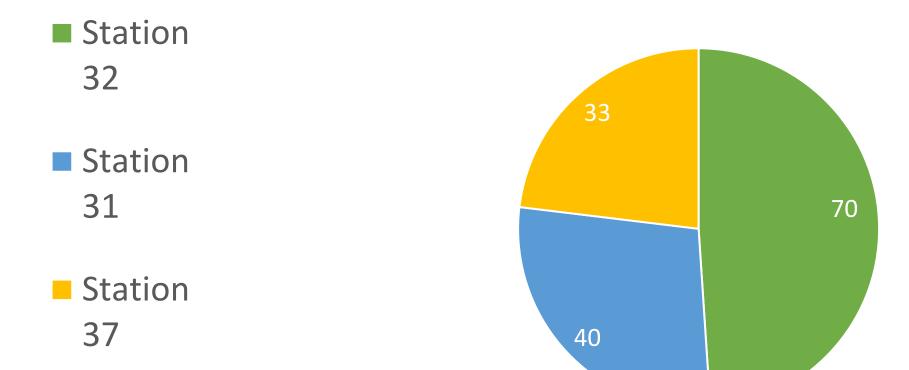
## Non-Emergent Calls



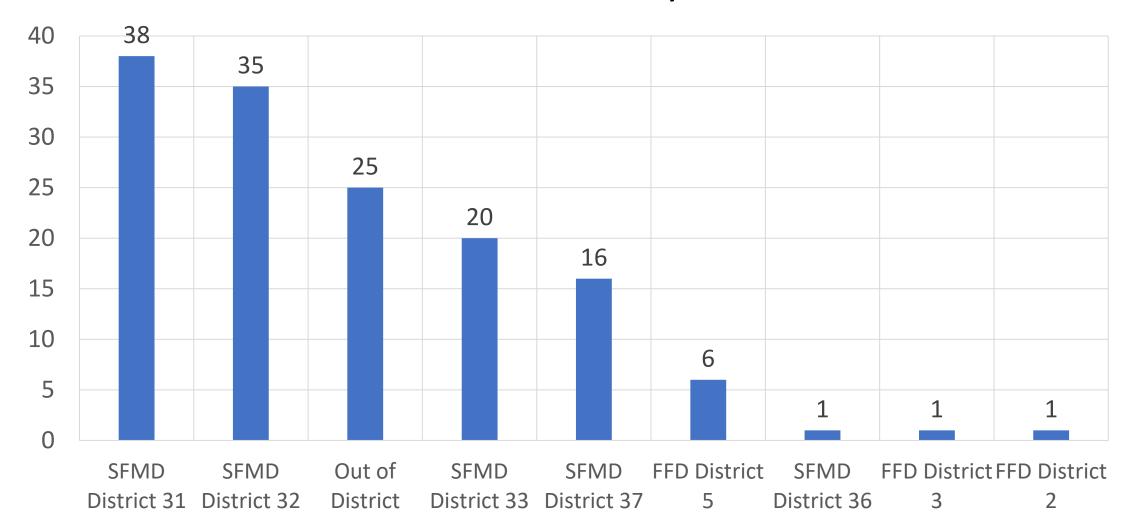
## Total Runs by Unit



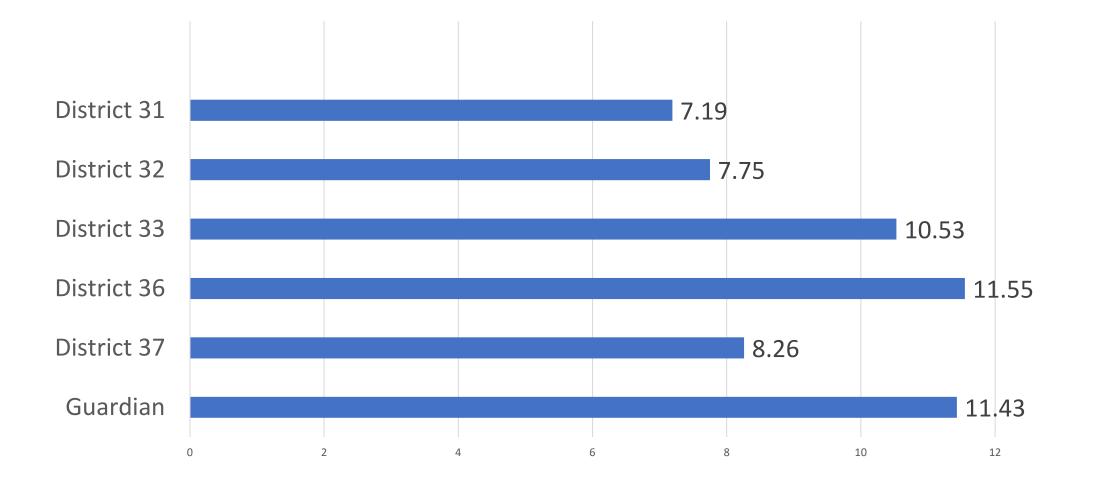
## Total Incidents by Station



## Incident Count by District

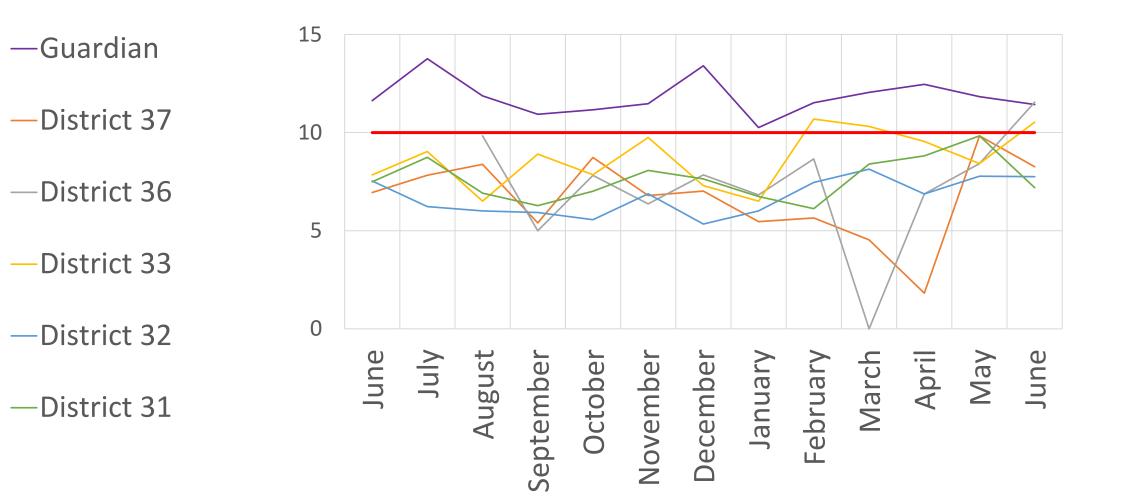


## Average Response Time- In district



14

## Response Time Trend



# Benchmark Goal: Rural area, Emergent Response <10-minute, 90% of the time

| District | Total Calls | <10 minute<br>response | Percentage |
|----------|-------------|------------------------|------------|
| 31       | 38          | 33                     | 87%        |
| 32       | 35          | 33                     | 94%        |
| 33       | 20          | 17                     | 85%        |
| 36       | 1           | 0                      | 0%         |
| 37       | 16          | 14                     | 88%        |

## Summit Auto Aid

| Aiding Agency Name        | Aid Received           | District         | Incident Type                             |
|---------------------------|------------------------|------------------|---|
| Flagstaff Fire Department | Automatic aid received | Out of District  | Motor vehicle accident with injuries      |
| Flagstaff Fire Department | Automatic aid received | SFMD District 33 | Dispatched & canceled en route            |
| Flagstaff Fire Department | Automatic aid received | SFMD District 37 | Chemical spill or leak                    |
| Flagstaff Fire Department | Automatic aid received | SFMD District 31 | Building fire                             |
| Flagstaff Fire Department | Automatic aid received | SFMD District 31 | Motor vehicle accident with injuries      |
| Flagstaff Fire Department | Automatic aid received | SFMD District 32 | Emergency medical service incident        |
| Flagstaff Fire Department | Automatic aid received | SFMD District 37 | Forest, woods or wildland fire            |
|                           |                        |                  |   |
|                           |                        |                  |   |
| Aided Agency              | Aid Given              | District         | Incident Type                             |
| Flagstaff Fire Department | Automatic aid given    | FFD District 2   | Dispatched & canceled en route            |
| Flagstaff Fire Department | Automatic aid given    | FFD District 5   | Dispatched and cancelled while staged     |
| Flagstaff Fire Department | Automatic aid given    | FFD District 5   | Motor vehicle accident with injuries      |
| Flagstaff Fire Department | Automatic aid given    | FFD District 3   | Dispatched & canceled en route            |
| Flagstaff Fire Department | Automatic aid given    | FFD District 5   | Local alarm system, malicious false alarm |
| Flagstaff Fire Department | Automatic aid given    | FFD District 5   | Rescue, EMS incident, other               |

## Flagstaff Auto Aid

| Aiding Agency Name           | Aid Received        | District         | Incident Type                    |
|------------------------------|---------------------|------------------|----------------------------------|
| Summit Fire Medical District | Aid received        | SFMD District 37 | Authorized controlled burning    |
|                              |                     |                  |                                  |
| Aided Agency                 | Aid Given           | District         | Incident Type                    |
| Summit Fire Medical District | Automatic aid given | SFMD District 33 | Brush-and-grass mixture fire     |
| Summit Fire Medical District | Automatic aid given | SFMD District 31 | Outside storage fire             |
| Summit Fire Medical District | Automatic aid given | SFMD District 33 | Outside rubbish fire             |
| Summit Fire Medical District | Automatic aid given | SFMD District 32 | Medical Call Canceled en route   |
| Summit Fire Medical District | Automatic aid given | SFMD District 37 | False alarm or false call, other |
| Summit Fire Medical District | Automatic aid given | SFMD District 37 | Medical assist                   |
| Summit Fire Medical District | Automatic aid given | SFMD District 32 | Medical Call Canceled en route   |
| Summit Fire Medical District | Automatic aid given | SFMD District 33 | Vehicle accident w/o injuries.   |
| Summit Fire Medical District | Automatic aid given | SFMD District 33 | Medical Call Canceled en route   |
| Summit Fire Medical District | Automatic aid given | SFMD District 33 | Medical Call Canceled en route   |
| Summit Fire Medical District | Automatic aid given | SFMD District 37 | EMS call with ETOH               |



| То:                    | SFMD Fire Board   |
|------------------------|---|
| From:                  | SFMD Administration   |
| Date:                  | July 24, 2024   |
| Title:                 | Review, discuss and possible action on for Firefighter Mental<br>Health Services between Pinewood Fire District, Highlands Fire<br>District and Summit Fire & Medical District.   |
| Recommended Action:    | Approve the IGA.  |
| Action Summary:        | Our current contract for mental health services was approved last<br>month. This is the IGA that states Pinewood Fire District will be the<br>host agency and serve as the contract administrator of the agreement<br>for services. Their role is to provide accountability for the agreement<br>for services and reporting for the parties. The vendor will bill Pinewood<br>for all costs and we will pay our portion directly to Pinewood. |
| Financial Impacts:     | N/A for the IGA   |
| Relation to Goals:     | Create efficiencies that improve and sustain the capabilities of the District.<br>Improve the resources of the District both human and capital  |
| Key<br>Considerations: | This process simplifies the process for all parties involved.   |
| Attachments:           | IGA   |
| Suggested Motion       | I make a motion to approve the IGA for Firefighter Mental Health<br>Services between Pinewood Fire District, Highlands Fire District and<br>Summit Fire & Medical District.   |

#### **INTERGOVERNMENTAL AGREEMENT**

### FOR Firefighter Mental Health Services between

#### **Pinewood Fire District**

#### and

#### Highlands Fire District and Summit Fire and Medical District

This intergovernmental agreement ("Agreement") is entered into this 23rd day of July, 2024,

between the Pinewood Fire District ("PFD"), an Arizona Fire District, with offices 475 E.

Pinewood Blvd., Munds Park, Arizona, and the Highlands Fire District and the Summit Fire and Medical District ("PARTIES").

#### RECITALS

A. The PARTIES desire to enter into this Agreement for administration of contractual services for fire department mental health services; and

B. The PARTIES recognize the importance of interagency cooperation; and

C. The PARTIES participate in the "Cooperative Greater Flagstaff Area Fire Agencies All Risk Emergency Intergovernmental Agreement," an IGA intended to maximize interagency cooperation to include training; and

D. The PARTIES concur that working collaboratively yields the highest levels of services in conjunction with the most effective use of local fire, rescue, and emergency medical department resources;

#### 1. Purpose

The purpose of this Agreement is to administer a multi-agency contract for mental health services.

#### 2. Agreement

The parties agree to the following Procedures:

- A. The Pinewood Fire District will serve as the host agency and serve as the contract administrator of an agreement for services between the parties and the vendor Redemption Counseling Services.
- B. The agreement for services will be procured and administered through the Pinewood Fire District.
- C. The Pinewood Fire District agrees, as host agency, to provide accountability for the agreement for services and provide reporting for the parties. The vendor will bill Pinewood Fire District for fixed and variable costs. Pinewood Fire District will bill the parties in accordance with the annual fire proposal for costs provided by the vendor.
- D. The participating agencies agree to provide payment in accordance with their use of services and the terms of the agreement within 30 days. The fire proposal details the agreed upon costs of services and is attached As Exhibit A. The fire proposal will be updated administratively each year.

#### 3. Indemnification

Each Party to this Agreement shall indemnify, defend and hold harmless the other Party, their members, directors, officers, employees, agents, attorneys and assigns from and against any and all claims, losses, liability, costs or expenses resulting from the negligence or willful misconduct of the indemnifying Party or Parties, provided however, nothing herein shall be construed to expand the liability of any Party or its employees beyond the gross negligence/intentional misconduct standard applicable to emergency medical technicians or paramedics providing emergency medical aid as provided for in A.R.S. §48-818. This indemnification shall survive termination of this Agreement or the termination of the participation of any of its Parties.

#### 4. Worker's Compensation Claims

The Parties shall comply with the provisions of A.R.S. §23-1022 (E) by posting the public notice required. As provided for in A.R.S. §23-1022(D), an employee of a public agency who works under the jurisdiction or control of or within the jurisdictional boundaries of another public agency pursuant to a specific intergovernmental agreement or contract entered into between the public agencies is deemed to be an employee of both public agencies. However, the primary employer is solely liable for the payment of Workers' Compensation benefits. As such, each Party shall maintain Workers' Compensation insurance coverage on all of its own employees providing services pursuant to this Agreement.

#### 5. Insurance

Each Party shall bear the risk of its own actions, and shall determine for itself an appropriate level of insurance coverage and maintain such coverage. Nothing in this Agreement shall be construed as a waiver of any limitation on liability that may apply to a Party.

#### 6. Effective Date; Term; Effect of Termination on Remaining Parties;

A. Effective Date. This Agreement will become effective for each Party after approval by its governing body (the "Effective Date").

B. Term. Except as otherwise provided in this Agreement, this Agreement will remain in effect for a period of one (1) year.

C. Termination. Any Party may terminate its participation in this Agreement by providing the other Party (or Parties) thirty (30) days written notice.

D. The termination by one or more of the parties to this Agreement shall not affect the operation of the Agreement as between the other parties thereto.

#### 7. Cancellation for Conflict of Interest

This Agreement is subject to cancellation for conflict of interest pursuant to A.R.S. § 38-511.

#### 8. Compliance with All Laws

Each Party shall comply with all federal, state, and local laws, rules and regulations.

#### 9. Execution Procedure

This Agreement will be executed in counterparts by the governing body of each Party.

#### **10.** Non-Discrimination

Each Party warrants that it complies with any state and federal laws, rules and regulations which mandate that all persons, regardless of race, color, creed, religion, sex, genetic information, age, national origin, disability, familial status or political affiliation, shall have equal access to employment opportunities, including but not limited to the Americans with Disabilities Act. Each Party shall take affirmative action to ensure that it will not participate either directly or indirectly in the discrimination prohibited by or pursuant to Title VI of the Civil Rights Act of 1964, Section 504 of the Rehabilitation Act of 1973, Section 109 of the Housing and Community Development Act of 1974, the Age Discrimination Act of 1975, Genetic Information

#### 11. Legal Arizona Workers Act Compliance

Parties are required to comply with A.R.S. §41-4401, and hereby warrants that they will, at all times during the term of this Agreement, comply with all federal immigration laws applicable to the employment of their respective employees, the requirements of A.R.S. §41-4401, and with the e-verification requirements of A.R.S. §23-214(A) (together the "state and federal immigration laws"). Parties further agree to ensure that each subcontractor that performs any work under this Agreement likewise complies with the state and federal immigration laws.

A breach of a warranty regarding compliance with the state and federal immigration laws shall be deemed a material breach of the Agreement and the Party who breaches may be subject to penalties up to and including termination of the Agreement.

Each Party retains the legal right to inspect the papers of any contractor or subcontract employee working under the terms of the Agreement to ensure that the other Party is complying with the warranties regarding compliance with the state and federal immigration laws.

#### 12. Non-appropriation

This Agreement shall be subject to available funding for each Party, and nothing in this Agreement shall bind any Party to expenditures in excess of funds appropriated and allotted for the purposes outlined in this Agreement.

#### 13. No Third Party Beneficiaries

The Parties acknowledge and agree that the terms, provisions, conditions, and obligations of this Agreement are for the sole benefit of, and may be enforceable solely by, the Parties, and none of the terms, provisions, conditions, and obligations of this Agreement are for the benefit of, or may be enforced by, any person or entity not a party to this Agreement.

#### 14. Right to Enter into Additional Agreements

The PARTIES to this Agreement are not precluded from participating in additional or supplemental IGA's or contracts as deemed appropriate by the PARTIES. Nothing in this Agreement shall limit the ability of a PARTY to provide or collaborate with another jurisdiction, which is not a participant in this Agreement, for training; that is apart from the services provided by the Regional Training Coordinator, as set forth by this Agreement.

#### **15. Waiver of Potential Conflict**

The PINEWOOD FIRE DISTRICT, the HIGHLANDS FIRE DISTRICT,

and the SUMMIT FIRE & MEDICAL DISTRICT (these foregoing hereafter collectively referred to as the "jointly-represented parties") consent to the Coconino County Attorney's Office representing all of them jointly, and acknowledge that they have all been advised of the potential for conflicts of interest, including the specific advantages and risks involved with joint representation, and potential consequences that would be created by future conflicts, if any should arise. For instance, these jointly-represented parties were instructed that although joint representation could yield a cost savings on attorneys' fees and also result in easier coordination, no one party's interests could be advocated above that of the others by the attorney. It was explained to all of the jointly-represented parties that this could result in less favorable terms for either one or another of them, because negotiations could not be conducted in a partisan manner with the assistance of counsel as between and amongst the jointly-represented parties. It was further explained to the jointly-represented parties that as amongst them only, joint representation would result in the loss of confidentiality as to each other with regard to the subject matter of the joint representation. It was further explained that if the joint representation should result in an irreconcilable conflict in the future, which either required or resulted in one or more of their number filing a lawsuit against one or more of the others with respect to the subject matter of the joint representation, or else resulted from another non-waivable conflict, then the Coconino County Attorney's Office would be required to withdraw from representing all parties involved with the irreconcilable and non-waivable conflict, and all such parties involved therewith would have to incur the expense of retaining new replacement counsel. The jointly-represented parties additionally acknowledge that they have been advised and are aware that the Coconino County Attorney does represent several fire districts, including the undersigned. The jointly-represented parties additionally acknowledge that they have the right to have independent counsel review this Agreement and/or the Coconino County Attorney's Office's joint representation in this matter, and all of the jointly-represented parties hereby acknowledge that they have consulted such counsel or have waived the right to consult such counsel. The jointly-represented parties further acknowledge

that they understand their rights, and notwithstanding this disclosure, do hereby confirm their waiver any conflict of interest that may arise by reason of the Coconino County Attorney's Office's representation of the undersigned in this matter, and consent to the joint representation of all of the jointly-represented parties by the Coconino County Attorney's Office.

#### 16. Signatures

Each party represents and warrants that all necessary approvals for this agreement have been obtained, and the persons whose signatures appear below have the authority necessary to execute this agreement on behalf of the parties indicated.

#### INTERGOVERNMENTAL AGREEMENT FOR Firefighter Mental Health Services SIGNATURE PAGE

IN WITNESS WHEREOF, the Parties each sign this Intergovernmental Agreement on a separate signature page. The signatories warrant that they have been duly authorized to bind the jurisdiction to the terms and conditions in this Agreement by formal approval of the jurisdiction's governing body.

| Party: Pinewood Fire District        |  |
|--------------------------------------|--|
| Name:                                |  |
| Title:<br>Attest:                    |  |
| Party: Highlands Fire District       |  |
| Name:                                |  |
| Title:                               |  |
| Attest:                              | Date of formal approval by governing body: |
| Party: Summit Fire and Medical Distr |  |
| Title:                               |  |
| Attest:                              |  |
| Attorney's Approval:                 |  |
| Name:                                |  |
| Title:                               |  |

## **Exhibit** A

Base Fees:

#### SUMMIT FIRE & MEDICAL DISTRICT

- Professional Wellness Check-ins (45/year at \$162/session) \$7,290
- Ongoing sessions (4.2/week for 51 weeks/year @ \$146/session) \$31,273
- 1/3 of training costs \$864

#### SUMMIT FIRE & MEDICAL DISTRICT TOTAL - \$39,427

#### SUMMIT FIRE & MEDICAL DISTRICT QUARTERLY - \$9,856.75

#### HIGHLANDS FIRE DISTRICT

- Professional Wellness Check-ins (26/year @ \$162/session) \$4,212
- Ongoing sessions (3.3/week for 51 weeks/year @ \$146/session) \$24,572
- 1/3 of training costs \$864

#### HIGHLANDS FIRE DISTRICT TOTAL - \$29,648

#### HIGHLANDS FIRE DISTRICT QUARTERLY - \$7,412

#### PINEWOOD FIRE DISTRICT

- Professional Wellness Check-ins (22/year @ \$162/session) \$3,564
- Ongoing sessions (2.5/week for 51 weeks/year @ \$146/session) \$18,615
- 1/3 of training costs \$864

#### PINEWOOD FIRE DISTRICT TOTAL - \$23,043

#### PINEWOOD FIRE DISTRICT QUARTERLY - \$5,760.75

#### <u>TOTAL for all 3 departments to pay into the agreement = \$23,029.50</u> <u>QUARTERLY/ \$92,118 ANNUALLY</u>