

## PUBLIC NOTICE REGULAR BOARD MEETING AGENDA

Wednesday, September 18, 2024 Station 32, 8905 Koch Field Road, Flagstaff AZ 6:00 pm

www. zoom.us / Meeting ID: 885 2281 1636 Passcode 432385

https://us02web.zoom.us/j/88522811636?pwd=dlVDTzJzOHRRZWthaGdnU0gyTWtKQT09

Pursuant to A.R.S. 38-431.01, notice is hereby given to the Board of Directors and the public that the Summit Fire District will hold a Regular Meeting open to the public. The Governing Board of Summit Fire & Medical District will meet in a Regular Session on Wednesday September 18, 2024, at 6:00 p.m. The meeting will be held in person and remotely through technological means (see above). The meeting room will be open to the public at 5:30pm. Members of the Governing Board will attend either in person or by technological means. The Board may vote to go into Executive Session on any agenda item, pursuant to ARS 38-431.03(A)(3) Discussion or consultation for legal advice with the county attorney or attorneys of the public body. *All items are set for possible action*.

- CALL TO ORDER
- 2. ROLL CALL OF BOARD MEMBERS / AFFIRMATION OF QUORUM
- 3. PLEDGE OF ALLEGIANCE

#### 4. CALL TO THE PUBLIC

The Chairman shall announce this portion of the District Board meeting as a Call to the Public which is for public input/comment, in accordance with A.R.S. §38-431.0(H). Those wishing to address the Board regarding an issue within the jurisdiction of this public body may do so by completing a Request to Comment Form and submitting it to the Staff in person. If attending via remote, comments are to be sent to Staff via chat options prior to the start of the meeting. Individuals addressing the Board are limited to two minutes for their comments but may submit written comments for the Board records. The Chairman will recognize each individual. The Governing Board cannot discuss or take legal action on any issues raised during the Public Forum unless they are agendized due to restrictions of the Open Meeting Laws.

- 5. **CONSENT AGENDA** Items on the consent agenda are of a routine nature or have been previously studied by the Governing Board. Items on the Consent agenda are intended to be acted upon in one motion unless the Board wishes to hear any of the items separately.
  - a. Discussion and Approval of the Regular Board Meeting Minutes of August 21, 2024
  - b. Approval of Reconciliations and Financial Reports for August 2024

- 6. **Current Events Summaries, Reports, and/or Correspondence** In accordance with A.R.S. 38-431.02(K), *the Board shall not propose, discuss, deliberate, or take legal action* on any matter in the following summaries:
  - a. Monthly Run Report On Duty Battalion Chief
  - b. Monthly Chief Updates Chief Gaillard, Chief Wilson, Chief Fennell, BC Oltrogge
  - c. Local 1505 Update Union Representative
  - d. Coconino County Update
- 7. **NEW BUSINESS / ACTION ITEMS Public Comment**: Public comment/input is welcomed after each agenda item of New Business/Action Items and Unfinished Business. Individual comments are limited to two minutes per individual and must pertain to the specific agenda item.
  - a. Review, discuss, and possible action on approval of American Tower cell contract.
- 8. **FIRE BOARD COMMENTS** Board Member comments are meant to inform and clarify. No action will be taken. Only Board Members can speak.

#### **ADJOURNMENT**

Posted on or before September 17, 2024, which is at least 24 hours prior to the Public Hearing. The complete packet of information from the Board meetings or portions thereof is available from the Administrative Office upon completion of a Public Records Request. The District Administrative Office is accessible to the handicapped. In compliance with the Americans with Disabilities Act (ADA), those with special needs, such as large-type face print or other reasonable accommodations may request those through the Summit Fire and Medical District Administrative Offices (928-526-9537) at least twenty-four hours before the meeting.



#### **BOARD MEETING MINUTES**

Wednesday, August 21, 2024

#### Station 32, 8905 Koch Field Road, Flagstaff AZ

• CALL TO ORDER

Board Chair Timney called the Regular Board Meeting to order at 6:00 pm.

ROLL CALL OF BOARD MEMBERS / AFFIRMATION OF QUORUM

Members Present: Chair Timney, Board Members Robb Faus, Rick Parker

Scott Walton, Jim Doskocil

Members Absent: none

Administration: DC Wilson, BC Palm, V Fennema, T Schieffer,

Via Zoom: C Robison-1505, Marilyn Ruggles

• Pledge of Allegiance

- CALL TO THE PUBLIC N/A
- CONSENT AGENDA
  - Discussion and Approval of the Regular Board Meeting Minutes of July 24, 2024
  - Approval of Reconciliations and Financial Reports for July 2024.

Board Member Rick Parker motioned to approve the minutes from the July 24<sup>th</sup> meeting, and the financial reports for July 2024. Motion was seconded by Robb Faus.

Vote Conducted. MOTION PASSED unanimously.

AYES: Walton, Timney, Parker, Faus, Doskocil

**NAYES: None** 

- Current Events Summaries, Reports, and/or Correspondence
  - a. Monthly Run Report

BC Palm reported:

- Run report for July 2024. Total of 123 calls, with 61 being emergent calls. Call distribution is as follows: District 31 had 21 calls, District 32 had 50, and District 37 had 5, and out of district was 30 calls.
- Avg response times: Sta# 31 at 5.96 min, #32 at 5.53 mins, #33 at 9.72, #36 at 11.94 mins. and #37 at 4.18, and Guardian at 12.99 min.
- o Benchmark Goal (90% under 10 mins): We were at 82.5%; 33 of 40 calls.
- o 3 staff starting Paramedic Class this week.
- Academy is doing hot drills- recruits doing a great job.

#### b. Monthly Chief Updates: DC Wilson, BC Palm for Fennell

BC Palm (for DC Fennell)

- 3 staff starting Paramedic Class this week.
- Academy is doing hot drills tomorrow- recruits doing a great job.
- Burn Permit process is updated on our website.
- CCSO did not get the interest from the public for the meeting that was planned for the Westside of our district, so it was not scheduled/held.

#### DC Wilson:

- Chief Gaillard and Fennell are both out of town.
- Just finished the external audit. Viv is now working on an internal audit. We are also going to have an outside person review our budget and capital plan to make sure we are on track.
- AP Triton will be here for interviews Sept 9-11. Check with Viv if you need to know when you are scheduled. Still on track to do a presentation to the board in Nov/Dec.
- We are doing a trial of allowing "2 people off" from Oct-Dec this year. We are finally going to be at full staffing after this academy, so this will allow for more people to use their accrued leave.
- T. Harper is going to start managing our "Facilities" program. (maintenance, repairs, etc.)

#### Labor 1505: Casey Robinson

- Reiterated the 2 person off/day as a huge morale booster.
- Employee out with cancer diagnosis. PFFA and 100 Club will provide some funding to him to help with medical expenses.

#### NEW BUSINESS / ACTION ITEMS

a. Approval to spend up to \$50k of budgeted funds to repair the driveway at Station #37 pending bids from contractors.

Motion to approve was made by Board Member Walton, seconded by Board Member Parker. Vote Conducted. MOTION PAST ALL IN FAVOR

AYES: Timney, Walton, Parker, Faus, Doskocil

b. Approval to post the Board Vacancy for a 2-week period; then schedule interviews with qualified candidates. (per Fire Board Handbook)

Motion to approve was made by Board Member Faus, seconded by Board Member Parker.

**Vote Conducted. MOTION PAST ALL IN FAVOR** 

AYES: Timney, Walton, Parker, Faus, Doskocil

#### • Fire Board Comments:

Thank all admin for their hard work as always.

• ADJOURNMENT: Board Meeting adjourned at 7:13 pm

Motion to adjourn by Board Member Parker, seconded by Board Member Faus.

**Vote Conducted. MOTION PAST ALL IN FAVOR** 

AYES: Timney, Parker, Walton, Faus, Doskocil

Respectfully submitted by:

Robb Faus, Board Clerk

#### **Summit Fire & Medical District**

#### **Account Balances**

Registered Balance	July 2024	Aug 2024	Sept 2024	Oct 2024	Nov 2024	Dec 2024	Jan 2025	Feb 2025	Mar 2025	Apr 2025	May 2025	June 2025
	•		3ept 2024	UCL 2024	NOV 2024	Dec 2024	Jan 2025	reb 2025	IVIAI ZUZS	Apr 2025	IVIAY ZUZS	June 2025
<b>Budget Stabilization</b>	\$2,621,004.43	\$2,212,805.86										
OWA	\$206,544.54	\$235,968.53										
Petty Cash	\$1,903.94	\$2,084.69										
Capital	\$120,044.52	\$120,171.16										
Westside Capital	\$438,719.52	\$439,137.57										
Emergency	\$269,075.35	\$269,331.75										
Debt Services / GO	\$12,593.23	\$13,076.01										
Contingency / COP	\$1,777,204.90	\$1,777,204.90										
TOTAL	\$5,447,090.43	\$5,069,780.47	\$0.00	\$0.00	\$0.00	\$0.00	\$0.00	\$0.00	\$0.00	\$0.00	\$0.00	\$0.00

ACTUALS	YTD actuals	YTD Budgeted	Over / Under	% of Budget
Revenue	\$182,580.09	\$319,221.26	-\$136,641.17	57%
Expenses	\$1,118,387.56	\$803,187.05	\$315,200.51	139%
Net Income	-\$935,807.47	-\$483,965.79	-\$451,841.68	193%

### **Summit Fire District** Profit & Loss Budget vs. Actual August 1 - 30, 2024

	Aug 1 - 30, 24	Budget	\$ Over Budget	% of Budget
Ordinary Income/Expense				
Income				
1100 TAX REVENUE				
1101 Property Tax	10,605.66	15,927.13	-5,321.47	66.59%
1102 FDAT	976.04	1,179.24	-203.20	82.77%
1103 Delinquent Property Tax	1,561.60	185.77	1,375.83	840.61%
Total 1100 TAX REVENUE	13,143.30	17,292.14	-4,148.84	76.01%
1200 GRANTS				
1210 Other Grants	0.00	44,354.84	-44,354.84	0.0%
Total 1200 GRANTS	0.00	44,354.84	-44,354.84	0.0%
1300 MISC INCOME				
1301 OWA Income	39,973.08	76,612.92	-36,639.84	52.18%
1302 Interest	3,762.90	8,353.91	-4,591.01	45.04%
1303 Donations	100.00	0.00	100.00	100.0%
1304 Contracts with Towers	4,477.11	3,275.31	1,201.80	136.69%
1305 Out of District Calls	0.00	144.68	-144.68	0.0%
1308 Service Subscriptions	1,812.22	1,451.61	360.61	124.84%
1310 Misc. Income	0.00	322.58	-322.58	0.0%
1311 Maint Facility Income	5,194.93	2,227.16	2,967.77	233.25%
1312 Community Room Renta	100.00	145.16	-45.16	68.89%
1314 Insurance Proceed Incom	r 1,100.00	0.00	1,100.00	100.0%
Total 1300 MISC INCOME	56,520.24	92,533.33	-36,013.09	61.08%
1313 Gain on Sale - Audit Adjus	37,100.00	0.00	37,100.00	100.0%
Total Income	106,763.54	154,180.31	-47,416.77	69.25%
Gross Profit	106,763.54	154,180.31	-47,416.77	69.25%
Expense				
2000 PERSONNEL SALARIES				
2009 Acting Pay				
2009 .1 Acting Pay BC	144.00	0.00	144.00	100.0%
2009. 2 Acting Captain	543.00	278.71	264.29	194.83%
2009.3 Acting Engineer	612.00	165.48	446.52	369.83%
Total 2009 Acting Pay	1,299.00	444.19	854.81	292.44%
2033 OWA OT	11,555.98	0.00	11,555.98	100.0%
2036 OWA Single Resource O	7,872.46	3,321.29	4,551.17	237.03%
2070 Battalion Chief	25,873.60	21,701.31	4,172.29	119.23%
2071 Administrative Officer	7,538.07	5,531.96	2,006.11	136.26%
2072 Admin Assistant II	5,804.31	4,239.34	1,564.97	136.92%
2073 EVT Mechanic III	7,178.30	5,470.82	1,707.48	131.21%
2073.2 EVT Mechanic II	6,824.76	5,201.37	1,623.39	131.21%
2075 Captains	74,094.49	59,242.74	14,851.75	125.07%
2076 Engineer	57,369.55	36,774.19	20,595.36	156.01%
2077 Firefighters	79,628.64	62,544.19	17,084.45	127.32%
	-,	,	,	

August 1 - 30, 2024

	Aug 1 - 30, 24	Budget	\$ Over Budget	% of Budget
2080 Mileage	11.46	0.00	11.46	100.0%
2081 FLSA	7,448.30	5,775.10	1,673.20	128.97%
2082 Overtime	42,706.78	40,352.01	2,354.77	105.84%
2083 Vacation Leave	17,242.37	11,706.15	5,536.22	147.29%
2084 Sick Leave	9,757.50	6,269.67	3,487.83	155.63%
2088 Holiday Pay	0.00	284.52	-284.52	0.0%
Total 2000 PERSONNEL SALARIES	362,205.57	268,858.85	93,346.72	134.72%
2200 PENSION				
2201 NationW Hybrid Tier 3 FD	3,512.39	1,281.45	2,230.94	274.1%
2202 NationW - Tier 2 FD	296.32	222.24	74.08	133.33%
2206 PSPRS - Tier 1 FD	16,974.64	15,121.39	1,853.25	112.26%
2207 PSPRS - Hybrid Tier 3FD	-175.92	0.00	-175.92	100.0%
2208 PSPRS - Tier 1A & 2 FD	1,336.42	1,097.11	239.31	121.81%
2210.2 PSPRS - DB Tier 3	10,446.49	8,739.34	1,707.15	119.53%
2215 ASRS	3,429.99	2,247.37	1,182.62	152.62%
2200 PENSION - Other	1,750.00	1,548.39	201.61	113.02%
Total 2200 PENSION	37,570.33	30,257.29	7,313.04	124.17%
2300 PAYROLL EXPENSES				
2303 Social Security	2,182.39	1,723.16	459.23	126.65%
2304 Medicare	5,055.53	3,953.01	1,102.52	127.89%
2305 Direct Deposit	-82,509.25	0.00	-82,509.25	100.0%
Total 2300 PAYROLL EXPENSES	-75,271.33	5,676.17	-80,947.50	-1,326.09%
2400 PERSONNEL INSURANCE				
2401 Medical Insurance	33,254.10	28,412.13	4,841.97	117.04%
2402 Dental Insurance	1,812.33	1,520.71	291.62	119.18%
2404 Life Insurance	472.68	422.25	50.43	111.94%
2405 Vision Insurance	304.20	271.74	32.46	111.95%
Total 2400 PERSONNEL INSURAN	35,843.31	30,626.83	5,216.48	117.03%
2500 CONTRACTUALS				
2503 Broker Fees Medical Ins				
2503.2 Cancer Screening	391.49	0.00	391.49	100.0%
2503 Broker Fees Medica	780.00	0.00	780.00	100.0%
Total 2503 Broker Fees Medic	1,171.49	0.00	1,171.49	100.0%
2510 FLAGIT Contract Service	4,326.30	2,022.58	2,303.72	213.9%
2511 Software Contracts				
2511.4 Misc. Software	524.06	507.03	17.03	103.36%
2511.9 ESO Software	0.00	420.89	-420.89	0.0%
2511 Software Contracts	1,171.00	2,309.84	-1,138.84	50.7%
<b>Total 2511 Software Contracts</b>	1,695.06	3,237.76	-1,542.70	52.35%
2514 Bld & Vehicle Insurance	20,739.00	0.00	20,739.00	100.0%
2515 IGA Services				
2515.3 Training Coordinate	0.00	21,446.66	-21,446.66	0.0%

### **Summit Fire District** Profit & Loss Budget vs. Actual August 1 - 30, 2024

	Aug 1 - 30, 24	Budget	\$ Over Budget	% of Budget
Total 2515 IGA Services	0.00	21,446.66	-21,446.66	0.0%
2517 EMS Fees & Maint Agree	650.00	0.00	650.00	100.0%
2519 Memberships & Subscrip	tion			
2519.5 Other (Feasability S	0.00	1,935.48	-1,935.48	0.0%
Total 2519 Memberships & Sul	0.00	1,935.48	-1,935.48	0.0%
Total 2500 CONTRACTUALS	28,581.85	28,642.48	-60.63	99.79%
3000 FLEET SERVICES				
3010 Shop Uniforms	608.80	509.64	99.16	119.46%
3020 Parts for SFMD Vehicles	3,787.51	14,937.78	-11,150.27	25.36%
3025 Shop Outside Customer	9,597.78	0.00	9,597.78	100.0%
3030 EVT Tool Allowance	249.99	161.28	88.71	155.0%
Total 3000 FLEET SERVICES	14,244.08	15,608.70	-1,364.62	91.26%
3100 EQUIPMENT				
3110 Apparatus Equipment				
3110.2 Ladder Testing	0.00	580.63	-580.63	0.0%
3110 Apparatus Equipmer	0.00	1,532.25	-1,532.25	0.0%
Total 3110 Apparatus Equipme	0.00	2,112.88	-2,112.88	0.0%
3115 Communication-Radios	0.00	122.20	-122.20	0.0%
3120 SCBA	5.95	0.00	5.95	100.0%
Total 3100 EQUIPMENT	5.95	2,235.08	-2,229.13	0.27%
3200 SUPPLIES				
3210 EMS Program	706.31	991.59	-285.28	71.23%
3212 PPE Program	31,593.31	352.05	31,241.26	8,974.1%
3215 Training Supplies	0.00	3,465.27	-3,465.27	0.0%
3220 Office Supplies	790.64	662.90	127.74	119.27%
3225 BLD/Land Maint.	6,812.82	2,620.96	4,191.86	259.94%
3227 Procurement	955.44	967.74	-12.30	98.73%
3235 PIO / Pub ED	99.93	193.55	-93.62	51.63%
3241 Honor Guard	0.00	580.65	-580.65	0.0%
Total 3200 SUPPLIES	40,958.45	9,834.71	31,123.74	416.47%
3300 UNIFORMS				
3310 Uniforms - SFMD	1,568.14	4,008.10	-2,439.96	39.12%
3325 PPE	1,811.96	0.00	1,811.96	100.0%
3330 - Station Boots	-364.00	0.00	-364.00	100.0%
Total 3300 UNIFORMS	3,016.10	4,008.10	-992.00	75.25%
3400 FITNESS-HEALTH & SAFETY				
3401 Fitness	0.00	1,569.84	-1,569.84	0.0%
3405 Health & Safety				
3405.2 Staff Counseling	9,856.75	130.65	9,726.10	7,544.39%
3405.3 Stress Test	85.00	0.00	85.00	100.0%
3405.4 New Hire Physicals	255.00	1,337.42	-1,082.42	19.07%
Total 3405 Health & Safety	10,196.75	1,468.07	8,728.68	694.57%

August 1 - 30, 2024

	Aug 1 - 30, 24	Budget	\$ Over Budget	% of Budget
Total 3400 FITNESS-HEALTH & SA	10,196.75	3,037.91	7,158.84	335.65%
3500 Wildland SFMD				
3501 New Equipment-Uniform	n 0.00	882.66	-882.66	0.0%
Total 3500 Wildland SFMD	0.00	882.66	-882.66	0.0%
4000 UTILITIES				
4005 Fuel for Apparatus	2,485.10	4,440.45	-1,955.35	55.97%
4010 Electric	2,786.48	2,258.06	528.42	123.4%
4015 Gas / Propane	125.41	483.87	-358.46	25.92%
4020 Water	1,325.12	1,381.15	-56.03	95.94%
4025 Phones / Internet / TV	2,743.68	4,469.55	-1,725.87	61.39%
4030 Trash Pickup	706.06	0.00	706.06	100.0%
4050 Radio Site Rental Elden	463.38	338.71	124.67	136.81%
Total 4000 UTILITIES	10,635.23	13,371.79	-2,736.56	79.54%
4100 Training and Travel				
4105 Training Registration	205.05	0.00	205.05	100.0%
4115 Food	138.00	171.93	-33.93	80.27%
4125 Travel Fuel Rentals Air	-30.75	161.61	-192.36	-19.03%
Total 4100 Training and Travel	312.30	333.54	-21.24	93.63%
4200 OWA Expenses				
4230 OWA Exp.	5,226.44	0.00	5,226.44	100.0%
Total 4200 OWA Expenses	5,226.44	0.00	5,226.44	100.0%
5000 CAPITAL				
5010 Vehicle/Equip Payments	67,819.92	0.00	67,819.92	100.0%
Total 5000 CAPITAL	67,819.92	0.00	67,819.92	100.0%
Total Expense	541,344.95	413,374.11	127,970.84	130.96%
Net Ordinary Income	-434,581.41	-259,193.80	-175,387.61	167.67%
Net Income	-434,581.41	-259,193.80	-175,387.61	167.67%

Name		Jul 1 - Aug 30, 24	Budget	\$ Over Budget	% of Budget
Income	Ordinary Income/Expense			*	
1100 TAX REVENUE					
1102 FDAT					
1102 FDAT	1101 Property Tax	27.608.53	39.139.67	-11.531.14	70.54%
1103 Delinquent Property Tax   1,694.79   185.77   1,509.02   912.31%   Total 1100 TAX REVENUE   31,870.46   43,532.31   -11,661.85   73.21%   1200 GRANTS   0.00   90,188.21   -90,188.21   0.0%   Total 1200 GRANTS   0.00   90,188.21   -90,188.21   0.0%   1300 MISC INCOME   1301 OWA Income   78,055.80   155,779.60   -77,723.80   50.11%   1302 Interest   3,762.90   16,986.28   -13,223.38   22.15%   1303 Donations   100.00   0.00   100.00   100.00%   1304 Contracts with Towers   7,860.00   6,659.80   1,202.20   118.05%   1305 Out of District Calls   0.00   294.18   -294.18   0.0%   1308 Service Subscriptions   1,812.22   1,451.61   360.61   124.84%   1310 Misc. Income   0.00   655.95   -655.95   0.0%   1311 Maint Facility Income   19,966.71   3,478.16   16,488.55   574.06%   1312 Community Room Rental   450.00   195.16   254.42   230.58%   1313 Gain on Sale - Audit Adjus   37,100.00   0.00   37,100.00   100.0%   Total 1300 MISC INCOME   113,609.63   185,500.74   -71,891.11   612.5%   1313 Gain on Sale - Audit Adjus   37,100.00   0.00   37,100.00   100.0%   Total Income   182,580.09   319,221.26   -136,641.17   57.2%   Gross Profit   182,580.09   319,221.26   -136,641.17   57.2%   Gross Profit   2009.2 Acting Pay   2009.3 Acting Pay   2009.3 Acting Engineer   1,221.50   616.98   704.52   214.19%   2033 OWA OT   12,692.46   0.00   12,692.46   100.0%   2034 OWA Eng Boss   660.00   0.00   660.00   100.0%   2034 OWA Eng Boss   660.00   0.00   670.00   100.0%   2034 OWA Eng Boss   660.00		•	•	·	
Total 1100 TAX REVENUE         31,870.46         43,532.31         -11,661.85         73.21%           1200 GRANTS         0.00         90,188.21         -90,188.21         0.0%           Total 1200 GRANTS         0.00         90,188.21         -90,188.21         0.0%           1300 MISC INCOME         1301 OWA Income         78,055.80         155,779.60         -77,723.80         50,11%           1302 Interest         3,762.90         16,986.28         -13,223.38         22,15%           1303 Donations         100.00         0.00         100.00         100.00           1304 Contracts with Towers         7,862.00         6,659.80         1,202.20         118.05%           1305 Out of District Calls         0.00         294.18         -294.18         0.0%           1305 Out of District Calls         0.00         294.18         -294.18         0.0%           1310 Misc. Income         0.00         655.95         -655.95         0.0%           1312 Community Room Rental         450.00         195.16         254.84         230.58%           1314 Insurance Proceed Income         113,609.63         185,500.74         -71,891.11         61.25%           1313 Gain on Sale - Audit Adjus         37,100.00         0.00         37,000.0	1103 Delinquent Property Tax	·		·	912.31%
1200 GRANTS   1210 Other Grants   0.00   90,188.21   -90,188.21   0.0%		31,870.46	43,532.31	-11,661.85	73.21%
Total 1200 GRANTS   0.00   90,188.21   -90,188.21   0.0%   1300 MISC INCOME   1301 OWA Income   78,055.80   155,779.60   -77,723.80   50.11%   1302 Interest   3,762.90   16,986.28   -13,223.38   22.15%   1303 Donations   100.00   0.00   100.00   100.0%   1304 Contracts with Towers   7,862.00   6,659.80   1,202.20   118.05%   1305 Out of District Calls   0.00   294.18   -294.18   0.0%   1308 Service Subscriptions   1,812.22   1,451.61   360.61   124.84%   1310 Misc. Income   0.00   655.95   -655.95   0.0%   1311 Maint Facility Income   19,966.71   3,478.16   16,488.55   574.06%   1312 Community Room Rental   450.00   195.16   254.84   230.58%   1314 Insurance Proceed Income   1,600.00   0.00   1,600.00   100.0%   100.0%   1313 Gain on Sale - Audit Adjus   37,100.00   0.00   37,100.00   100.0%	1200 GRANTS	,	•	,	
1300 MISC INCOME   1301 OWA Income   78,055.80   155,779.60   -77,723.80   50.11%   1302 Interest   3,762.90   16,986.28   -13,223.38   22.15%   1303 Donations   100.00   0.00   100.00   100.00%   1304 Contracts with Towers   7,862.00   6,659.80   1,202.20   118,05%   1305 Out of District Calls   0.00   294.18   -294.18   0.0%   1308 Service Subscriptions   1,812.22   1,451.61   360.61   124,84%   1310 Misc. Income   0.00   655.95   -655.95   0.0%   1311 Maint Facility Income   19,966.71   3,478.16   16,488.55   574.06%   1312 Community Room Rental   450.00   195.16   254.84   230.58%   1314 Insurance Proceed Income   1,600.00   0.00   1,600.00   100.0%   1313 Gain on Sale - Audit Adjus   37,100.00   0.00   37,100.00   100.0%   1	1210 Other Grants	0.00	90,188.21	-90,188.21	0.0%
1300 MISC INCOME   1301 OWA Income   78,055.80   155,779.60   -77,723.80   50.11%   1302 Interest   3,762.90   16,986.28   -13,223.38   22.15%   1303 Donations   100.00   0.00   100.00   100.00%   1304 Contracts with Towers   7,862.00   6,659.80   1,202.20   118.05%   1305 Out of District Calls   0.00   294.18   -294.18   0.0%   1308 Service Subscriptions   1,812.22   1,451.61   360.61   124.84%   1310 Misc. Income   0.00   655.95   -655.95   0.0%   1311 Maint Facility Income   19,966.71   3,478.16   16,488.55   574.06%   1312 Community Room Rental   450.00   195.16   254.84   230.58%   1314 Insurance Proceed Income   1,600.00   0.00   1,600.00   100.0%   1313 Gain on Sale - Audit Adjus   37,100.00   0.00   37,100.00   100.0%   Total Income   182,580.09   319,221.26   -136,641.17   57.2%   Gross Profit   182,580.09   319,221.26   -136,641.17   57.2%   1209 Acting Pay   2009 : 1 Acting Pay BC   696.00   15.43   680.57   4,510.69%   2009 2.3 Acting Engineer   1,321.50   616.98   704.52   214.19%   704.52   203.3 OWA OT   12,692.46   0.00   12,692.46   100.0%   2034 OWA Eng Boss   560.00   0.00   560.00   100.0%   2037 Admin Assistant II   8,416.25   8,619.99   -203.74   97.64%   2073 Admin Assistant II   8,416.25   8,619.99   -203.74   97.64%   2073 EVT Mechanic III   11,275.69   10,576.12   699.57   106.62%   2075 Captains   118,218.72   120,460.24   -2,241.52   98.14%   2075 Captains   118,218.72   20,460.24   -2,241.52   98.14%   2	Total 1200 GRANTS	0.00	90,188.21	-90,188.21	0.0%
1302 Interest   3,762.90   16,986.28   -13,223.38   22.15%     1303 Donations   100.00   0.00   100.00   100.0%     1304 Contracts with Towers   7,862.00   6,659.80   1,202.20   118.05%     1305 Out of District Calls   0.00   294.18   -294.18   0.0%     1308 Service Subscriptions   1,812.22   1,451.61   360.61   124.84%     1310 Misc. Income   0.00   655.95   -655.95   0.0%     1311 Maint Facility Income   19,966.71   3,478.16   16,488.55   574.06%     1312 Community Room Rental   450.00   195.16   254.84   230.58%     1314 Insurance Proceed Income   1,600.00   0.00   1,600.00   100.0%     Total 1300 MISC INCOME   113,609.63   185,500.74   -71,891.11   61.25%     1313 Gain on Sale - Audit Adjus   37,100.00   0.00   37,100.00   100.0%     Total Income   182,580.09   319,221.26   -136,641.17   57.2%     Gross Profit   182,580.09   319,221.26   -136,641.17   57.2%     Expense   2009 PERSONNEL SALARIES   2009 Acting Pay   2009.1 Acting Pay BC   696.00   15.43   680.57   4,510.69%     2009.2 Acting Captain   1,247.00   290.00   957.00   430.0%     2009.3 Acting Engineer   1,321.50   616.98   704.52   214.19%     Total 2009 Acting Pay   3,264.50   922.41   2,342.09   353.91%     2033 OWA OT   12,692.46   0.00   12,692.46   100.0%     2034 OWA Eng Boss   560.00   0.00   560.00   100.0%     2036 OWA Single Resource OT   8,667.34   3,321.29   4,746.05   242.9%   2077 Battalion Chief   39,805.98   44,126.00   -4,320.02   90.21%   2071 Administrative Officer   12,437.82   11,248.32   1,189.50   110.58%   2072 Admin Assistant II   8,416.25   8,619.99   -203.74   97.64%   2073 EVT Mechanic III   11,859.80   11,124.00   735.80   106.62%   2075 Captains   118,218.72   120,460.24   -2,241.52   98.14%	1300 MISC INCOME		•	,	
1303 Donations         100.00         0.00         100.00         100.00           1304 Contracts with Towers         7,862.00         6,659.80         1,202.20         118.05%           1305 Out of District Calls         0.00         294.18         -294.18         0.0%           1308 Service Subscriptions         1,812.22         1,451.61         360.61         124.84%           1310 Misc. Income         0.00         655.95         -655.95         0.0%           1311 Maint Facility Income         19,966.71         3,478.16         16,488.55         574.06%           1312 Community Room Rental         450.00         195.16         254.84         230.58%           1314 Insurance Proceed Income         1,600.00         0.00         1,600.00         100.0%           Total 1300 MISC INCOME         113,609.63         185,500.74         -71,891.11         61.25%           1313 Gain on Sale - Audit Adjus         37,100.00         0.00         37,100.00         100.0%           Total Income         182,580.09         319,221.26         -136,641.17         57.2%           Gross Profit         182,580.09         319,221.26         -136,641.17         57.2%           Expense         2009 Acting Pay         696.00         15.43 <td< th=""><th>1301 OWA Income</th><th>78,055.80</th><th>155,779.60</th><th>-77,723.80</th><th>50.11%</th></td<>	1301 OWA Income	78,055.80	155,779.60	-77,723.80	50.11%
1304 Contracts with Towers         7,862.00         6,659.80         1,202.20         118.05%           1305 Out of District Calls         0.00         294.18         -294.18         0.0%           1308 Service Subscriptions         1,812.22         1,451.61         360.61         124.84%           1310 Misc. Income         0.00         655.95         -655.95         0.0%           1311 Maint Facility Income         19,966.71         3,478.16         16,488.55         574.06%           1312 Community Room Rental         450.00         195.16         254.84         230.58%           1314 Insurance Proceed Income         1,600.00         0.00         1,600.00         100.0%           Total 1300 MISC INCOME         113,609.63         185,500.74         -71,891.11         61.25%           1313 Gain on Sale - Audit Adjus         37,100.00         0.00         37,100.00         100.0%           Total Income         182,580.09         319,221.26         -136,641.17         57.2%           Gross Profit         182,580.09         319,221.26         -136,641.17         57.2%           Expense         2009 Acting Pay         696.00         15.43         680.57         4,510.69%           2099 Acting Pay         696.00         15.43	1302 Interest	3,762.90	16,986.28	-13,223.38	22.15%
1305 Out of District Calls         0.00         294.18         -294.18         0.0%           1308 Service Subscriptions         1,812.22         1,451.61         360.61         124.84%           1310 Misc. Income         0.00         655.95         -655.95         0.0%           1311 Maint Facility Income         19,966.71         3,478.16         16,488.55         574.06%           1312 Community Room Rental         450.00         195.16         254.84         230.58%           1314 Insurance Proceed Income         1,600.00         0.00         1,600.00         100.0%           Total 1300 MISC INCOME         113,609.63         185,500.74         -71,891.11         61.25%           1313 Gain on Sale - Audit Adjus         37,100.00         0.00         37,100.00         100.0%           Total Income         182,580.09         319,221.26         -136,641.17         57.2%           Gross Profit         182,580.09         319,221.26         -136,641.17         57.2%           Expense         2009 Acting Pay         696.00         15.43         680.57         4,510.69%           2099 Acting Pay         696.00         15.43         680.57         4,510.69%           2099 Acting Pay         3,264.50         922.41         2,342.0	1303 Donations	100.00	0.00	100.00	100.0%
1308 Service Subscriptions         1,812.22         1,451.61         360.61         124.84%           1310 Misc. Income         0.00         655.95         -655.95         0.0%           1311 Maint Facility Income         19,966.71         3,478.16         16,488.55         574.06%           1312 Community Room Rental         450.00         195.16         254.84         230.58%           1314 Insurance Proceed Income         1,600.00         0.00         1,600.00         100.0%           Total 1300 MISC INCOME         113,609.63         185,500.74         -71,891.11         61.25%           1313 Gain on Sale - Audit Adjus         37,100.00         0.00         37,100.00         100.0%           Total Income         182,580.09         319,221.26         -136,641.17         57.2%           Gross Profit         182,580.09         319,221.26         -136,641.17         57.2%           Expense         2009 Acting Pay         2009.20         957.00         430.0%           2009.2 Acting Captain         1,247.00         290.00         957.00         430.0%           2009.3 Acting Engineer         1,321.50         616.98         704.52         214.19%           Total 2009 Acting Pay         3,264.50         922.41         2,342.09	1304 Contracts with Towers	7,862.00	6,659.80	1,202.20	118.05%
1310 Misc. Income         0.00         655.95         -655.95         0.0%           1311 Maint Facility Income         19,966.71         3,478.16         16,488.55         574.06%           1312 Community Room Rental         450.00         195.16         254.84         230.58%           1314 Insurance Proceed Income         1,600.00         0.00         1,600.00         100.0%           Total 1300 MISC INCOME         113,609.63         185,500.74         -71,891.11         61.25%           1313 Gain on Sale - Audit Adjus         37,100.00         0.00         37,100.00         100.0%           Total Income         182,580.09         319,221.26         -136,641.17         57.2%           Gross Profit         182,580.09         319,221.26         -136,641.17         57.2%           Expense         2009 PERSONNEL SALARIES         2009 Acting Pay         4,510.69%         4,510.69%           2009 Acting Pay         2009 Acting Captain         1,247.00         290.00         957.00         430.0%           2009.3 Acting Engineer         1,321.50         616.98         704.52         214.19%           Total 2009 Acting Pay         3,264.50         922.41         2,342.09         353.91%           2033 OWA OT         12,692.46         0.0	1305 Out of District Calls	0.00	294.18	-294.18	0.0%
1311 Maint Facility Income         19,966.71         3,478.16         16,488.55         574.06%           1312 Community Room Rental         450.00         195.16         254.84         230.58%           1314 Insurance Proceed Income         1,600.00         0.00         1,600.00         100.0%           Total 1300 MISC INCOME         113,609.63         185,500.74         -71,891.11         61.25%           1313 Gain on Sale - Audit Adjus         37,100.00         0.00         37,100.00         100.0%           Total Income         182,580.09         319,221.26         -136,641.17         57.2%           Gross Profit         182,580.09         319,221.26         -136,641.17         57.2%           Expense         2009 PERSONNEL SALARIES         2009 Acting Pay         2009 .1 Acting Pay BC         696.00         15.43         680.57         4,510.69%           2009 .2 Acting Captain         1,247.00         290.00         957.00         430.0%           2009 .2 Acting Engineer         1,321.50         616.98         704.52         214.19%           Total 2009 Acting Pay         3,264.50         922.41         2,342.09         353.91%           2033 OWA OT         12,692.46         0.00         12,692.46         100.0%           2034	1308 Service Subscriptions	1,812.22	1,451.61	360.61	124.84%
1312 Community Room Rental         450.00         195.16         254.84         230.58%           1314 Insurance Proceed Income         1,600.00         0.00         1,600.00         1000.0%           Total 1300 MISC INCOME         113,609.63         185,500.74         -71,891.11         61.25%           1313 Gain on Sale - Audit Adjus         37,100.00         0.00         37,100.00         100.0%           Total Income         182,580.09         319,221.26         -136,641.17         57.2%           Gross Profit         182,580.09         319,221.26         -136,641.17         57.2%           Expense         2009 Acting Pay           2009 2 Acting Pay         696.00         15.43         680.57         4,510.69%           2009.2 Acting Captain         1,247.00         290.00         957.00         430.0%           2009.3 Acting Engineer         1,321.50         616.98         704.52         214.19%           Total 2009 Acting Pay         3,264.50         922.41         2,342.09         353.91%           2033 OWA OT         12,692.46         0.00         12,692.46         100.0%           2034 OWA Eng Boss         560.00         0.00         560.00         100.0%           2070 Battalion Chief         3	1310 Misc. Income	0.00	655.95	-655.95	0.0%
1314 Insurance Proceed Income         1,600.00         0.00         1,600.00         100.0%           Total 1300 MISC INCOME         113,609.63         185,500.74         -71,891.11         61.25%           1313 Gain on Sale - Audit Adjus         37,100.00         0.00         37,100.00         100.0%           Total Income         182,580.09         319,221.26         -136,641.17         57.2%           Gross Profit         182,580.09         319,221.26         -136,641.17         57.2%           Expense         2009 PERSONNEL SALARIES         2009 Acting Pay         2009.2         40.00         15.43         680.57         4,510.69%           2009.2 Acting Captain         1,247.00         290.00         957.00         430.0%           2009.3 Acting Engineer         1,321.50         616.98         704.52         214.19%           Total 2009 Acting Pay         3,264.50         922.41         2,342.09         353.91%           2033 OWA OT         12,692.46         0.00         12,692.46         100.0%           2034 OWA Eng Boss         560.00         0.00         560.00         100.0%           2036 OWA Single Resource OT         8,067.34         3,321.29         4,746.05         242.9%           2071 Administrative Officer	1311 Maint Facility Income	19,966.71	3,478.16	16,488.55	574.06%
Total 1300 MISC INCOME         113,609.63         185,500.74         -71,891.11         61.25%           1313 Gain on Sale - Audit Adjus         37,100.00         0.00         37,100.00         100.0%           Total Income         182,580.09         319,221.26         -136,641.17         57.2%           Gross Profit         182,580.09         319,221.26         -136,641.17         57.2%           Expense         2009 PERSONNEL SALARIES         2009 Acting Pay         2009 Acting Pay         4,510.69%           2009 Acting Pay         696.00         15.43         680.57         4,510.69%           2009.2 Acting Captain         1,247.00         290.00         957.00         430.0%           2009.3 Acting Engineer         1,321.50         616.98         704.52         214.19%           Total 2009 Acting Pay         3,264.50         922.41         2,342.09         353.91%           2033 OWA OT         12,692.46         0.00         12,692.46         100.0%           2034 OWA Eng Boss         560.00         0.00         560.00         100.0%           2036 OWA Single Resource OT         8,067.34         3,321.29         4,746.05         242.9%           2071 Administrative Officer         12,437.82         11,248.32         1,189.50 <th>1312 Community Room Rental</th> <th>450.00</th> <th>195.16</th> <th>254.84</th> <th>230.58%</th>	1312 Community Room Rental	450.00	195.16	254.84	230.58%
1313 Gain on Sale - Audit Adjus         37,100.00         0.00         37,100.00         100.0%           Total Income         182,580.09         319,221.26         -136,641.17         57.2%           Gross Profit         182,580.09         319,221.26         -136,641.17         57.2%           Expense         2000 PERSONNEL SALARIES         2009 Acting Pay         4,510.69%         2009.2 Acting Captain         1,247.00         290.00         957.00         430.0%           2009.2 Acting Engineer         1,321.50         616.98         704.52         214.19%           Total 2009 Acting Pay         3,264.50         922.41         2,342.09         353.91%           2033 OWA OT         12,692.46         0.00         12,692.46         100.0%           2034 OWA Eng Boss         560.00         0.00         560.00         100.0%           2036 OWA Single Resource OT         8,067.34         3,321.29         4,746.05         242.9%           2070 Battalion Chief         39,805.98         44,126.00         -4,320.02         90.21%           2071 Administrative Officer         12,437.82         11,248.32         1,189.50         110.58%           2073 EVT Mechanic II         11,859.80         111,124.00         735.80         106.62%	1314 Insurance Proceed Income	1,600.00	0.00	1,600.00	100.0%
Total Income         182,580.09         319,221.26         -136,641.17         57.2%           Gross Profit         182,580.09         319,221.26         -136,641.17         57.2%           Expense         2000 PERSONNEL SALARIES           2009 Acting Pay         696.00         15.43         680.57         4,510.69%           2009.2 Acting Captain         1,247.00         290.00         957.00         430.0%           2009.3 Acting Engineer         1,321.50         616.98         704.52         214.19%           Total 2009 Acting Pay         3,264.50         922.41         2,342.09         353.91%           2033 OWA OT         12,692.46         0.00         12,692.46         100.0%           2034 OWA Eng Boss         560.00         0.00         560.00         100.0%           2036 OWA Single Resource OT         8,067.34         3,321.29         4,746.05         242.9%           2070 Battalion Chief         39,805.98         44,126.00         -4,320.02         90.21%           2071 Administrative Officer         12,437.82         11,248.32         1,189.50         110.58%           2072 Admin Assistant II         8,416.25         8,619.99         -203.74         97.64%           2073 EVT Mechanic II         <	Total 1300 MISC INCOME	113,609.63	185,500.74	-71,891.11	61.25%
Gross Profit         182,580.09         319,221.26         -136,641.17         57.2%           Expense         2000 PERSONNEL SALARIES         2009 Acting Pay         696.00         15.43         680.57         4,510.69%           2009. 2 Acting Pay BC         696.00         15.43         680.57         4,510.69%           2009. 3 Acting Engineer         1,247.00         290.00         957.00         430.0%           2009. 3 Acting Engineer         1,321.50         616.98         704.52         214.19%           Total 2009 Acting Pay         3,264.50         922.41         2,342.09         353.91%           2033 OWA OT         12,692.46         0.00         12,692.46         100.0%           2034 OWA Eng Boss         560.00         0.00         560.00         100.0%           2036 OWA Single Resource OT         8,067.34         3,321.29         4,746.05         242.9%           2070 Battalion Chief         39,805.98         44,126.00         -4,320.02         90.21%           2071 Administrative Officer         12,437.82         11,248.32         1,189.50         110.58%           2072 Admin Assistant II         8,416.25         8,619.99         -203.74         97.64%           2073 EVT Mechanic III         11,275.69 <t< th=""><th>1313 Gain on Sale - Audit Adjus</th><th>37,100.00</th><th>0.00</th><th>37,100.00</th><th>100.0%</th></t<>	1313 Gain on Sale - Audit Adjus	37,100.00	0.00	37,100.00	100.0%
Expense  2009 PERSONNEL SALARIES  2009 Acting Pay  2009 1 Acting Pay BC 696.00 15.43 680.57 4,510.69%  2009. 2 Acting Captain 1,247.00 290.00 957.00 430.0%  2009. 3 Acting Engineer 1,321.50 616.98 704.52 214.19%  Total 2009 Acting Pay 3,264.50 922.41 2,342.09 353.91%  2033 OWA OT 12,692.46 0.00 12,692.46 100.0%  2034 OWA Eng Boss 560.00 0.00 560.00 100.0%  2036 OWA Single Resource OT 8,067.34 3,321.29 4,746.05 242.9%  2070 Battalion Chief 39,805.98 44,126.00 -4,320.02 90.21%  2071 Administrative Officer 12,437.82 11,248.32 1,189.50 110.58%  2072 Admin Assistant II 8,416.25 8,619.99 -203.74 97.64%  2073 EVT Mechanic III 11,859.80 11,124.00 735.80 106.62%  2073.2 EVT Mechanic III 11,275.69 10,576.12 699.57 106.62%  2075 Captains 118,218.72 120,460.24 -2,241.52 98.14%	Total Income	182,580.09	319,221.26	-136,641.17	57.2%
2000 PERSONNEL SALARIES         2009 Acting Pay         2009 .1 Acting Pay BC       696.00       15.43       680.57       4,510.69%         2009. 2 Acting Captain       1,247.00       290.00       957.00       430.0%         2009.3 Acting Engineer       1,321.50       616.98       704.52       214.19%         Total 2009 Acting Pay       3,264.50       922.41       2,342.09       353.91%         2033 OWA OT       12,692.46       0.00       12,692.46       100.0%         2034 OWA Eng Boss       560.00       0.00       560.00       100.0%         2036 OWA Single Resource OT       8,067.34       3,321.29       4,746.05       242.9%         2070 Battalion Chief       39,805.98       44,126.00       -4,320.02       90.21%         2071 Administrative Officer       12,437.82       11,248.32       1,189.50       110.58%         2072 Admin Assistant II       8,416.25       8,619.99       -203.74       97.64%         2073 EVT Mechanic III       11,275.69       10,576.12       699.57       106.62%         2075 Captains       118,218.72       120,460.24       -2,241.52       98.14%	Gross Profit	182,580.09	319,221.26	-136,641.17	57.2%
2009 Acting Pay       2009 .1 Acting Pay BC       696.00       15.43       680.57       4,510.69%         2009. 2 Acting Captain       1,247.00       290.00       957.00       430.0%         2009.3 Acting Engineer       1,321.50       616.98       704.52       214.19%         Total 2009 Acting Pay       3,264.50       922.41       2,342.09       353.91%         2033 OWA OT       12,692.46       0.00       12,692.46       100.0%         2034 OWA Eng Boss       560.00       0.00       560.00       100.0%         2036 OWA Single Resource OT       8,067.34       3,321.29       4,746.05       242.9%         2070 Battalion Chief       39,805.98       44,126.00       -4,320.02       90.21%         2071 Administrative Officer       12,437.82       11,248.32       1,189.50       110.58%         2072 Admin Assistant II       8,416.25       8,619.99       -203.74       97.64%         2073 EVT Mechanic III       11,859.80       11,124.00       735.80       106.62%         2075 Captains       118,218.72       120,460.24       -2,241.52       98.14%	Expense				
2009 .1 Acting Pay BC       696.00       15.43       680.57       4,510.69%         2009. 2 Acting Captain       1,247.00       290.00       957.00       430.0%         2009.3 Acting Engineer       1,321.50       616.98       704.52       214.19%         Total 2009 Acting Pay       3,264.50       922.41       2,342.09       353.91%         2033 OWA OT       12,692.46       0.00       12,692.46       100.0%         2034 OWA Eng Boss       560.00       0.00       560.00       100.0%         2036 OWA Single Resource OT       8,067.34       3,321.29       4,746.05       242.9%         2070 Battalion Chief       39,805.98       44,126.00       -4,320.02       90.21%         2071 Administrative Officer       12,437.82       11,248.32       1,189.50       110.58%         2072 Admin Assistant II       8,416.25       8,619.99       -203.74       97.64%         2073 EVT Mechanic III       11,859.80       11,124.00       735.80       106.62%         2073.2 EVT Mechanic II       11,275.69       10,576.12       699.57       106.62%         2075 Captains       118,218.72       120,460.24       -2,241.52       98.14%	2000 PERSONNEL SALARIES				
2009. 2 Acting Captain         1,247.00         290.00         957.00         430.0%           2009.3 Acting Engineer         1,321.50         616.98         704.52         214.19%           Total 2009 Acting Pay         3,264.50         922.41         2,342.09         353.91%           2033 OWA OT         12,692.46         0.00         12,692.46         100.0%           2034 OWA Eng Boss         560.00         0.00         560.00         100.0%           2036 OWA Single Resource OT         8,067.34         3,321.29         4,746.05         242.9%           2070 Battalion Chief         39,805.98         44,126.00         -4,320.02         90.21%           2071 Administrative Officer         12,437.82         11,248.32         1,189.50         110.58%           2072 Admin Assistant II         8,416.25         8,619.99         -203.74         97.64%           2073 EVT Mechanic III         11,275.69         10,576.12         699.57         106.62%           2075 Captains         118,218.72         120,460.24         -2,241.52         98.14%	2009 Acting Pay				
2009.3 Acting Engineer         1,321.50         616.98         704.52         214.19%           Total 2009 Acting Pay         3,264.50         922.41         2,342.09         353.91%           2033 OWA OT         12,692.46         0.00         12,692.46         100.0%           2034 OWA Eng Boss         560.00         0.00         560.00         100.0%           2036 OWA Single Resource OT         8,067.34         3,321.29         4,746.05         242.9%           2070 Battalion Chief         39,805.98         44,126.00         -4,320.02         90.21%           2071 Administrative Officer         12,437.82         11,248.32         1,189.50         110.58%           2072 Admin Assistant II         8,416.25         8,619.99         -203.74         97.64%           2073 EVT Mechanic III         11,275.69         10,576.12         699.57         106.62%           2075 Captains         118,218.72         120,460.24         -2,241.52         98.14%	2009 .1 Acting Pay BC	696.00	15.43	680.57	4,510.69%
Total 2009 Acting Pay         3,264.50         922.41         2,342.09         353.91%           2033 OWA OT         12,692.46         0.00         12,692.46         100.0%           2034 OWA Eng Boss         560.00         0.00         560.00         100.0%           2036 OWA Single Resource OT         8,067.34         3,321.29         4,746.05         242.9%           2070 Battalion Chief         39,805.98         44,126.00         -4,320.02         90.21%           2071 Administrative Officer         12,437.82         11,248.32         1,189.50         110.58%           2072 Admin Assistant II         8,416.25         8,619.99         -203.74         97.64%           2073 EVT Mechanic III         11,859.80         11,124.00         735.80         106.62%           2075 Captains         118,218.72         120,460.24         -2,241.52         98.14%	2009. 2 Acting Captain	1,247.00	290.00	957.00	430.0%
2033 OWA OT       12,692.46       0.00       12,692.46       100.0%         2034 OWA Eng Boss       560.00       0.00       560.00       100.0%         2036 OWA Single Resource OT       8,067.34       3,321.29       4,746.05       242.9%         2070 Battalion Chief       39,805.98       44,126.00       -4,320.02       90.21%         2071 Administrative Officer       12,437.82       11,248.32       1,189.50       110.58%         2072 Admin Assistant II       8,416.25       8,619.99       -203.74       97.64%         2073 EVT Mechanic III       11,859.80       11,124.00       735.80       106.62%         2073.2 EVT Mechanic II       11,275.69       10,576.12       699.57       106.62%         2075 Captains       118,218.72       120,460.24       -2,241.52       98.14%	2009.3 Acting Engineer	1,321.50	616.98	704.52	214.19%
2034 OWA Eng Boss       560.00       0.00       560.00       100.0%         2036 OWA Single Resource OT       8,067.34       3,321.29       4,746.05       242.9%         2070 Battalion Chief       39,805.98       44,126.00       -4,320.02       90.21%         2071 Administrative Officer       12,437.82       11,248.32       1,189.50       110.58%         2072 Admin Assistant II       8,416.25       8,619.99       -203.74       97.64%         2073 EVT Mechanic III       11,859.80       11,124.00       735.80       106.62%         2073.2 EVT Mechanic II       11,275.69       10,576.12       699.57       106.62%         2075 Captains       118,218.72       120,460.24       -2,241.52       98.14%	Total 2009 Acting Pay	3,264.50	922.41	2,342.09	353.91%
2036 OWA Single Resource OT       8,067.34       3,321.29       4,746.05       242.9%         2070 Battalion Chief       39,805.98       44,126.00       -4,320.02       90.21%         2071 Administrative Officer       12,437.82       11,248.32       1,189.50       110.58%         2072 Admin Assistant II       8,416.25       8,619.99       -203.74       97.64%         2073 EVT Mechanic III       11,859.80       11,124.00       735.80       106.62%         2073.2 EVT Mechanic II       11,275.69       10,576.12       699.57       106.62%         2075 Captains       118,218.72       120,460.24       -2,241.52       98.14%	2033 OWA OT	12,692.46	0.00	12,692.46	100.0%
2070 Battalion Chief       39,805.98       44,126.00       -4,320.02       90.21%         2071 Administrative Officer       12,437.82       11,248.32       1,189.50       110.58%         2072 Admin Assistant II       8,416.25       8,619.99       -203.74       97.64%         2073 EVT Mechanic III       11,859.80       11,124.00       735.80       106.62%         2073.2 EVT Mechanic II       11,275.69       10,576.12       699.57       106.62%         2075 Captains       118,218.72       120,460.24       -2,241.52       98.14%	2034 OWA Eng Boss	560.00	0.00	560.00	100.0%
2071 Administrative Officer       12,437.82       11,248.32       1,189.50       110.58%         2072 Admin Assistant II       8,416.25       8,619.99       -203.74       97.64%         2073 EVT Mechanic III       11,859.80       11,124.00       735.80       106.62%         2073.2 EVT Mechanic II       11,275.69       10,576.12       699.57       106.62%         2075 Captains       118,218.72       120,460.24       -2,241.52       98.14%	2036 OWA Single Resource OT	8,067.34	3,321.29	4,746.05	242.9%
2072 Admin Assistant II       8,416.25       8,619.99       -203.74       97.64%         2073 EVT Mechanic III       11,859.80       11,124.00       735.80       106.62%         2073.2 EVT Mechanic II       11,275.69       10,576.12       699.57       106.62%         2075 Captains       118,218.72       120,460.24       -2,241.52       98.14%	2070 Battalion Chief	39,805.98	44,126.00	-4,320.02	90.21%
2073 EVT Mechanic III       11,859.80       11,124.00       735.80       106.62%         2073.2 EVT Mechanic II       11,275.69       10,576.12       699.57       106.62%         2075 Captains       118,218.72       120,460.24       -2,241.52       98.14%	2071 Administrative Officer	12,437.82	11,248.32	1,189.50	110.58%
2073.2 EVT Mechanic II       11,275.69       10,576.12       699.57       106.62%         2075 Captains       118,218.72       120,460.24       -2,241.52       98.14%	2072 Admin Assistant II	8,416.25	8,619.99	-203.74	97.64%
<b>2075 Captains</b> 118,218.72 120,460.24 -2,241.52 98.14%	2073 EVT Mechanic III	11,859.80	11,124.00	735.80	106.62%
	2073.2 EVT Mechanic II	11,275.69	10,576.12	699.57	106.62%
<b>2076 Engineer</b> 94,976.90 74,774.19 20,202.71 127.02%	2075 Captains	118,218.72	120,460.24	-2,241.52	98.14%
-	2076 Engineer	94,976.90	74,774.19	20,202.71	127.02%

	Jul 1 - Aug 30, 24	Budget	\$ Over Budget	% of Budget
2077 Firefighters	130,245.24	127,173.19	3,072.05	102.42%
2080 Mileage	11.46	0.00	11.46	100.0%
2081 FLSA	11,119.20	8,747.60	2,371.60	127.11%
2082 Overtime				
2082.2 OT FireOfficer Recall	-36,091.71	0.00	-36,091.71	100.0%
2082 Overtime - Other	65,870.13	55,062.39	10,807.74	119.63%
Total 2082 Overtime	29,778.42	55,062.39	-25,283.97	54.08%
2083 Vacation Leave	30,988.10	29,181.86	1,806.24	106.19%
2084 Sick Leave	20,210.04	9,480.21	10,729.83	213.18%
2088 Holiday Pay	3,548.82	2,659.56	889.26	133.44%
Total 2000 PERSONNEL SALARIES	547,476.74	517,477.37	29,999.37	105.8%
2200 PENSION				
2201 NationW Hybrid Tier 3 FD	5,678.08	2,605.61	3,072.47	217.92%
2202 NationW - Tier 2 FD	449.59	269.54	180.05	166.8%
2206 PSPRS - Tier 1 FD	27,869.60	26,407.62	1,461.98	105.54%
2207 PSPRS - Hybrid Tier 3FD	-292.10	0.00	-292.10	100.0%
2208 PSPRS - Tier 1A & 2 FD	2,059.06	1,509.65	549.41	136.39%
2210.2 PSPRS - DB Tier 3	17,468.67	14,078.74	3,389.93	124.08%
2215 ASRS	5,736.32	4,569.65	1,166.67	125.53%
2200 PENSION - Other	1,750.00	1,548.39	201.61	113.02%
Total 2200 PENSION	60,719.22	50,989.20	9,730.02	119.08%
2300 PAYROLL EXPENSES				
2301 Workmen's Comp.	45,226.00	45,226.00	0.00	100.0%
2303 Social Security	3,333.29	2,252.62	1,080.67	147.97%
2304 Medicare	8,136.22	5,453.51	2,682.71	149.19%
Total 2300 PAYROLL EXPENSES	56,695.51	52,932.13	3,763.38	107.11%
2400 PERSONNEL INSURANCE				
2401 Medical Insurance	54,801.10	39,012.95	15,788.15	140.47%
2402 Dental Insurance	3,020.55	2,569.61	450.94	117.55%
2404 Life Insurance	787.80	713.40	74.40	110.43%
2405 Vision Insurance	507.00	462.73	44.27	109.57%
Total 2400 PERSONNEL INSURANCE	59,116.45	42,758.69	16,357.76	138.26%
2500 CONTRACTUALS				
2503 Broker Fees Medical Ins				
2503.1 East Flag Medical-Cro	1,800.00	900.00	900.00	200.0%
2503.2 Cancer Screening	391.49	0.00	391.49	100.0%
2503 Broker Fees Medical Ir	1,560.00	0.00	1,560.00	100.0%
Total 2503 Broker Fees Medical	3,751.49	900.00	2,851.49	416.83%
2510 FLAGIT Contract Services	4,326.30	4,112.58	213.72	105.2%
2511 Software Contracts				
2511.10 Fire Manager Softwa	4,117.00	0.00	4,117.00	100.0%
2511.4 Misc. Software	380.15	507.03	-126.88	74.98%

	Jul 1 - Aug 30, 24	Budget	\$ Over Budget	% of Budget
2511.9 ESO Software	0.00	420.89	-420.89	0.0%
2511 Software Contracts - O	1,171.00	2,796.84	-1,625.84	41.87%
<b>Total 2511 Software Contracts</b>	5,668.15	3,724.76	1,943.39	152.18%
2514 Bld & Vehicle Insurance	42,766.00	22,027.00	20,739.00	194.15%
2515 IGA Services				
2515.2 Dispatch	78,426.75	0.00	78,426.75	100.0%
2515.3 Training Coordinator	0.00	21,446.66	-21,446.66	0.0%
Total 2515 IGA Services	78,426.75	21,446.66	56,980.09	365.68%
2517 EMS Fees & Maint Agreeme	650.00	0.00	650.00	100.0%
2519 Memberships & Subscription	on			
2519.5 Other (Feasability Stu	2,818.48	3,935.48	-1,117.00	71.62%
Total 2519 Memberships & Subs	2,818.48	3,935.48	-1,117.00	71.62%
Total 2500 CONTRACTUALS	138,407.17	56,146.48	82,260.69	246.51%
3000 FLEET SERVICES				
3010 Shop Uniforms	1,213.02	1,036.27	176.75	117.06%
3020 Parts for SFMD Vehicles	6,911.15	15,770.77	-8,859.62	43.82%
3025 Shop Outside Customer Ex	11,201.22	0.00	11,201.22	100.0%
3030 EVT Tool Allowance	499.98	327.94	172.04	152.46%
Total 3000 FLEET SERVICES	19,825.37	17,134.98	2,690.39	115.7%
3100 EQUIPMENT				
3110 Apparatus Equipment				
3110.2 Ladder Testing	0.00	580.63	-580.63	0.0%
3110 Apparatus Equipment -	0.00	3,115.62	-3,115.62	0.0%
Total 3110 Apparatus Equipment	0.00	3,696.25	-3,696.25	0.0%
3115 Communication-Radios	0.00	122.20	-122.20	0.0%
3120 SCBA	5.95	0.00	5.95	100.0%
Total 3100 EQUIPMENT	5.95	3,818.45	-3,812.50	0.16%
3200 SUPPLIES				
3210 EMS Program	-1,798.93	5,105.13	-6,904.06	-35.24%
3212 PPE Program	43,336.76	352.05	42,984.71	#########
3215 Training Supplies	0.00	3,465.27	-3,465.27	0.0%
3220 Office Supplies	1,291.64	1,327.90	-36.26	97.27%
3225 BLD/Land Maint.	11,866.70	5,329.33	6,537.37	222.67%
3227 Procurement	1,805.25	1,967.74	-162.49	91.74%
3235 PIO / Pub ED	2,115.87	393.55	1,722.32	537.64%
3241 Honor Guard	0.00	1,180.65	-1,180.65	0.0%
Total 3200 SUPPLIES	58,617.29	19,121.62	39,495.67	306.55%
3300 UNIFORMS		•	•	
3310 Uniforms - SFMD	3,141.17	8,149.80	-5,008.63	38.54%
3325 PPE	2,579.20	0.00	2,579.20	100.0%
Total 3300 UNIFORMS	5,720.37	8,149.80	-2,429.43	70.19%
3400 FITNESS-HEALTH & SAFETY	5,. 20.01	_,	_,00	. 0.1070

**Net Income** 

### **Summit Fire District Profit & Loss Budget vs. Actual**

	Jul 1 - Aug 30, 24	Budget	\$ Over Budget	% of Budget
3401 Fitness	9,960.00	3,192.01	6,767.99	312.03%
3405 Health & Safety				
3405.1 Annual Physicals	-379.30	0.00	-379.30	100.0%
3405.2 Staff Counseling	10,216.75	850.65	9,366.10	1,201.05%
3405.3 Stress Test	85.00	0.00	85.00	100.0%
3405.4 New Hire Physicals 8	1,349.00	1,337.42	11.58	100.87%
Total 3405 Health & Safety	11,271.45	2,188.07	9,083.38	515.13%
Total 3400 FITNESS-HEALTH & SAFE	21,231.45	5,380.08	15,851.37	394.63%
3500 Wildland SFMD				
3501 New Equipment-Uniforms	0.00	1,794.78	-1,794.78	0.0%
Total 3500 Wildland SFMD	0.00	1,794.78	-1,794.78	0.0%
4000 UTILITIES				
4005 Fuel for Apparatus	4,174.89	7,820.82	-3,645.93	53.38%
4010 Electric	4,723.98	4,591.43	132.55	102.89%
4015 Gas / Propane	1,541.62	983.87	557.75	156.69%
4020 Water	2,627.35	2,427.94	199.41	108.21%
4025 Phones / Internet / TV	4,660.74	7,391.36	-2,730.62	63.06%
4030 Trash Pickup	1,436.03	904.06	531.97	158.84%
4050 Radio Site Rental Elden	813.38	563.71	249.67	144.29%
Total 4000 UTILITIES	19,977.99	24,683.19	-4,705.20	80.94%
4100 Training and Travel				
4105 Training Registration	205.05	500.00	-294.95	41.01%
4110 Lodging	441.52	1,486.94	-1,045.42	29.69%
4115 Food	138.00	488.73	-350.73	28.24%
4125 Travel Fuel Rentals Air	-5.22	324.61	-329.83	-1.61%
Total 4100 Training and Travel	779.35	2,800.28	-2,020.93	27.83%
4200 OWA Expenses				
4230 OWA Exp.	6,777.66	0.00	6,777.66	100.0%
Total 4200 OWA Expenses	6,777.66	0.00	6,777.66	100.0%
4300 INTERST / FEES				
4315 Interest / Fees	25.00	0.00	25.00	100.0%
Total 4300 INTERST / FEES	25.00	0.00	25.00	100.0%
5000 CAPITAL				
5010 Vehicle/Equip Payments	108,551.49	0.00	108,551.49	100.0%
Total 5000 CAPITAL	108,551.49	0.00	108,551.49	100.0%
Reconciliation Discrepancies	14,460.55	0.00	14,460.55	100.0%
Total Expense	1,118,387.56	803,187.05	315,200.51	139.24%
Net Ordinary Income	-935,807.47	-483,965.79	-451,841.68	193.36%
t Income	-935,807.47	-483,965.79	-451,841.68	193.36%

#### **Summit Fire District Reconciliation Summary**

101 County Treasurer, Period Ending 08/31/2024

_	Aug 31, 24	
Beginning Balance Cleared Transactions	-536,208.47	747,614.05
Checks and Payments - 81 items Deposits and Credits - 213 items	65,706.97	
Total Cleared Transactions	-470,501.50	
Cleared Balance	2,	277,112.55
Uncleared Transactions Checks and Payments - 16 items Deposits and Credits - 1 item	-64,306.69 0.00	
Total Uncleared Transactions	-64,306.69	
Register Balance as of 08/31/2024	2,	212,805.86
New Transactions Checks and Payments - 10 items	-30,664.87	
Total New Transactions	-30,664.87	
Ending Balance	2,	182,140.99

County Acct
Reconciled 9/5/2024

Page 1

Туре	Date	Num	Name	Clr	Amount	Balance
Beginning Balan						2,747,614.05
	nd Payments -	81 items				
Bill Pmt -Check	07/10/2024	8250	City of Flagstaff	X	-78,426.75	-78,426.75
Liability Check	07/18/2024	8250	United Summit F	X	-1,433.19	-79,859.94
Bill Pmt -Check	07/24/2024	8250	East Flagstaff F	X	-450.00	-80,309.94
Bill Pmt -Check	07/24/2024	8250	Prudential Overa	X	-370.95	-80,680.89
Bill Pmt -Check	07/24/2024	8250	Optimum Busine	X	-334.62	-81,015.51
Bill Pmt -Check	07/24/2024	8250	Right Water Hau	X	-133.00	-81,148.51
Bill Pmt -Check Liability Check	08/01/2024 08/01/2024	8250 8250	Firetrucks Unlimi	X	-60,967.63	-142,116.14
Bill Pmt -Check	08/01/2024	8250	Nationwide Trust Rush Truck	X	-2,626.65	-144,742.79
Bill Pmt -Check	08/01/2024	8250	LN Curtis & Sons	X	-1,965.26 -1,811.96	-146,708.05 -148,520.01
Liability Check	08/01/2024	8250	United Summit F	X	-1,433.19	-149,953.20
Paycheck	08/01/2024	8250	Snively, Nanea	X	-814.15	-150,767.35
Bill Pmt -Check	08/01/2024	8250	APS	X	-806.44	-151,573.79
Bill Pmt -Check	08/01/2024	8250	Life Assist, Inc	X	-551.34	-152,125.13
Bill Pmt -Check	08/01/2024	8250	AT&T Mobility	X	-411.24	-152,536.37
Liability Check	08/01/2024	8250	Support Paymen	X	-347.70	-152,884.07
Bill Pmt -Check	08/01/2024	8250	Optimum Busine	X	-341.66	-153,225.73
Liability Check	08/01/2024	8250	Support Paymen	X	-292.65	-153,518.38
Bill Pmt -Check	08/01/2024	8250	Right Water Hau	X	-110.00	-153,628.38
Bill Pmt -Check	08/01/2024	8250 8250	Prudential Overa	X	-74.19	-153,702.57
Bill Pmt -Check Liability Check	08/01/2024 08/01/2024	8250	Vestis 5 Star Life Insur	X	-47.57 -34.67	-153,750.14
Check	08/06/2024	8250	National Bank of	X	-17,710.40	-153,784.81 171,405,21
Liability Check	08/08/2024	8250	KAIROS Health	X	-23,554.00	-171,495.21 -195,049.21
Bill Pmt -Check	08/08/2024	8250	Rush Truck	X	-6,379.70	-201,428.91
Bill Pmt -Check	08/08/2024	8250	Executech	X	-3,163.37	-204,592.28
Bill Pmt -Check	08/08/2024	8250	Big D Drywall	X	-1,900.00	-206,492.28
Liability Check	08/08/2024	8250	AFLAC	X	-1,487.82	-207,980.10
Bill Pmt -Check	08/08/2024	8250	APS	Χ	-1,437.41	-209,417.51
Bill Pmt -Check	08/08/2024	8250	Benefit Commer	X	-780.00	-210,197.51
Bill Pmt -Check	08/08/2024	8250	Doney Park Water	Х	-758.12	-210,955.63
Bill Pmt -Check	08/08/2024	8250	Coconino Auto S	X	-567.24	-211,522.87
Bill Pmt -Check	08/08/2024	8250 8250	Niles Radio NAPA	X	-463.38	-211,986.25
Bill Pmt -Check Bill Pmt -Check	08/08/2024 08/08/2024	8250	Arizona Fire & M	X	-460.33 301.40	-212,446.58
Bill Pmt -Check	08/08/2024	8250	Papa Charlie's H	X	-391.49 -280.00	-212,838.07 -213,118.07
Bill Pmt -Check	08/08/2024	8250	Right Water Hau	X	-231.00	-213,349.07
Bill Pmt -Check	08/08/2024	8250	Prudential Overa	X	-148.38	-213,497.45
Liability Check	08/08/2024	EFT	Colonial Supple	X	-100.54	-213,597.99
Bill Pmt -Check	08/08/2024	8250	Vestis	X	-47.57	-213,645.56
Liability Check	08/14/2024		QuickBooks Pay	X	-79,141.19	-292,786.75
Bill Pmt -Check	08/14/2024	8250	LN Curtis & Sons	X	-31,593.31	-324,380.06
Bill Pmt -Check	08/14/2024	8250	RV Country	X	-6,852.29	-331,232.35
Bill Pmt -Check	08/14/2024	8250	Economy Towing	X	-2,200.00	-333,432.35
Bill Pmt -Check Bill Pmt -Check	08/14/2024	8250 8250	Mountain Ts QC Office	X	-1,218.92	-334,651.27
Bill Pmt -Check	08/14/2024 08/14/2024	8250	Verizon Wireless	X X	-769.29 -592.67	-335,420.56
Bill Pmt -Check	08/14/2024	8250	APS	X	-542.63	-336,013.23 -336,555.86
Bill Pmt -Check	08/14/2024	8250	FILMTEQ, LLC	X	-286.53	-336,842.39
Bill Pmt -Check	08/14/2024	8250	Nuido Embrodery	X	-242.00	-337,084.39
Bill Pmt -Check	08/14/2024	8250	Hughes Fire Equ	X	-163.74	-337,248.13
Bill Pmt -Check	08/14/2024	8250	Directv	X	-112.99	-337,361.12
Bill Pmt -Check	08/14/2024	8250	Right Water Hau	X	-110.00	-337,471.12
Bill Pmt -Check	08/14/2024	8250	Vestis	X	-47.57	-337,518.69
Liability Check	08/15/2024	EFT	Public Safety Re	Х	-15,000.27	-352,518.96
Liability Check	08/15/2024	EFT	United States Tr	X	-10,967.92	-363,486.88
Liability Check	08/15/2024	EFT	Health Equity	X	-3,876.66	-367,363.54
Liability Check	08/15/2024	EFT 9250	Voya Financial	X	-2,702.25	-370,065.79
Liability Check	08/15/2024	8250	Nationwide Trust	X	-2,349.76	-372,415.55
Liability Check Liability Check	08/15/2024 08/15/2024	EFT EFT	Arizona Departm Arizona State Re	X	-2,324.38 -2,286.66	-374,739.93 -377.026.50
Liability Check	08/15/2024	8250	United Summit F	X	-2,200.00 -1,433.19	-377,026.59 -378,459.78
Liability Check	08/15/2024	8250	Support Paymen	X	-347.70	-378,807.48
Liability Check	08/15/2024	8250	Support Paymen	X	-292.65	-379,100.13
Check	08/15/2024	EFT	Arizona Departm	X	-99.93	-379,200.06

Туре	Date	Num	Name	Clr	Amount	Balance
Bill Pmt -Check	08/21/2024	8250	HUB Internation	X	-20,739.00	-399,939.06
Bill Pmt -Check	08/21/2024	8250	Executech	X	-3,163.37	-403,102.43
Bill Pmt -Check	08/21/2024	8250	Firetrucks Unlimi	X	-947.75	-404,050.18
Bill Pmt -Check	08/21/2024	8250	Optimum Busine	Х	-334.62	-404,384.80
Bill Pmt -Check	08/21/2024	8250	Prudential Overa	X	-148.38	-404,533.18
Bill Pmt -Check	08/21/2024	8250	UniSource Ener	X	-125.41	-404,658.59
Bill Pmt -Check	08/21/2024	8250	Vestis	X	-47.57	-404,706.16
Bill Pmt -Check	08/21/2024	8250	DSB Distributing	X	-28.47	-404,734.63
Liability Check	08/22/2024	8250	Principal Life Ins	X	-3,250.29	-407,984.92
Liability Check	08/28/2024	for learning	QuickBooks Pay	X	-84,783.15	-492,768.07
Liability Check	08/29/2024	EFT	Public Safety Re	X	-19,659.43	-512,427.50
Liability Check	08/29/2024	EFT EFT	United States Tr	X	-12,435.40	-524,862.90 -528,739.56
Liability Check	08/29/2024 08/29/2024	EFT	Health Equity Voya Financial	X	-3,876.66 -2,745.21	-526,739.56 -531,484.77
Liability Check Liability Check	08/29/2024	EFT	Arizona Departm	X	-2,437.04	-533,921.81
Liability Check	08/29/2024	EFT	Arizona State Re	X	-2,286.66	-536,208.47
	cks and Paymer		/ II addies of the first	^	-536,208.47	-536,208.47
	•				-550,200.47	-500,200.47
	and Credits - 2 02/15/2024	7080	Unmacht III, Ja	Х	0.00	0.00
Paycheck Paycheck	02/15/2024	7080	Palm, Torsten H.	X	0.00	0.00
Paycheck	02/15/2024	7080	Morse, Zachary	X	0.00	0.00
Paycheck	02/15/2024	7080	Schieffer, Tamm	X	0.00	0.00
Paycheck	02/15/2024	7080	Kester, Alan	X	0.00	0.00
Paycheck	02/15/2024	7080	Robinson, Case	X	0.00	0.00
Paycheck	02/15/2024	7080	Modrell, Ian P.	x	0.00	0.00
Paycheck	02/15/2024	7080	Harper, Tyler	X	0.00	0.00
Paycheck	02/15/2024	7080	Vaughn, Russell	X	0.00	0.00
Paycheck	02/15/2024	7080	Riggs, Elliott A	X	0.00	0.00
Paycheck	02/15/2024	7080	Luna, Carlos L.	X	0.00	0.00
Paycheck	02/15/2024	7080	Davis, Warren K	X	0.00	0.00
Paycheck	02/15/2024	7080	Black, William A	X	0.00	0.00
Paycheck	02/15/2024	7080	Hodges, McNeil	X	0.00	0.00
Paycheck	02/15/2024	7080	Schmidt, Wesley	X	0.00	0.00
Paycheck	02/15/2024	7080	Gibbs, Matthew L	X	0.00	0.00
Paycheck	02/15/2024	7080	Christian III, Nik	X	0.00	0.00
Paycheck	02/15/2024	7080	Hernandez, Fern	Х	0.00	0.00
Paycheck	02/15/2024	7080	Hanisee, Robert	X	0.00	0.00
Paycheck	02/15/2024	7080	Brooks, Robert W	X	0.00	0.00
Paycheck	02/15/2024	7080	Lopez, Vincent	X	0.00	0.00 0.00
Paycheck	02/15/2024	7080	Harrison, Maguire	X	0.00	0.00
Paycheck	02/15/2024	7080 7080	Drennan, Steven Pickett, Michael E.	X	0.00 0.00	0.00
Paycheck	02/15/2024 02/15/2024	7080	Gibbs, Reuben L.	x	0.00	0.00
Paycheck Paycheck	02/15/2024	7080	Zambeck, Christ	X	0.00	0.00
	02/15/2024	7080	Bain, Chuck A.	X	0.00	0.00
Paycheck Paycheck	02/15/2024	7080	Fisk, Benjamin J.	X	0.00	0.00
Paycheck	02/15/2024	7080	Jamison Jr., Ric	X	0.00	0.00
Paycheck	02/15/2024	7080	Slayton, Preston P	Х	0.00	0.00
Paycheck	02/15/2024	7080	Fennema, Vivian L	X	0.00	0.00
Paycheck	02/15/2024	7080	Swatzell, Brandon	X	0.00	0.00
Paycheck	02/15/2024	7080	Hunt, Gannon	X	0.00	0.00
Paycheck	02/15/2024	7080	Collins, James	X	0.00	0.00
Paycheck	02/15/2024	7080	Walsh, Brian M	X	0.00	0.00
Paycheck	02/15/2024	7080	Russo, David B.	X	0.00	0.00
Paycheck	02/15/2024	7080	Gia, Brandon	X	0.00	0.00
Paycheck	02/15/2024	7080	Greenwalt, Davi	X	0.00	0.00
Paycheck	02/15/2024	7080	Stalvey, Adam	X	0.00	0.00
Paycheck	02/29/2024	7081	Morse, Zachary	X	0.00	0.00
Paycheck	02/29/2024	7081	Palm, Torsten H.	X	0.00	0.00
Paycheck	02/29/2024	7081	Modrell, Ian P.	X	0.00	0.00
Paycheck	02/29/2024	7081	Luna, Carlos L.	X	0.00	0.00
Paycheck	02/29/2024	7080	Black, William A	X	0.00	0.00
Paycheck	02/29/2024	7081 7081	Lopez, Vincent Pickett, Michael E.	X	0.00 0.00	0.00
Paycheck	02/29/2024	7081	Davis, Warren K	x	0.00	0.00
Paycheck Paycheck	02/29/2024 02/29/2024	7080	Jamison Jr., Ric	X	0.00	0.00
Paycheck	02/29/2024	7081	Fennema, Vivian L	X	0.00	0.00
ayonoon	van myt mymt		. amonio, sistem L	-	0.00	0.00

Туре	Date	Num	Name	Cir	Amount	Balance
Paycheck	02/29/2024	7080	Bain, Chuck A.	X	0.00	0.00
Paycheck	02/29/2024	7080	Hunt, Gannon	X	0.00	0.00
Paycheck	02/29/2024	7081	Russo, David B.	X	0.00	0.00
Paycheck Paycheck	02/29/2024 02/29/2024	7080 7080	Hodges, McNeil Brooks, Robert W	X	0.00 0.00	0.00
Paycheck	02/29/2024	7080	Hernandez, Fern	x	0.00	0.00 0.00
Paycheck	02/29/2024	7080	Harrison, Maguire	X	0.00	0.00
Paycheck	02/29/2024	7081	Riggs, Elliott A	X	0.00	0.00
Paycheck	02/29/2024	7080	Harper, Tyler	X	0.00	0.00
Paycheck Paycheck	02/29/2024 02/29/2024	7081 7081	Robinson, Case Schieffer, Tamm	X	0.00	0.00
Paycheck	02/29/2024	7081	Kester, Alan	x	0.00 0.00	0.00 0.00
Paycheck	02/29/2024	7080	Gia, Brandon	X	0.00	0.00
Paycheck	02/29/2024	7081	Schmidt, Wesley	X	0.00	0.00
Paycheck	02/29/2024	7080	Gibbs, Matthew L	X	0.00	0.00
Paycheck Paycheck	02/29/2024 02/29/2024	7081 7080	Slayton, Preston P Drennan, Steven	X	0.00 0.00	0.00
Paycheck	02/29/2024	7080	Christian III, Nik	x	0.00	0.00 0.00
Paycheck	02/29/2024	7080	Allen, Michael W.	X	0.00	0.00
Paycheck	02/29/2024	7081	Stalvey, Adam	X	0.00	0.00
Paycheck	02/29/2024	7080	Gibbs, Reuben L.	X	0.00	0.00
Paycheck Paycheck	02/29/2024 02/29/2024	7080 7081	Greenwalt, Davi Zambeck, Christ	X X	0.00 0.00	0.00
Paycheck	02/29/2024	7080	Hanisee, Robert	x	0.00	0.00 0.00
Paycheck	02/29/2024	7081	Swatzell, Brandon	X	0.00	0.00
Paycheck	02/29/2024	7081	Unmacht III, Ja	X	0.00	0.00
Paycheck	02/29/2024	7081	Vaughn, Russell	X	0.00	0.00
Paycheck Paycheck	02/29/2024 02/29/2024	7080 7081	Fisk, Benjamin J. Walsh, Brian M	X	0.00 0.00	0.00
Paycheck	02/29/2024	7080	Collins, James	x	0.00	0.00 0.00
Bill Pmt -Check	03/07/2024		Hughes Fire Equ	X	0.00	0.00
Bill Pmt -Check	03/07/2024		LN Curtis & Sons	X	0.00	0.00
Paycheck	03/14/2024	7081	Morse, Zachary	X	0.00	0.00
Paycheck Paycheck	03/14/2024 03/14/2024	7081 7081	Black, William A Lopez, Vincent	X	0.00 0.00	0.00 0.00
Paycheck	03/14/2024	7081	Palm, Torsten H.	x	0.00	0.00
Paycheck	03/14/2024	7081	Jamison Jr., Ric	X	0.00	0.00
Paycheck	03/14/2024	7081	Bain, Chuck A.	X	0.00	0.00
Paycheck Paycheck	03/14/2024 03/14/2024	7081 7081	Hunt, Gannon	X X	0.00	0.00
Paycheck	03/14/2024	7081	Hodges, McNeil Hernandez, Fern	x	0.00 0.00	0.00 0.00
Paycheck	03/14/2024	7081	Harrison, Maguire	X	0.00	0.00
Paycheck	03/14/2024	7081	Pickett, Michael E.	X	0.00	0.00
Paycheck	03/14/2024	7081	Allen, Michael W.	X	0.00	0.00
Paycheck Paycheck	03/14/2024 03/14/2024	7081 7081	Collins, James	X X	0.00	0.00
Paycheck	03/14/2024	7081	Riggs, Elliott A Harper, Tyler	x	0.00 0.00	0.00
Paycheck	03/14/2024	7081	Brooks, Robert W	X	0.00	0.00
Paycheck	03/14/2024	7081	Walsh, Brian M	X	0.00	0.00
Paycheck	03/14/2024	7081	Robinson, Case	X	0.00	0.00
Paycheck Paycheck	03/14/2024 03/14/2024	7081 7081	Russo, David B. Gibbs, Matthew L	X X	0.00 0.00	0.00
Paycheck	03/14/2024	7081	Davis, Warren K	X	0.00	0.00 0.00
Paycheck	03/14/2024	7081	Fennema, Vivian L.	X	0.00	0.00
Paycheck	03/14/2024	7081	Kester, Alan	X	0.00	0.00
Paycheck	03/14/2024	7081	Gibbs, Reuben L.	X	0.00	0.00
Paycheck Paycheck	03/14/2024 03/14/2024	7081 7081	Schieffer, Tamm Drennan, Steven	X	0.00	0.00
Paycheck	03/14/2024	7081	Fisk, Benjamin J.	X X	0.00 0.00	0.00 0.00
Paycheck	03/14/2024	7081	Greenwalt, Davi	X	0.00	0.00
Paycheck	03/14/2024	7081	Schmidt, Wesley	X	0.00	0.00
Paycheck	03/14/2024	7081	Hanisee, Robert	X	0.00	0.00
Paycheck Paycheck	03/14/2024 03/14/2024	7081 7081	Christian III, Nik Swatzell, Brandon	X X	0.00 0.00	0.00 0.00
Paycheck	03/14/2024	7081	Slayton, Preston P	X	0.00	0.00
Paycheck	03/14/2024	7081	Stalvey, Adam	Χ	0.00	0.00
Paycheck	03/14/2024	7081	Modrell, Ian P.	X	0.00	0.00
Paycheck	03/14/2024	7081	Vaughn, Russell	Х	0.00	0.00

Туре	Date	Num	Name	Cir	Amount	Balance
Liability Check	03/27/2024		QuickBooks Pay	Χ	0.00	0.00
Bill Pmt -Check	04/04/2024		Hughes Fire Equ	X	0.00	0.00
Bill Pmt -Check	05/30/2024		Hughes Fire Equ	X	0.00	0.00
Bill Pmt -Check	06/12/2024		Audit Adjustment	X	0.00	0.00
Bill Pmt -Check	06/13/2024		Hughes Fire Equ	X	0.00	0.00
Bill Pmt -Check	07/08/2024		Coconino Auto S	X	0.00	0.00
Bill Pmt -Check	07/30/2024		Hughes Fire Equ	Х	0.00	0.00
Deposit	08/02/2024			X	1,058.00	1,058.00
Deposit	08/13/2024	-		X	6,023.58	7,081.58
Paycheck	08/15/2024	7086	Hodges, McNeil	X	0.00	7,081.58
Paycheck	08/15/2024	7086 7086	Hunt, Gannon	X	0.00	7,081.58
Paycheck Paycheck	08/15/2024 08/15/2024	7086	Hernandez, Fern Harrison, Maguire	X	0.00	7,081.58
Paycheck	08/15/2024	7086	Harper, Tyler	x	0.00 0.00	7,081.58
Paycheck	08/15/2024	7086	Greenwalt, Davi	X	0.00	7,081.58 7,081.58
Paycheck	08/15/2024	7086	Jamison Jr., Ric	X	0.00	7,081.58
Paycheck	08/15/2024	7086	Gibbs, Reuben L.	X	0.00	7,081.58
Paycheck	08/15/2024	7086	Gibbs, Matthew L	X	0.00	7,081.58
Paycheck	08/15/2024	7086	Gia, Brandon	X	0.00	7,081.58
Paycheck	08/15/2024	7086	Fisk, Benjamin J.	X	0.00	7,081.58
Paycheck	08/15/2024	7086	Drennan, Steven	Х	0.00	7,081.58
Paycheck	08/15/2024	7086	Davis, Warren K	X	0.00	7,081.58
Paycheck	08/15/2024	7086	Collins, James	X	0.00	7,081.58
Paycheck	08/15/2024	7086	Christian III, Nik	X	0.00	7,081.58
Paycheck	08/15/2024	7086	Brooks, Robert W	X	0.00	7,081.58
Paycheck	08/15/2024	7086	Black, William A	X	0.00	7,081.58
Paycheck	08/15/2024	7086	Jokkel, Kyle	X	0.00	7,081.58
Paycheck Paycheck	08/15/2024	7086 7086	Bain, Chuck A.	X	0.00	7,081.58
Paycheck	08/15/2024 08/15/2024	7086	Slayton, Preston P Allen, Michael W.	X	0.00	7,081.58
Paycheck	08/15/2024	7086	Snively, Nanea	X	0.00 0.00	7,081.58
Paycheck	08/15/2024	7086	Stalvey, Adam	X	0.00	7,081.58
Paycheck	08/15/2024	7086	Swatzell, Brandon	X	0.00	7,081.58 7,081.58
Paycheck	08/15/2024	7086	Modrell, Ian P.	x	0.00	7,081.58
Paycheck	08/15/2024	7086	Morse, Zachary	X	0.00	7,081.58
Paycheck	08/15/2024	7086	Kester, Alan	X	0.00	7,081.58
Paycheck	08/15/2024	7086	Walsh, Brian M	Х	0.00	7,081.58
Paycheck	08/15/2024	7086	Lopez, Vincent	X	0.00	7,081.58
Paycheck	08/15/2024	7086	Zambeck, Christ	X	0.00	7,081.58
Paycheck	08/15/2024	7086	Luna, Carlos L.	X	0.00	7,081.58
Paycheck	08/15/2024	7086	Fennema, Vivian L	X	0.00	7,081.58
Paycheck	08/15/2024	7086	Unmacht III, Ja	X	0.00	7,081.58
Paycheck Paycheck	08/15/2024 08/15/2024	7086 7086	Palm, Torsten H.	X	0.00	7,081.58
Paycheck	08/15/2024	7086	Vaughn, Russell Schieffer, Tamm	X	0.00	7,081.58
Paycheck	08/15/2024	7000	500-1 1 44 0 01 1 1 mm	2.2	0.00	7,081.58
Paycheck	08/15/2024	7086 7086	Pickett, Michael E. Riggs, Elliott A	X	0.00 0.00	7,081.58 7,081.58
Paycheck	08/15/2024	7086	Schmidt, Wesley	X	0.00	7,081.58
Paycheck	08/15/2024	7086	Russo, David B.	X	0.00	7,081.58
Paycheck	08/15/2024	7086	Robinson, Case	X	0.00	7,081.58
Deposit	08/15/2024			X	2,779.41	9,860.99
Deposit	08/15/2024			X	13,143.30	23,004.29
Deposit	08/20/2024			X	40,469.86	63,474.15
Deposit	08/22/2024			X	1,174.82	64,648.97
Paycheck	08/29/2024	7086	Zambeck, Christ	X	0.00	64,648.97
Paycheck	08/29/2024	7086	Walsh, Brian M	X	0.00	64,648.97
Paycheck	08/29/2024	7086	Vaughn, Russell	X	0.00	64,648.97
Paycheck Paycheck	08/29/2024	7086 7086	Fennema, Vivian L	X	0.00	64,648.97
Paycheck	08/29/2024 08/29/2024	7086 7086	Snively, Nanea Schieffer, Tamm	X	0.00	64,648.97
Paycheck	08/29/2024	7086	Lopez, Vincent	X	0.00 0.00	64,648.97
Paycheck	08/29/2024	7086	Jokkel, Kyle	x	0.00	64,648.97 64,648.97
Paycheck	08/29/2024	7086	Morse, Zachary	X	0.00	64,648.97
Paycheck	08/29/2024	7086	Unmacht III, Ja	X	0.00	64,648.97
Paycheck	08/29/2024	7086	Swatzell, Brandon	x	0.00	64,648.97
Paycheck	08/29/2024	7086	Stalvey, Adam	X	0.00	64,648.97
Paycheck	08/29/2024	7086	Slayton, Preston P	X	0.00	64,648.97
Paycheck	08/29/2024	7086	Schmidt, Wesley	X	0.00	64,648.97

Paycheck   08/29/2024   7086.   Russo, David B.   X	Туре	Date	Num	Name	Cir	Amount	Balance
Paycheck   08/29/2024   7086   Robinson, Case   X	Paycheck	08/29/2024	7086	Russo, David B.	Х	0.00	64,648.97
Paycheck   08/29/2024   7086   Pickett, Michael E. X   0.00   64,648.97   Paycheck   08/29/2024   7086   Harrison, Maguire   X   0.00   64,648.97   Paycheck   08/29/2024   7086   Luna, Carlos L. X   0.00   64,648.97   Paycheck   08/29/2024   7086   Luna, Carlos L. X   0.00   64,648.97   Paycheck   08/29/2024   7086   Luna, Carlos L. X   0.00   64,648.97   Paycheck   08/29/2024   7086   Hunt, Gannon   X   0.00   64,648.97   Paycheck   08/29/2024   7086   Hunt, Gannon   X   0.00   64,648.97   Paycheck   08/29/2024   7086   Hunt, Gannon   X   0.00   64,648.97   Paycheck   08/29/2024   7086   Hermandez, Ferm   X   0.00   64,648.97   Paycheck   08/29/2024   7086   Greenwalt, Davi   X   0.00   64,648.97   Paycheck   08/29/2024   7086   Gribs, Reuben L.   X   0.00   64,648.97   Paycheck   08/29/2024   7086   Glibs, Reuben L.   X   0.00   64,648.97   Paycheck   08/29/2024   7086   Glibs, Reuben L.   X   0.00   64,648.97   Paycheck   08/29/2024   7086   Glibs, Reuben L.   X   0.00   64,648.97   Paycheck   08/29/2024   7086   Glibs, Reuben L.   X   0.00   64,648.97   Paycheck   08/29/2024   7086   Glibs, Reuben L.   X   0.00   64,648.97   Paycheck   08/29/2024   7086   Glibs, Reuben L.   X   0.00   64,648.97   Paycheck   08/29/2024   7086   Glibs, Reuben L.   X   0.00   64,648.97   Paycheck   08/29/2024   7086   Glibs, Reuben L.   X   0.00   64,648.97   Paycheck   08/29/2024   7086   Glibs, Reuben L.   X   0.00   64,648.97   Paycheck   08/29/2024   7086   Glibs, Reuben L.   X   0.00   64,648.97   Paycheck   08/29/2024   7086   Glibs, Reuben L.   X   0.00   64,648.97   Paycheck   08/29/2024   7086   Glibs, Reuben L.   X   0.00   64,648.97	Paycheck	08/29/2024	7086	Robinson, Case	X	0.00	64,648.97
Paycheck   08/29/2024   7086   Palm, Torsten H.   X   0.00   64,648.97   Paycheck   08/29/2024   7086   Luna, Carlos L.   X   0.00   64,648.97   Paycheck   08/29/2024   7086   Jamison Jr., Ric   X   0.00   64,648.97   Paycheck   08/29/2024   7086   Jamison Jr., Ric   X   0.00   64,648.97   Paycheck   08/29/2024   7086   Jamison Jr., Ric   X   0.00   64,648.97   Paycheck   08/29/2024   7086   Hunt, Gannon   X   0.00   0.00   64,648.97   Paycheck   08/29/2024   7086   Hunt, Gannon   X   0.00   0.00   64,648.97   Paycheck   08/29/2024   7086   Hernandez, Fern   X   0.00   0.00   64,648.97   Paycheck   08/29/2024   7086   Drennan, Steven   X   0.00   0.64,648.97   Paycheck   08/29/2024   7086   Drennan, Steven   X   0.00   0.64,648.97   Paycheck   08/29/2024   7086   Gibbs, Rautheu   X   0.00   0.64,648.97   Paycheck   08/29/2024   7086   Gibbs, Rautheu   X   0.00   0.64,648.97   Paycheck   08/29/2024   7086   Gibbs, Matthew   X   0.00   0.64,648.97   Paycheck   08/29/2024   7086   Gibbs, Matthew   X   0.00   0.64,648.97   Paycheck   08/29/2024   7086   Gibs, Matthew   X   0.00   0.64,649.97   Paycheck   08/29/2024   7086   Gibs, Rautheu   X   0.00   0.64,649.97   Paycheck   08/29/2024   7086   Davis, Warren   X   0.00   0.64,649.97   Paycheck   08/29/2024   7086   Davis, Warren   X   0.00   0.64,649.97   Paycheck   08/29/2024   7086   Collins, James   X   0.00   0.64,649.97   Paycheck   08/29/2024   28/20   Collins, James   X   0.00   0.64,649.97   Paycheck   08/29/2024   28/20   Collins, James   X   0.00   0.64,649.97   Paycheck   08/29/2024   28/20   Collins, J	Paycheck	08/29/2024				0.00	64,648.97
Paycheck   08/29/2024   7086   Harrison, Maguire   X   0.00   64,648,97   Paycheck   08/29/2024   7086   Luna, Carlos L. X   0.00   0.64,648,97   Paycheck   08/29/2024   7086   Kester, Alan   X   0.00   0.64,648,97   Paycheck   08/29/2024   7086   Hunt, Gannon   X   0.00   0.64,648,97   Paycheck   08/29/2024   7086   Hunt, Gannon   X   0.00   0.64,648,97   Paycheck   08/29/2024   7086   Hermandez, Fern   X   0.00   0.64,648,97   Paycheck   08/29/2024   7086   Gibbs, Reuthen L.   X   0.00   0.64,648,97   Paycheck   08/29/2024   7086   Gibbs, Reuthen L.   X   0.00   0.64,648,97   Paycheck   08/29/2024   7086   Gibbs, Reuthen L.   X   0.00   0.64,648,97   Paycheck   08/29/2024   7086   Gibs, Matthew L.   X   0.00   0.64,648,97   Paycheck   08/29/2024   7086   Gibs, Matthew L.   X   0.00   0.64,648,97   Paycheck   08/29/2024   7086   Collins, James   X   0.00   0.64,648,97   Paycheck   08/29/2024   7086   Collins, James   X   0.00   0.64,648,97   Paycheck   08/29/2024   7086   Cristian III, Nik   X   0.00   0.64,648,97   Paycheck   08/29/2024   7086   Brooks, Robert W   X   0.00   0.64,648,97   Paycheck   08/29/2024   7086   Brooks, Robert W   X   0.00   0.64,648,97   Paycheck   08/29/2024   7086   Brooks, Robert W   X   0.00   0.64,648,97   Paycheck   08/29/2024   7086   Brooks, Robert W   X   0.00   0.64,648,97   Paycheck   08/29/2024   7086   Brooks, Robert W   X   0.00   0.64,648,97   Paycheck   08/29/2024   7086   Brooks, Robert W   X   0.00   0.64,648,97   Paycheck   08/29/2024   8250   Brooks, Robert W   X   0.00   0.64,648,97   Paycheck   08/29/2024   8250   Brooks, Robert W   X   0.00   0.64,648,97   Paycheck   08/29/2024   8250   Brooks, Robert W   X   0.00   0.64,648,97   Paycheck   08/29/2024							
Paycheck							
Paycheck   08/29/2024   7086   Kester, Alam   X   0.00   64,648,97   Paycheck   08/29/2024   7086   Hunt, Gannon   X   0.00   0.64,648,97   Paycheck   08/29/2024   7086   Hodges, McNeil   X   0.00   0.64,648,97   Paycheck   08/29/2024   7086   Hodges, McNeil   X   0.00   0.64,648,97   Paycheck   08/29/2024   7086   Drennan, Steven   X   0.00   0.64,648,97   Paycheck   08/29/2024   7086   Harnandez, Fern   X   0.00   0.64,648,97   Paycheck   08/29/2024   7086   Greenwalt, Davi   X   0.00   0.64,648,97   Paycheck   08/29/2024   7086   Glibs, Reuben L.   X   0.00   0.64,648,97   Paycheck   08/29/2024   7086   Glibs, Matthew L   X   0.00   0.64,648,97   Paycheck   08/29/2024   7086   Glibs, Matthew L   X   0.00   0.64,648,97   Paycheck   08/29/2024   7086   Glibs, Matthew L   X   0.00   0.64,648,97   Paycheck   08/29/2024   7086   Glibs, Matthew L   X   0.00   0.64,648,97   Paycheck   08/29/2024   7086   Fisk, Benjamin J.   X   0.00   0.64,648,97   Paycheck   08/29/2024   7086   Collins, James   X   0.00   0.64,648,97   Paycheck   08/29/2024   7086   Collins, James   X   0.00   0.64,649,97   Paycheck   08/29/2024   7086   Collins, James   X   0.00   0.64,649,97   Paycheck   08/29/2024   7086   Brooks, Robert W   X   0.00   0.64,649,97   Paycheck   08/29/2024   7086   Black, William A   X   0.00   0.64,649,97   Paycheck   08/29/2024   7086   Black, William A   X   0.00   0.64,649,97   Paycheck   08/29/2024   7086   Black, William A   X   0.00   0.64,649,97   Paycheck   08/29/2024   7086   Black, William A   X   0.00   0.64,649,97   Paycheck   08/29/2024   7086   Black, William A   X   0.00   0.64,649,97   Paycheck   08/29/2024   7086   Black, William A   X   0.00   0.64,649,97   Paycheck   08/29/2024   7086   Black, William A   X   0.00   0.64,649,97   Paycheck   08/29/2024   7086   Black, William A   X   0.00   0.64,649,97   0.65,706,97   0.65,706,97   0.65,706,97   0.65,706,97   0.65,706,97   0.65,706,97   0.65,706,97   0.65,706,97							and the second second second
Paycheck   08/29/2024   7086   Jamison Jr., Ric   X   0.00   64,648.97   Paycheck   08/29/2024   7086   Hunt, Gannon   X   0.00   0.64,648.97   Paycheck   08/29/2024   7086   Hernandez, Ferm   X   0.00   0.64,648.97   Paycheck   08/29/2024   7086   Drennan, Steven   X   0.00   0.64,648.97   Paycheck   08/29/2024   7086   Drennan, Steven   X   0.00   0.64,648.97   Paycheck   08/29/2024   7086   Greenwalt, Davi   X   0.00   0.64,648.97   Paycheck   08/29/2024   7086   Glibbs, Reuben L.   X   0.00   0.64,648.97   Paycheck   08/29/2024   7086   Glibbs, Reuben L.   X   0.00   0.64,648.97   Paycheck   08/29/2024   7086   Glibbs, Reuben L.   X   0.00   0.64,648.97   Paycheck   08/29/2024   7086   Glibs, Matthew L.   X   0.00   0.64,648.97   Paycheck   08/29/2024   7086   Glibs, Matthew L.   X   0.00   0.64,648.97   Paycheck   08/29/2024   7086   Davis, Warren K   X   0.00   0.64,648.97   Paycheck   08/29/2024   7086   Davis, Warren K   X   0.00   0.64,648.97   Paycheck   08/29/2024   7086   Collins, James   X   0.00   0.64,648.97   Paycheck   08/29/2024   7086   Biack, William A   X   0.00   0.64,648.97   Paycheck   08/29/2024   7086   Biack, William A   X   0.00   0.64,648.97   Paycheck   08/29/2024   7086   Biack, William A   X   0.00   0.64,648.97   Paycheck   08/29/2024   7086   Biack, William A   X   0.00   0.64,648.97   Paycheck   08/29/2024   7086   Biack, William A   X   0.00   0.64,648.97   Paycheck   08/29/2024   7086   Biack, William A   X   0.00   0.64,648.97   Paycheck   08/29/2024   7086   Biack, William A   X   0.00   0.64,648.97   Paycheck   08/29/2024   7086   Biack, William A   X   0.00   0.64,648.97   Paycheck   08/29/2024   28/20   Biack   Collins, James   Collins, Jame				and the same of th			Name of the Control o
Paycheck	•						
Paycheck   08/29/2024   7086   Hernandez, Ferm. X   0.00   64,648.97   Paycheck   08/29/2024   7086   Hernandez, Ferm. X   0.00   64,648.97   Paycheck   08/29/2024   7086   Hernandez, Ferm. X   0.00   64,648.97   Paycheck   08/29/2024   7086   Gibs, Reuben L   X   0.00   64,648.97   Paycheck   08/29/2024   7086   Gibs, Reuben L   X   0.00   64,648.97   Paycheck   08/29/2024   7086   Gibs, Reuben L   X   0.00   64,648.97   Paycheck   08/29/2024   7086   Gibs, Reuben L   X   0.00   64,648.97   Paycheck   08/29/2024   7086   Gibs, Reuben L   X   0.00   64,648.97   Paycheck   08/29/2024   7086   Gibs, Reuben L   X   0.00   64,648.97   Paycheck   08/29/2024   7086   Gibs, Reuben L   X   0.00   64,648.97   Paycheck   08/29/2024   7086   Gibs, Reuben L   X   0.00   64,648.97   Paycheck   08/29/2024   7086   Collins, James X   0.00   64,648.97   Paycheck   08/29/2024   7086   Collins, James X   0.00   64,648.97   Paycheck   08/29/2024   7086   Biack, William A   X   0.00   64,648.97   Paycheck   08/29/2024   7086   Biack, William A   X   0.00   64,648.97   Paycheck   08/29/2024   7086   Biack, William A   X   0.00   64,648.97   Paycheck   08/29/2024   7086   Biack, William A   X   0.00   64,648.97   Paycheck   08/29/2024   7086   Biack, William A   X   0.00   64,648.97   Paycheck   08/29/2024   7086   Biack, William A   X   0.00   64,648.97   Paycheck   08/29/2024   7086   Biack, William A   X   0.00   64,648.97   Paycheck   08/29/2024   7086   Biack, William A   X   0.00   64,648.97   Paycheck   08/29/2024   7086   Biack, William A   X   0.00   64,648.97   Paycheck   08/29/2024   7086   Biack, William A   X   0.00   64,648.97   Paycheck   08/29/2024   7086   Biack, William A   X   0.00   64,648.97   Paycheck   08/29/2024   8250   Biack, William A   X   0.00   64,648.97   Paycheck   08/29/2024   8250   Biack, William A   X   0.00   64,648.97   Paycheck   08/29/2024   8250   Biack, William A   X   0.00   64,648.97   Paycheck   08/29/2024							
Paycheck   08/29/2024   7086   Hermandez, Fern   X   0.00   64,648.97   Paycheck   08/29/2024   7086   Harper, Tyler   X   0.00   64,648.97   Paycheck   08/29/2024   7086   Greenwalt, Davl   X   0.00   64,648.97   Paycheck   08/29/2024   7086   Gibbs, Reuben L.   X   0.00   64,648.97   Paycheck   08/29/2024   7086   Gibbs, Matthew L   X   0.00   64,648.97   Paycheck   08/29/2024   7086   Gibbs, Matthew L   X   0.00   64,648.97   Paycheck   08/29/2024   7086   Gibs, Matthew L   X   0.00   64,648.97   Paycheck   08/29/2024   7086   Fisk, Benjamin J.   X   0.00   64,648.97   Paycheck   08/29/2024   7086   Fisk, Benjamin J.   X   0.00   64,648.97   Paycheck   08/29/2024   7086   Collins, James   X   0.00   64,648.97   Paycheck   08/29/2024   7086   Collins, James   X   0.00   64,648.97   Paycheck   08/29/2024   7086   Balck, William A   X   0.00   64,648.97   Paycheck   08/29/2024   7086   Balck, William A   X   0.00   64,648.97   Paycheck   08/29/2024   7086   Balck, William A   X   0.00   64,648.97   Paycheck   08/29/2024   7086   Balck, William A   X   0.00   64,648.97   Paycheck   08/29/2024   7086   Balck, William A   X   0.00   64,648.97   Paycheck   08/29/2024   7086   Balck, William A   X   0.00   64,648.97   Paycheck   08/29/2024   7086   Balck, William A   X   0.00   64,648.97   Paycheck   08/29/2024   7086   Balck, William A   X   0.00   64,648.97   Paycheck   08/29/2024   7086   Balck, William A   X   0.00   64,648.97   Paycheck   08/29/2024   7086   Balck, William A   X   0.00   64,648.97   Paycheck   08/29/2024   7086   Balck, William A   X   0.00   64,648.97   Paycheck   08/29/2024   2850   Balck, William A   X   0.00   64,648.97   Paycheck   08/29/2024   2850   Balck, William A   X   0.00   64,648.97   Paycheck   08/29/2024   2850   Balck, William A   X   0.00   64,648.97   Paycheck   08/29/2024   2850   Balck, William A   X   0.00   64,648.97   Paycheck   08/29/2024   2850   Balck, William A   X   0.00   64,648	The state of the s						
Paycheck							
Paycheck   08/29/2024   7086   Harper, Tyler   X   0.00				and the same of th			and the second second
Paycheck							
Paycheck							
Paycheck   08/29/2024   7086   Gia, Brandon   X   0.00   64,648.97   Paycheck   08/29/2024   7086   Fisk, Benjamin J. X   0.00   64,648.97   Paycheck   08/29/2024   7086   Davis, Warren K   X   0.00   64,648.97   Paycheck   08/29/2024   7086   Collins, James   X   0.00   64,648.97   Paycheck   08/29/2024   7086   Collins, James   X   0.00   64,648.97   Paycheck   08/29/2024   7086   Brooks, Robert W   X   0.00   64,648.97   Paycheck   08/29/2024   7086   Brooks, Robert W   X   0.00   64,648.97   Paycheck   08/29/2024   7086   Bain, Chuck A   X   0.00   64,648.97   Paycheck   08/29/2024   7086   Bain, Chuck A   X   0.00   64,648.97   Paycheck   08/29/2024   7086   Bain, Chuck A   X   0.00   64,648.97   Paycheck   08/29/2024   7086   Bain, Chuck A   X   0.00   64,648.97   Paycheck   08/29/2024   7086   Allen, Michael W   X   0.00   64,648.97   Paycheck   08/29/2024   7086   Allen, Michael W   X   0.00   64,648.97   Paycheck   08/29/2024   7086   Bain, Chuck A   X   0.00   64,648.97   Paycheck   08/29/2024   7086   Allen, Michael W   X   0.00   64,648.97   Paycheck   08/29/2024   7086   Bain, Chuck A   X   0.00   64,648.97   Paycheck   08/29/2024   7086   Bain, Chuck A   X   0.00   64,648.97   Paycheck   08/30/2024   7086   Bain, Chuck A   X   0.00   64,648.97   Paycheck   08/30/2024   2240   Elliott Riggs   46.00   2.277,112.55   Elliott Riggs   46.00   2.255.11   Elliott Riggs   46.00   2.255.11   Elliott Riggs   46.00   46,249.11   Elliott Riggs   46.00   46,	According to the contract of t						50
Paycheck   08/29/2024   7086   Fisk, Benjamin J. X   0.00   64,648.97   Paycheck   08/29/2024   7086   Collins, James   X   0.00   64,648.97   Paycheck   08/29/2024   7086   Black, William A   X   0.00   64,648.97   Paycheck   08/29/2024   7086   Black, William A   X   0.00   64,648.97   Paycheck   08/29/2024   7086   Black, William A   X   0.00   64,648.97   Paycheck   08/29/2024   7086   Allen, Milchael W. X   0.00   64,648.97   Paycheck   08/29/2024   7086   Allen, Milchael W. X   0.00   64,648.97   Paycheck   08/29/2024   7086   Allen, Milchael W. X   0.00   64,648.97   Paycheck   08/29/2024   7086   Modrell, Ian P.   X   0.00   65,706.97   Paycheck   08/29/2024   7086   Modrell, Ian P.   X   0.00   65,706.97   Total Cleared Transactions   Checks and Payments - 16 items   Check   03/07/2024   8240   Elliott Riggs   46,00   -235.11   Ellipmt-Check   03/07/2024   8250   Securis   45,226.00   45,461.11   Ellipmt-Check   08/08/2024   8250   Elliott Riggs   46,00   -235.11   Ellipmt-Check   08/29/2024   8250   Elliott Riggs   -138.00   46,249.11   Ellipmt-Check   08/29/2024   8250   Pinewood Fire Di   9,856.75   56,105.86   Ellipmt-Check   08/29/2024   8250   Vestis   47,70   63,360.52   Ellipmt-Check   08/29/2024   8250   Vestis   47,57   64,264.72   Ellipmt-Check   08/29/2024   8250   Vestis   47,57   54,264.72   Ellipmt-Check   08/29/2024   8250   Vestis   47,57   54,264.72   Ellipmt-Check   08/29/2024   8250   Vestis   47,57   54,264.72   Ellipmt-Check   08/29/2024   8250   Ve	10.00 mg	08/29/2024	7086	Gibbs, Matthew L	X	0.00	
Paycheck	Paycheck	08/29/2024	7086	Gia, Brandon		0.00	64,648.97
Paycheck	Paycheck	08/29/2024	7086	Fisk, Benjamin J.	Χ	0.00	64,648.97
Paycheck   08/29/2024   7086   Christian III, Nik   X   0.00   64,648.97   Paycheck   08/29/2024   7086   Brooks, Robert W   X   0.00   64,648.97   Paycheck   08/29/2024   7086   Black, William A   X   0.00   64,648.97   Paycheck   08/29/2024   7086   Blan, Chuck A   X   0.00   64,648.97   Paycheck   08/29/2024   7086   Allen, Michael W   X   0.00   64,648.97   Paycheck   08/29/2024   7086   Allen, Michael W   X   0.00   64,648.97   Paycheck   08/29/2024   7086   Allen, Michael W   X   0.00   64,648.97   Deposit   08/30/2024   X   1,058.00   65,706.97   Total Deposits and Credits   65,706.97   65,706.97   65,706.97   Colored Transactions   470,501.50   470,501	Paycheck	08/29/2024	7086	Davis, Warren K		0.00	64,648.97
Paycheck   08/29/2024   7086   Brooks, Robert W   X   0.00   64,648.97   Paycheck   08/29/2024   7086   Black, William A   X   0.00   64,648.97   Paycheck   08/29/2024   7086   Bain, Chuck A   X   0.00   64,648.97   Paycheck   08/29/2024   7086   Allen, Michael W   X   0.00   64,648.97   Paycheck   08/29/2024   7086   Modrell, Ian P   X   0.00   64,648.97   Deposit   08/30/2024   7086   Modrell, Ian P   X   0.00   65,706.97    Total Deposits and Credits   65,706.97   65,706.97    Total Cleared Transactions   -470,501.50   -470,501.50   Cleared Balance   -470,501.50   -470,501.50    Check and Payments - 16 items   -16 items   -							
Paycheck   08/29/2024   7086   Black, William A   X   0.00   64,648.97   Paycheck   08/29/2024   7086   Bain, Chuck A   X   0.00   64,648.97   Paycheck   08/29/2024   7086   Allen, Michael W   X   0.00   64,648.97   Paycheck   08/29/2024   7086   Modrell, Ian P   X   0.00   64,648.97   Deposit   08/30/2024   7086   Modrell, Ian P   X   0.00   65,706.97   Total Deposits and Credits   65,706.97   65,706.97   Total Cleared Transactions   -470,501.50   -470,501.50    Cleared Balance   -470,501.50   -470,501.50    Cleared Balance   -470,501.50   -470,501.50    Cleared Balance   -470,501.50   -470,501.50    Cleared Transactions   -470,501.50   -470,501.50    Cleared Balance   -470,501.50   -470,501.50    Checks and Payments - 16 items   -470,501.50   -470,501.50    Check   03/06/2023   EFT   Coconino Count   -189,11   -189,11   -189,11    Check   03/07/2024   8250   Elliott Riggs   -46,00   -235,11    Bill Pmt -Check   08/08/2024   8250   Flagstaff Medical   -650.00   -46,111.11    Check   08/27/2024   8250   Elliott Riggs   -138,00   -46,249,111    Bill Pmt -Check   08/29/2024   8250   Elliott Riggs   -138,00   -46,249,111    Check   08/29/2024   8250   Elliott Riggs   -138,00   -46,366,786    Bill Pmt -Check   08/29/2024   8250   Elliott Riggs   -138,00   -46,366,786    Bill Pmt -Check   08/29/2024   8250   Elliott Riggs   -138,00   -46,366,786    Check   08/29/2024   8250   Elliott Riggs   -138,00   -46,366,786    Deposits and Credits - 1 item   Check   09/21/2023   8240   Check   09/21/2023   8240   Check   09/21/2023   8240   Check							
Paycheck   08/29/2024   7086   Allen, Michael W. X   0.00   64,648.97   Paycheck   08/29/2024   7086   Allen, Michael W. X   0.00   64,648.97   Paycheck   08/29/2024   7086   Modrell, Ian P. X   0.00   64,648.97   Deposit   08/30/2024   7086   Modrell, Ian P. X   0.00   64,648.97   Deposit   08/30/2024   7086   Modrell, Ian P. X   1,058.00   65,706.97    Total Deposits and Credits   G65,706.97   G65,706.97    Total Cleared Transactions   -470,501.50   -470,501.50    Cleared Balance   -470,501.50   -470,501.50    Check   03/06/2023   EFT   Coconino Count   -189,11   -189,11   Check   03/07/2024   8250   Elliott Riggs   -46,00   -235,11   Bill Pmt -Check   07/03/2024   8250   Flagstaff Medical   -650.00   -46,111.11   Bill Pmt -Check   08/29/2024   8250   Flagstaff Medical   -650.00   -46,111.11   Bill Pmt -Check   08/29/2024   8250   Flagstaff Medical   -9,856.75   -56,105.86   Bill Pmt -Check   08/29/2024   8250   Atomic Pest Con   -2,762.00   -58,867.86   Bill Pmt -Check   08/29/2024   8250   Atomic Pest Con   -2,762.00   -58,867.86   Bill Pmt -Check   08/29/2024   8250   United Summit F   -1,433.19   -63,002.82   Liability Check   08/29/2024   8250   United Summit F   -1,433.19   -63,002.82   Liability Check   08/29/2024   8250   United Summit F   -1,433.19   -63,002.82   Bill Pmt -Check   08/29/2024   8250   United Summit F   -1,433.19   -63,002.82   Bill Pmt -Check   08/29/2024   8250   Support Paymen   -292.65   -63,983.17   Bill Pmt -Check   08/29/2024   8250   Support Paymen   -292.65   -63,983.17   Bill Pmt -Check   08/29/2024   8250   Right Water Hau   -116.00   -64,217.15   Bill Pmt -Check   08/29/2024   8250   Linde Gas & Equ   -41.97   -64,306.69    Total Checks and Payments   -64,306.69   -64,306.69    Total Deposits and Credits - 1 item   Check   09/21/2023   8240   Zachary Morse   -0.00   -0.00    Total Uncleared Transactions   -64,306.69   -64,306.69   -64,306.69							
Paycheck         08/29/2024         7086         Allen, Michael W.         X         0.00         64,648.97           Paycheck         08/30/2024         7086         Modrell, Ian P.         X         0.00         64,648.97           Deposit         08/30/2024         X         1,058.00         65,706.97           Total Deposits and Credits         65,706.97         65,706.97           Total Cleared Transactions         -470,501.50         -470,501.50           Cleaced Balance         -470,601.50         2,277,112.55           Uncleared Transactions           Check and Payments - 16 items           Check and Payments - 16 items           Check 03/07/2024         8240         Elliott Riggs         -470,501.50         -189.11         -189.11           Check 03/07/2024         8250         Elliott Riggs         -46.00         -235.11         -29.60         -25.21           Bill Pmt -Check 08/29/2024         8250         Elliott Riggs         -138.00         -46,141.11         -41.11         -41.11         -41.11         -41.11         -41.11         -41.11         -41.11         -41.11         -41.11         -41.11         -41.11         -41.11         -41.11<				described and the production of the production o			ACAD SALESCON DEBLOOMS
Paycheck	50						to an analysis of the second
Deposit							
Total Deposits and Credits 65,706.97  Total Cleared Transactions -470,501.50 -470,501.50  Cleared Balance -470,501.50 -470,501.50  Checks and Payments - 16 items  Check 03/06/2023 EFT Coconino Count189.11 -189.11  Clieck 03/07/2024 8240 Elliott Riggs -46.00 -235.11  Bill Pmt -Check 07/03/2024 8250 Securis -45,226.00 -45,461.11  Bill Pmt -Check 08/08/2024 8250 Flagstaff Medical6650.00 -46,111.11  Check 08/29/2024 8250 Pinewood Fire Di9,856.75 -56,105.86  Bill Pmt -Check 08/29/2024 8250 Atomic Pest Con2,762.00 -58,867.86  Liability Check 08/29/2024 8250 Vationide Trust2,701.77 -61,569.63  Liability Check 08/29/2024 8250 United Summit F1,433.19 -63,002.82  Liability Check 08/29/2024 8250 Support Paymen347.70 -63,350.52  Bill Pmt -Check 08/29/2024 8250 Support Paymen292.65 -63,983.17  Bill Pmt -Check 08/29/2024 8250 Support Paymen41.97 -64,306.69  Total Checks and Payments -64,306.69 -64,306.69  Total Checks and Payments -64,306.69 -64,306.69  Total Deposits and Credits - 1 item  Check 09/21/2023 8240 Zachary Morse -0.00 0.00  Total Uncleared Transactions -64,306.69 -64,306.69			7000	Modrell, Ian P.			
Total Cleared Transactions			_		^	2 2 2 2 2 2 2	
Cleared Balance         -470,501.50         2,277,112.55           Uncleared Transactions Checks and Payments - 16 items           Check         03/06/2023         EFT         Coconino Count         -189,11         -189,11           Check         03/07/2024         8240         Elliott Riggs         -46,00         -235,11           Bill Pmt -Check         07/03/2024         8250         Securis         -45,226.00         -45,461.11           Check         08/08/2024         8250         Flagstaff Medical         -650.00         -46,111.11           Check         08/27/2024         8250         Elliott Riggs         -138.00         -46,249.11           Bill Pmt -Check         08/29/2024         8250         Pinewood Fire Di         -9,856.75         -56,105.86           Bill Pmt -Check         08/29/2024         8250         Painewood Fire Di         -2,762.00         -58,867.86           Liability Check         08/29/2024         8250         Nationwide Trust         -2,701.77         -61,569.63           Liability Check         08/29/2024         8250         Support Paymen         -347.70         -63,350.52           Bill Pmt -Check         08/29/2024         8250         Support Paymen	· ·		5				
Uncleared Transactions           Checks and Payments - 16 items           Check         03/06/2023         EFT         Coconino Count         -189.11         -189.11           Check         03/07/2024         8240         Elliott Riggs         -46.00         -235.11           Bill Pmt -Check         07/03/2024         8250         Securis         -45,226.00         -45,461.11           Check         08/27/2024         8250         Flagstaff Medical         -650.00         -46,111.11           Check         08/27/2024         8250         Flagstaff Medical         -650.00         -46,249.11           Bill Pmt -Check         08/29/2024         8250         Pinewood Fire Di         -9,856.75         -56,105.86           Bill Pmt -Check         08/29/2024         8250         Nationwide Trust         -2,762.00         -58,867.86           Liability Check         08/29/2024         8250         Nationwide Trust         -2,701.77         -61,569.63           Liability Check         08/29/2024         8250         United Summit F         -1,433.19         -63,002.82           Liability Check         08/29/2024         8250         Support Paymen         -347.70         -63,350.52	Total Cleare	d Transactions				-470,501.50	-470,501.50
Checks and Payments - 16 items           Check         03/06/2023         EFT         Coconino Count         -189.11         -189.11         -189.11           Check         03/07/2024         8240         Elliott Riggs         -46.00         -235.11           Bill Pmt -Check         07/03/2024         8250         Securis         -45,226.00         -45,461.11           Bill Pmt -Check         08/27/2024         8250         Flagstaff Medical         -650.00         -46,111.11           Check         08/27/2024         8250         Elliott Riggs         -138.00         -46,249.11           Bill Pmt -Check         08/29/2024         8250         Pinewood Fire Di         -9,856.75         -56,105.86           Bill Pmt -Check         08/29/2024         8250         Atomic Pest Con         -2,762.00         -58,867.86           Liability Check         08/29/2024         8250         Nationwide Trust         -2,701.77         -61,569.63           Liability Check         08/29/2024         8250         Nationwide Trust         -1,433.19         -63,002.82           Liability Check         08/29/2024         8250         Support Paymen         -347.70         -63,350.52           Bill Pmt -Check	Cleared Balance					-470,501.50	2,277,112.55
Check         03/06/2023         EFT         Coconino Count         -189.11         -189.11           Check         03/07/2024         8240         Elliott Riggs         -46.00         -235.11           Bill Pmt -Check         07/03/2024         8250         Flagstaff Medical         -650.00         -45,461.11           Bill Pmt -Check         08/27/2024         8250         Flagstaff Medical         -650.00         -46,111.11           Check         08/27/2024         8250         Flagstaff Medical         -9,856.75         -56,105.86           Bill Pmt -Check         08/29/2024         8250         Pinewood Fire Di         -9,856.75         -56,105.86           Bill Pmt -Check         08/29/2024         8250         Atomic Pest Con         -2,762.00         -58,867.86           Liability Check         08/29/2024         8250         Nationwide Trust         -2,762.00         -58,867.86           Liability Check         08/29/2024         8250         United Summit F         -1,433.19         -63,002.82           Liability Check         08/29/2024         8250         Support Paymen         -347.70         -63,350.52           Bill Pmt -Check         08/29/2024         8250         Support Paymen							
Check		rare to Day Norway Prescribe		0		400.44	400.44
Bill Pmt - Check         07/03/2024         8250         Securis         -45,226.00         -45,461.11           Bill Pmt - Check         08/08/2024         8250         Flagstaff Medical         -650.00         -46,111.11           Check         08/27/2024         8250         Elliott Riggs         -138.00         -46,249.11           Bill Pmt - Check         08/29/2024         8250         Pinewood Fire Di         -9,856.75         -56,105.86           Bill Pmt - Check         08/29/2024         8250         Atomic Pest Con         -2,762.00         -58,867.86           Liability Check         08/29/2024         8250         Nationwide Trust         -2,701.77         -61,569.63           Liability Check         08/29/2024         8250         Support Paymen         -347.70         -63,300.282           Liability Check         08/29/2024         8250         Support Paymen         -347.70         -63,350.52           Bill Pmt - Check         08/29/2024         8250         Support Paymen         -340.00         -63,990.52           Liability Check         08/29/2024         8250         Support Paymen         -292.65         -63,983.17           Bill Pmt - Check         08/29/2024         8250         Right W							
Bill Pmt -Check   08/08/2024   8250   Flagstaff Medical   -650.00   -46,111.11							
Check         08/27/2024         8250         Elliott Riggs         -138.00         -46,249.11           Bill Pmt -Check         08/29/2024         8250         Pinewood Fire Di         -9,856.75         -56,105.86           Bill Pmt -Check         08/29/2024         8250         Atomic Pest Con         -2,762.00         -58,867.86           Liability Check         08/29/2024         8250         Nationwide Trust         -2,701.77         -61,569.63           Liability Check         08/29/2024         8250         United Summit F         -1,433.19         -63,002.82           Liability Check         08/29/2024         8250         Support Paymen         -347.70         -63,350.52           Bill Pmt -Check         08/29/2024         8250         Peak Heart & Va         -340.00         -63,690.52           Liability Check         08/29/2024         8250         Support Paymen         -292.65         -63,983.17           Bill Pmt -Check         08/29/2024         8250         Support Paymen         -292.65         -63,983.17           Bill Pmt -Check         08/29/2024         8250         City of Flagstaff         -117.98         -64,101.15           Bill Pmt -Check         08/29/2024         8250         Vestis							
Bill Pmt -Check         08/29/2024         8250         Pinewood Fire Di         -9,856.75         -56,105.86           Bill Pmt -Check         08/29/2024         8250         Atomic Pest Con         -2,762.00         -58,867.86           Liability Check         08/29/2024         8250         Nationwide Trust         -2,701.77         -61,569.63           Liability Check         08/29/2024         8250         United Summit F         -1,433.19         -63,002.82           Liability Check         08/29/2024         8250         Support Paymen         -347.70         -63,350.52           Bill Pmt -Check         08/29/2024         8250         Peak Heart & Va         -340.00         -63,690.52           Liability Check         08/29/2024         8250         Support Paymen         -292.65         -63,983.17           Bill Pmt -Check         08/29/2024         8250         City of Flagstaff         -117.98         -64,101.15           Bill Pmt -Check         08/29/2024         8250         Right Water Hau         -116.00         -64,2217.15           Bill Pmt -Check         08/29/2024         8250         Linde Gas & Equ         -41.97         -64,306.69           Deposits and Credits - 1 item <t< td=""><td></td><td></td><td></td><td></td><td></td><td></td><td></td></t<>							
Bill Pmt -Check       08/29/2024       8250       Atomic Pest Con       -2,762.00       -58,867.86         Liability Check       08/29/2024       8250       Nationwide Trust       -2,701.77       -61,569.63         Liability Check       08/29/2024       8250       United Summit F       -1,433.19       -63,002.82         Liability Check       08/29/2024       8250       Support Paymen       -347.70       -63,350.52         Bill Pmt -Check       08/29/2024       8250       Peak Heart & Va       -340.00       -63,690.52         Liability Check       08/29/2024       8250       Support Paymen       -292.65       -63,983.17         Bill Pmt -Check       08/29/2024       8250       Support Paymen       -292.65       -63,983.17         Bill Pmt -Check       08/29/2024       8250       Right Water Hau       -117.98       -64,101.15         Bill Pmt -Check       08/29/2024       8250       Vestis       -47.57       -64,264.72         Bill Pmt -Check       08/29/2024       8250       Linde Gas & Equ       -41.97       -64,306.69         Deposits and Credits - 1 item         Check       09/21/2023       8240       Zachary Morse-       0.00       0.00							
Liability Check         08/29/2024         8250         United Summit F         -1,433.19         -63,002.82           Liability Check         08/29/2024         8250         Support Paymen         -347.70         -63,350.52           Bill Pmt -Check         08/29/2024         8250         Peak Heart & Va         -340.00         -63,690.52           Liability Check         08/29/2024         8250         Support Paymen         -292.65         -63,983.17           Bill Pmt -Check         08/29/2024         8250         City of Flagstaff         -117.98         -64,101.15           Bill Pmt -Check         08/29/2024         8250         Right Water Hau         -116.00         -64,217.15           Bill Pmt -Check         08/29/2024         8250         Vestis         -47.57         -64,264.72           Bill Pmt -Check         08/29/2024         8250         Linde Gas & Equ         -64,306.69         -64,306.69           Deposits and Credits - 1 item           Check         09/21/2023         8240         Zachary Morse-         0.00         0.00           Total Uncleared Transactions         -64,306.69         -64,306.69         -64,306.69	Bill Pmt -Check	08/29/2024	8250	Atomic Pest Con			
Liability Check         08/29/2024         8250         Support Paymen         -347.70         -63,350.52           Bill Pmt -Check         08/29/2024         8250         Peak Heart & Va         -340.00         -63,690.52           Liability Check         08/29/2024         8250         Support Paymen         -292.65         -63,983.17           Bill Pmt -Check         08/29/2024         8250         City of Flagstaff         -117.98         -64,101.15           Bill Pmt -Check         08/29/2024         8250         Right Water Hau         -116.00         -64,217.15           Bill Pmt -Check         08/29/2024         8250         Vestis         -47.57         -64,264.72           Bill Pmt -Check         08/29/2024         8250         Linde Gas & Equ         -41.97         -64,306.69           Total Checks and Payments         -64,306.69         -64,306.69           Deposits and Credits - 1 item           Check         09/21/2023         8240         Zachary Morse-         0.00         0.00           Total Uncleared Transactions         -64,306.69         -64,306.69	Liability Check	08/29/2024	8250	Nationwide Trust		-2,701.77	-61,569.63
Bill Pmt -Check         08/29/2024         8250         Peak Heart & Va         -340.00         -63,690.52           Liability Check         08/29/2024         8250         Support Paymen         -292.65         -63,983.17           Bill Pmt -Check         08/29/2024         8250         City of Flagstaff         -117.98         -64,101.15           Bill Pmt -Check         08/29/2024         8250         Right Water Hau         -116.00         -64,217.15           Bill Pmt -Check         08/29/2024         8250         Vestis         -47.57         -64,264.72           Bill Pmt -Check         08/29/2024         8250         Linde Gas & Equ         -41.97         -64,306.69           Total Checks and Payments         -64,306.69         -64,306.69           Deposits and Credits - 1 item           Check         09/21/2023         8240         Zachary Morse-         0.00         0.00           Total Deposits and Credits         0.00         0.00         -64,306.69           Total Uncleared Transactions         -64,306.69         -64,306.69							
Liability Check         08/29/2024         8250         Support Paymen         -292.65         -63,983.17           Bill Pmt -Check         08/29/2024         8250         City of Flagstaff         -117.98         -64,101.15           Bill Pmt -Check         08/29/2024         8250         Right Water Hau         -116.00         -64,217.15           Bill Pmt -Check         08/29/2024         8250         Vestis         -47.57         -64,264.72           Bill Pmt -Check         08/29/2024         8250         Linde Gas & Equ         -41.97         -64,306.69           Deposits and Credits - 1 item           Check         09/21/2023         8240         Zachary Morse-         0.00         0.00           Total Deposits and Credits         0.00         0.00         0.00           Total Uncleared Transactions         -64,306.69         -64,306.69		08/29/2024				-347.70	
Bill Pmt -Check         08/29/2024         8250         City of Flagstaff         -117.98         -64,101.15           Bill Pmt -Check         08/29/2024         8250         Right Water Hau         -116.00         -64,217.15           Bill Pmt -Check         08/29/2024         8250         Vestis         -47.57         -64,264.72           Bill Pmt -Check         08/29/2024         8250         Linde Gas & Equ         -41.97         -64,306.69           Total Checks and Payments         -64,306.69         -64,306.69           Deposits and Credits - 1 item           Check         09/21/2023         8240         Zachary Morse-         0.00         0.00           Total Deposits and Credits         0.00         0.00         0.00           Total Uncleared Transactions         -64,306.69         -64,306.69							
Bill Pmt -Check 08/29/2024 8250 Right Water Hau         -116.00 -64,217.15           Bill Pmt -Check 08/29/2024 8250 Vestis -47.57 -64,264.72         -47.57 -64,264.72           Bill Pmt -Check 08/29/2024 8250 Linde Gas & Equ         -41.97 -64,306.69           Total Checks and Payments -64,306.69           Deposits and Credits - 1 item           Check 09/21/2023 8240 Zachary Morse-         0.00 0.00           Total Deposits and Credits - 1 item         0.00 0.00           Total Uncleared Transactions -64,306.69         -64,306.69							
Bill Pmt - Check 08/29/2024 8250 Vestis -47.57 -64,264.72           Bill Pmt - Check 08/29/2024 8250 Linde Gas & Equ41.97 -64,306.69           Total Checks and Payments -64,306.69           Deposits and Credits - 1 item           Check 09/21/2023 8240 Zachary Morse- 0.00 -0.00         0.00 -0.00           Total Deposits and Credits - 1 item         0.00 -0.00         0.00 -0.00           Total Uncleared Transactions -64,306.69         -64,306.69         -64,306.69							
Bill Pmt - Check 08/29/2024 8250 Linde Gas & Equ         -41.97         -64,306.69           Total Checks and Payments         -64,306.69         -64,306.69           Deposits and Credits - 1 item           Check 09/21/2023 8240 Zachary Morse-         0.00         0.00           Total Deposits and Credits         0.00         0.00           Total Uncleared Transactions         -64,306.69         -64,306.69				100 to 10			
Total Checks and Payments         -64,306.69         -64,306.69           Deposits and Credits - 1 item           Check         09/21/2023         8240         Zachary Morse-         0.00         0.00           Total Deposits and Credits         0.00         0.00         0.00           Total Uncleared Transactions         -64,306.69         -64,306.69							0.50
Deposits and Credits - 1 item           Check         09/21/2023         8240         Zachary Morse-         0.00         0.00           Total Deposits and Credits         0.00         0.00           Total Uncleared Transactions         -64,306.69         -64,306.69				Linde Gas & Equ			
Check         09/21/2023         8240         Zachary Morse-         0.00         0.00           Total Deposits and Credits         0.00         0.00           Total Uncleared Transactions         -64,306.69         -64,306.69		•				-64,306.69	-64,306.69
Total Deposits and Credits 0.00 0.00  Total Uncleared Transactions -64,306.69				Zachary Morse-		0.00	0.00
Total Uncleared Transactions -64,306.69 -64,306.69	Total Dep	osits and Credit	S			0.00	0.00
<del></del>						-64,306.69	
	Register Balance						

Туре	Date	Num	Name	Clr	Amount	Balance
New Transa	ctions					
Checks a	nd Payments -	10 items				
Check	09/05/2024	8250	National Bank of		-13,240.04	-13,240.04
Bill Pmt -Check	09/05/2024	8250	ESO / Firehouse		-6,943.39	-20,183.43
Bill Pmt -Check	09/05/2024	8250	LN Curtis & Sons		-4,589.28	-24,772.71
Bill Pmt -Check	09/05/2024	8250	HANDTEVY		-2,353.84	-27,126.55
Bill Pmt -Check	09/05/2024	8250	APS		-2,169.73	-29,296.28
Bill Pmt -Check	09/05/2024	8250	AT&T Mobility		-411.24	-29,707.52
Bill Pmt -Check	09/05/2024	8250	Optimum Busine		-341.66	-30,049,18
Bill Pmt -Check	09/05/2024	8250	Life Assist, Inc		-244.69	-30,293.87
Bill Pmt -Check	09/05/2024	8250	Right Water Hau		-221.00	-30,514.87
Bill Pmt -Check	09/05/2024	8250	East Flagstaff F		-150.00	-30,664.87
Total Che	cks and Payme	nts			-30,664.87	-30,664.87
Total New T	ransactions				-30,664.87	-30,664.87
Ending Balance				****	-565,473.06	2,182,140.99

11:42 AM 09/05/24

#### **Summit Fire District Reconciliation Summary**

102 OWA Account, Period Ending 08/31/2024

	Aug 31, 24	
Beginning Balance Cleared Transactions		195,688.47
Checks and Payments - 6 items Deposits and Credits - 6 items	-10,731.49 36,346.78	
<b>Total Cleared Transactions</b>	25,615.29	
Cleared Balance		221,303.76
Uncleared Transactions Deposits and Credits - 1 item	14,664.77	
<b>Total Uncleared Transactions</b>	14,664.77	
Register Balance as of 08/31/2024		235,968.53
Ending Balance		235,968.53

OWA Recoralled 9/5/24

102 OWA Account, Period Ending 08/31/2024

Туре	Date	Num	Name	Clr	Amount	Balance
Beginning Balar	nce			-		195,688.47
Cleared Tra	nsactions					155,000.47
Checks a	ind Payments -	6 items				
Paycheck	08/15/2024	8451	Pickett, Michael E.	X	-6,667.58	-6.667.58
Liability Check	08/15/2024	EFT	United States Tr	X	-1,892.32	-8,559.90
Liability Check	08/15/2024	EFT	Arizona Departm	X	-216.01	-8,775.91
Liability Check	08/22/2024		QuickBooks Pay	X	-1,679.07	-10,454.98
Liability Check	08/23/2024	EFT	United States Tr	X	-218.80	-10,673,78
Liability Check	08/23/2024	EFT	Arizona Departm	X	-57.71	-10,731.49
Total Che	cks and Payme	nts			-10,731.49	-10,731.49
Deposits	and Credits - 6	items				
Deposit	07/30/2024			X	10,856.07	10.856.07
Deposit	08/01/2024			X	182.40	11,038.47
Deposit	08/06/2024			X	4.309.38	15.347.85
Deposit	08/07/2024			X	7,556.74	22,904.59
Deposit	08/12/2024			X	13,442.19	36,346.78
Paycheck	08/23/2024	7086	Harrison, Maguire	Χ	0.00	36,346.78
Total Deposits and Credits				36,346.78	36,346.78	
Total Cleared	d Transactions				25,615.29	25,615.29
Cleared Balance					25,615.29	221,303.76
	and Credits - 1	item				
Deposit	08/30/2024				14,664.77	14,664.77
Total Depo	osits and Credits	5			14,664.77	14,664.77
Total Uncleared Transactions				14,664.77	14,664.77	
Register Balance as of 08/31/2024				40,280.06	235,968.53	
Ending Balance		3			40,280.06	235,968.53

11:36 AM 09/05/24

### **Summit Fire District Reconciliation Summary**

120 Capital Fund, Period Ending 08/31/2024

	Aug 31, 24		
Beginning Balance Cleared Transactions		120,044.52	
Deposits and Credits - 1 item	126.64		
<b>Total Cleared Transactions</b>	126.64		
Cleared Balance		120,171.16	
Register Balance as of 08/31/2024	\$	120,171.16	
Ending Balance		120,171.16	

Capital Fund Reconcileal 915/24

11:37 AM 09/05/24

### Summit Fire District Reconciliation Summary

136 Westside Capital Fund, Period Ending 08/31/2024

	Aug 31, 24		
Beginning Balance Cleared Transactions	438,719.52		
Deposits and Credits - 1 item	418.05		
<b>Total Cleared Transactions</b>	418.05		
Cleared Balance	439,137.57		
Register Balance as of 08/31/2024	439,137.57		
Ending Balance	439.137.57		

Westade

Recorded 9/5/24

11:38 AM 09/05/24

#### **Summit Fire District Reconciliation Summary**

150 Emergency Fund, Period Ending 08/31/2024

Aug 31, 24 **Beginning Balance** 269,075.35 **Cleared Transactions** Deposits and Credits - 1 item 256.40 **Total Cleared Transactions** 256.40 Cleared Balance 269,331.75 Register Balance as of 08/31/2024 269,331.75 **Ending Balance** 269,331.75

Emergency Fund Recoralled 9/5/24

11:51 AM 09/05/24

#### **Summit GO Bond Account Reconciliation Summary**

300315 Debt Services Account, Period Ending 08/31/2024

	Aug 31, 24
Beginning Balance	12,593.23
Cleared Transactions Deposits and Credits - 1 item	482.78
Total Cleared Transactions	482.78
Cleared Balance	13,076.01
Register Balance as of 08/31/2024	13,076.01
Ending Balance	13.076.01

GO Bonch Beconsiled 9/5/24

11:44 AM 09/05/24

## SFMD Contingency Fund Reconciliation Summary

Coconino County Treasurer, Period Ending 08/31/2024

	Aug 31, 24
Beginning Balance	1,777,204.90
Cleared Balance	1,777,204.90
Register Balance as of 08/31/2024	1,777,204.90
Ending Balance	1,777,204.90

Contingency Fund

Reconciled 9/5/24

## Summit Fire District Reconciliation Summary

105 Petty Cash, Period Ending 09/09/2024

	Sep 9, 24		
Beginning Balance Cleared Transactions	1,903.94		
Deposits and Credits - 3 items	130.75		
Total Cleared Transactions	130.75		
Cleared Balance	2,034.69		
Register Balance as of 09/09/2024	2,034.69		
	2,034.69		
Ending Balance	2.034.69		

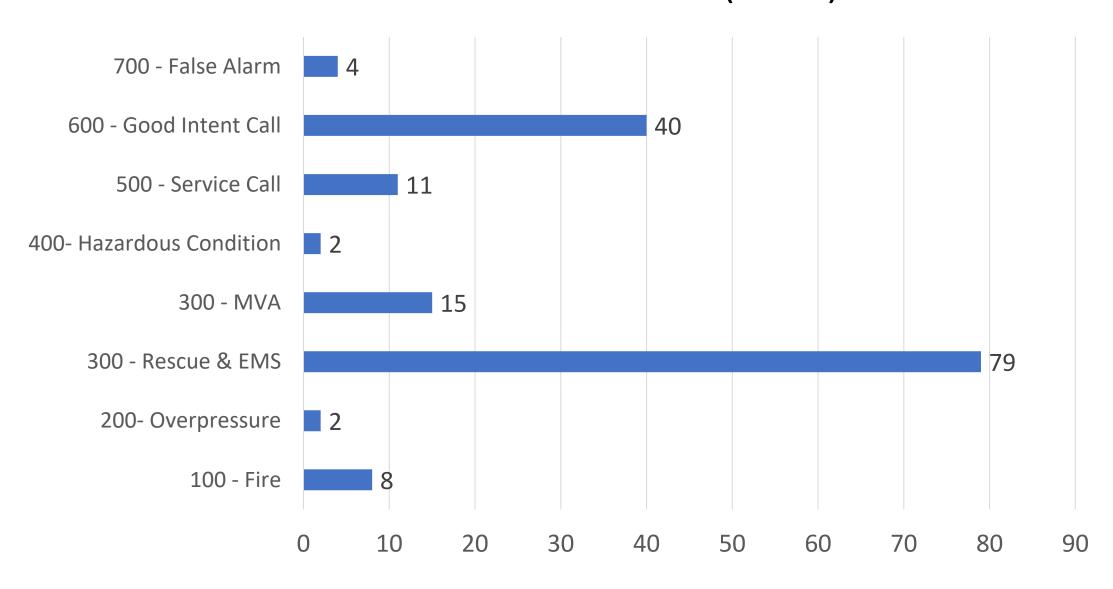
Reconciled 9/10/24 Jammy

9/10/24	.04
	.50
	.90
ecture representatives to excellent appropries recognised all lowers and committee of the representative and the recognised appropriate and the recognised	6.25
	10,-
	80 -
The state of the s	300-
3.16	80-
30.69	150-
700	300
	75-
	1000 -
WITCHESTERS OF CHESSES AND A CONC. THE CONC. AND A SECURE WAS A STORY OF THE CONC. OF THE CONC. AND A SECURE AS A	10
	9
	10
	10

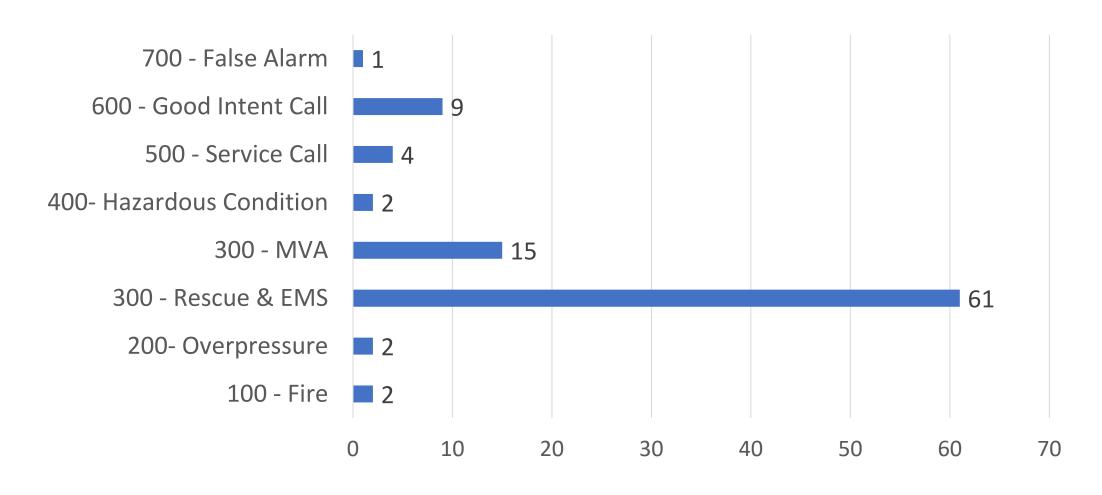
# SFMD BC Run Report

August 2024 Statistics

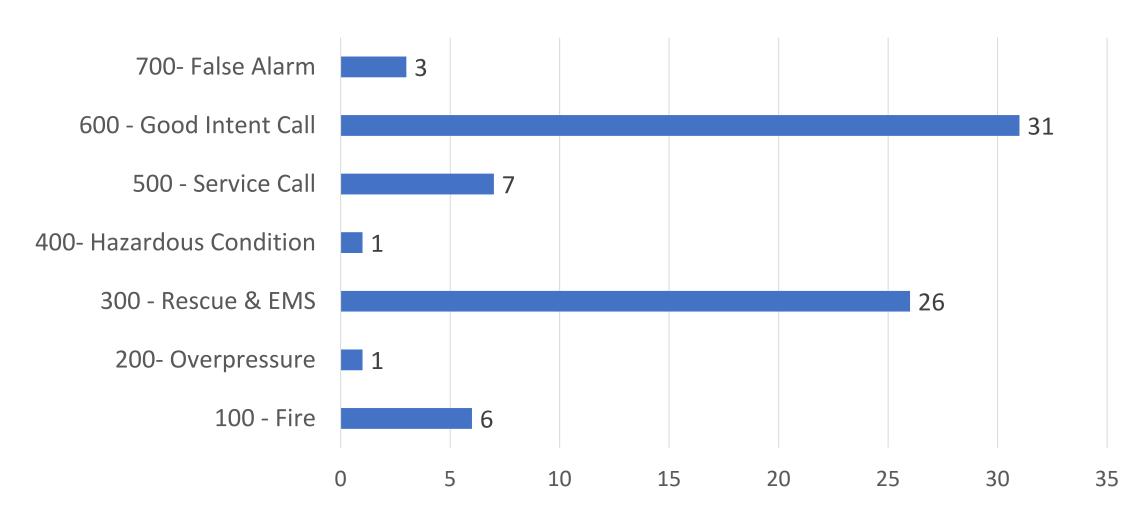
# Total Incidents (171)



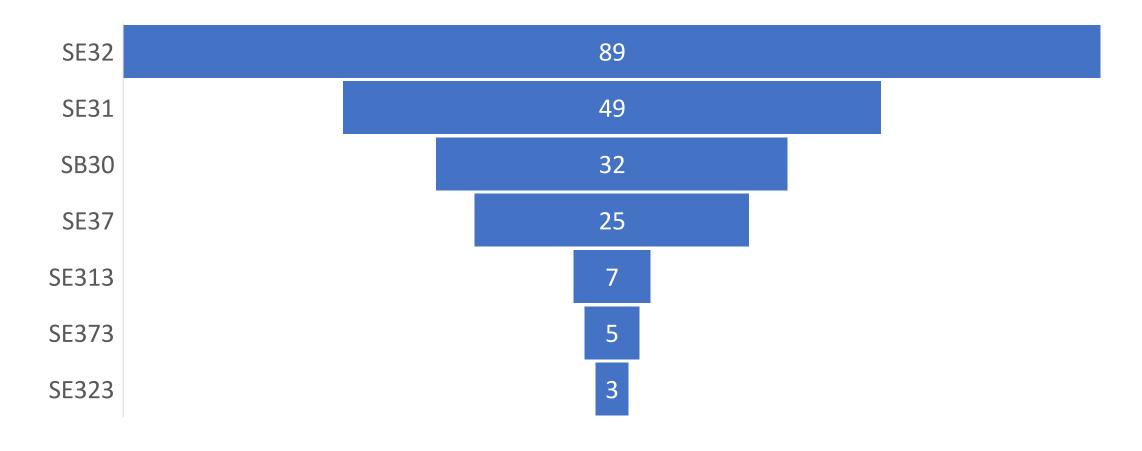
# Emergent Calls (96 Total)



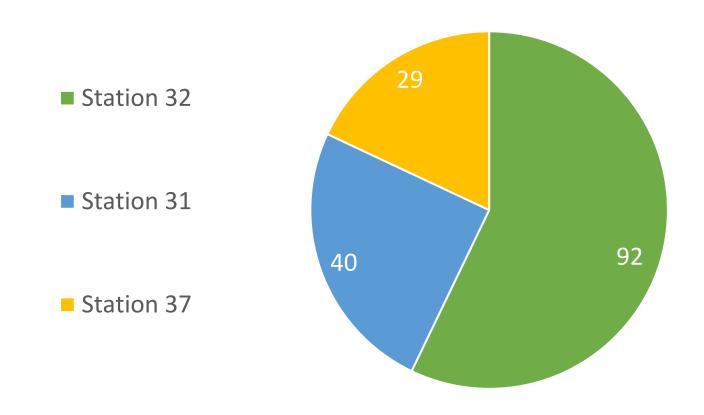
# Non-Emergent Calls (75 Total)



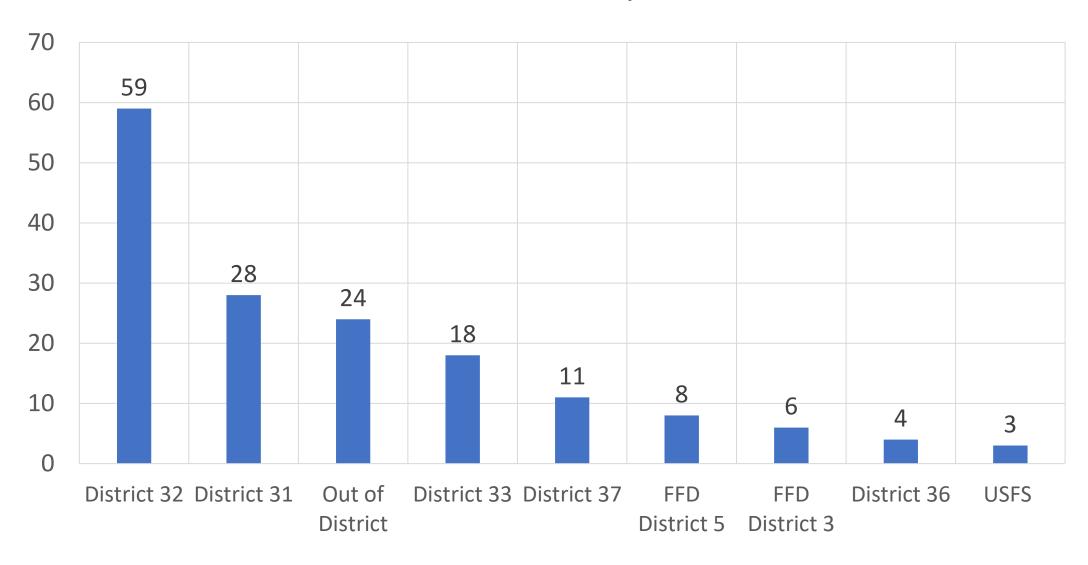
# Total Runs by Unit



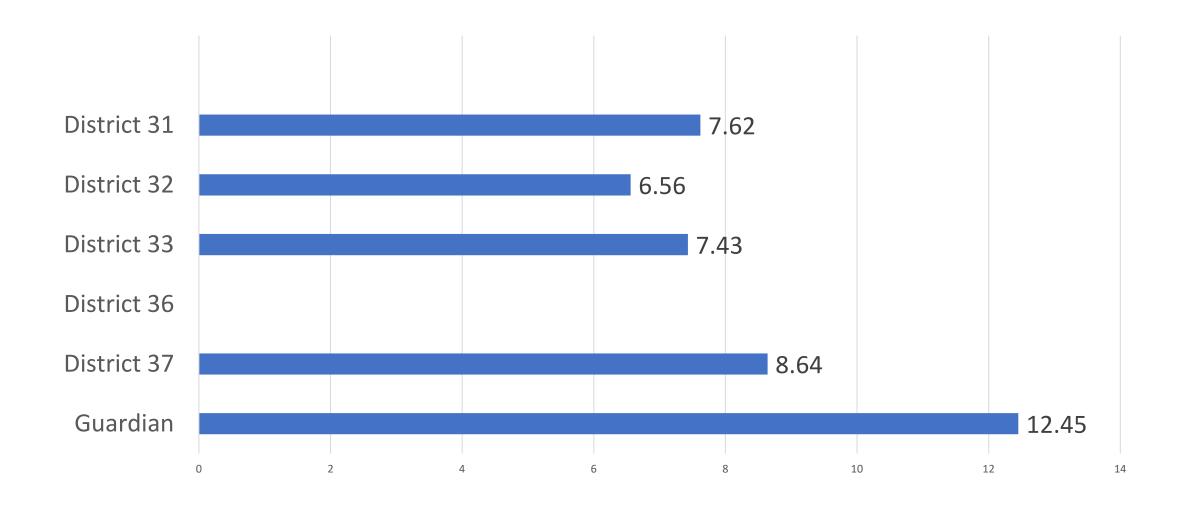
# Total Incidents by Station



# Incident Count by District

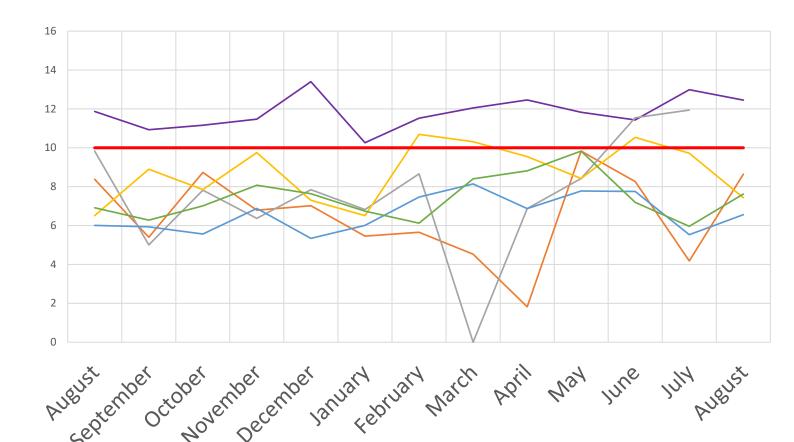


# Average Response Time- In district



### Response Time Trend

- —Guardian
- —District 37
- —District 36
- —District 33
- —District 32
- —District 31
- Benchmark <10 minutes</p>



# Benchmark Goal: Rural area, Emergent Response <10-minute, 90% of the time

District	Total Calls	<10 minute response	Percentage
31	20	17	85%
32	39	34	87%
33	12	11	92%
36	0	0	
37	3	2	67%

### Summit Auto Aid

Aid Given Or Received	District	Incident Type
Automatic aid given	OTHER COUNTY AREAS	Dispatched & canceled en route
Mutual aid given	FIRE DISTRICT 5	Dispatched & canceled en route
Mutual aid given	SFMD District 32	Dispatched & canceled en route
Automatic aid given	SFMD District 31	Dispatched & canceled en route
Automatic aid given	SFMD District 32	Dispatched & canceled en route
Automatic aid given	SFMD District 31	Medical Call Canceled en route
Automatic aid given	SFMD District 32	Medical Call Canceled en route
Automatic aid given	FIRE DISTRICT 3	Medical Call Canceled en route
Automatic aid given	SFMD District 31	Medical Call Canceled en route
Automatic aid given	SFMD District 37	No Medical Emergency
	Automatic aid given Mutual aid given Mutual aid given Automatic aid given	Automatic aid given  Mutual aid given  FIRE DISTRICT 5  Mutual aid given  SFMD District 32  Automatic aid given  SFMD District 31  Automatic aid given  SFMD District 32  Automatic aid given  SFMD District 31  Automatic aid given  SFMD District 31  Automatic aid given  SFMD District 32  FIRE DISTRICT 3  Automatic aid given  SFMD District 32  SFMD District 32  Automatic aid given  SFMD District 32  SFMD District 31

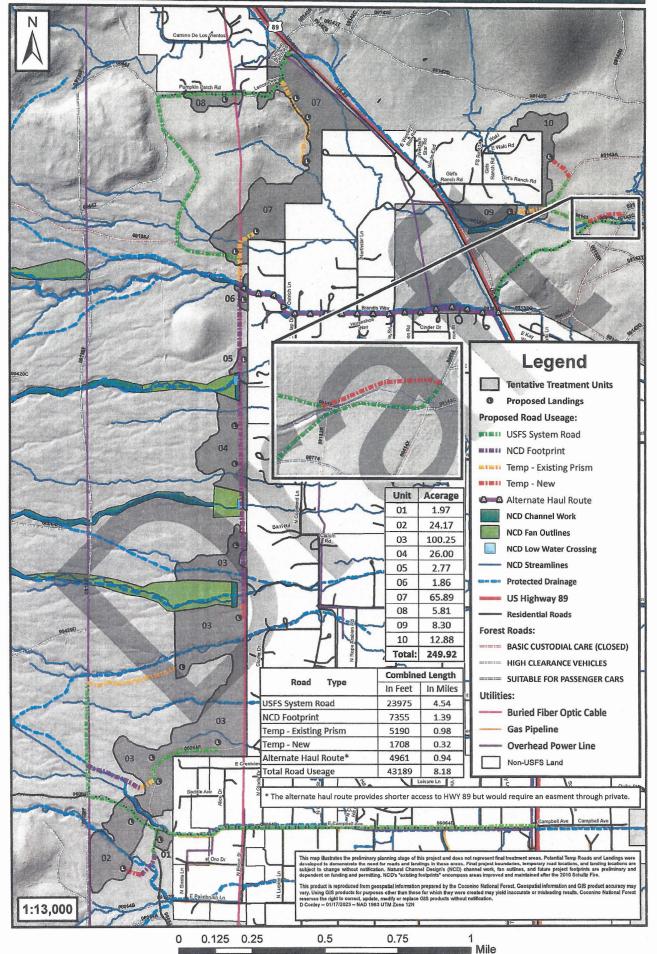
# Flagstaff Auto Aid

Aid Given Or Received	<b>Aided Agency</b>	<u>District</u>	<u>Incident Type</u>
Automatic aid given	FFD	FFD District 3	No Medical Emergency
Automatic aid given	FFD	FFD District 5	Medical assist, assist EMS crew
Automatic aid given	FFD	FFD District 3	Good intent call, other
Automatic aid given	FFD	FFD District 3	Medical assist, assist EMS crew
Automatic aid given	FFD	FFD District 5	Dispatched and cancelled on scene
Automatic aid given	FFD	FFD District 3	Assist invalid
Automatic aid given	FFD	FFD District 3	Dispatched & canceled en route
Automatic aid given	FFD	FFD District 3	Unintentional transmission of alarm, other



### Timberline/Wupatki Trails Hazardous Fuel Reduction Project Flagstaff Ranger District, Coconino National Forest





### **Timberline Prescribed Burn Project Area**

Planned between mid-October to mid-November 2024 I backte ne to N 2115 40 Campbell Ave FR 743 Total acres = 1,703 Little Elden Spring Horse Camp FR 556 Elden Springs Re Elden Springs Rd • This project includes 1,730 acres in total and is planned for some time between mid-October and mid-November, depending on weather conditions. It will likely be divided into several blocks, which means it will be conducted over several days. · Dozers and personnel will be working in this area throughout the summer to prepare it for safe burning when the time comes. • This burn will help protect surrounding communities by reducing forest fuels. E Yen Ln · Fire Managers will make every effort to minimize smoke impacts and choose days when weather is predicted to transport the smoke up and over the community.

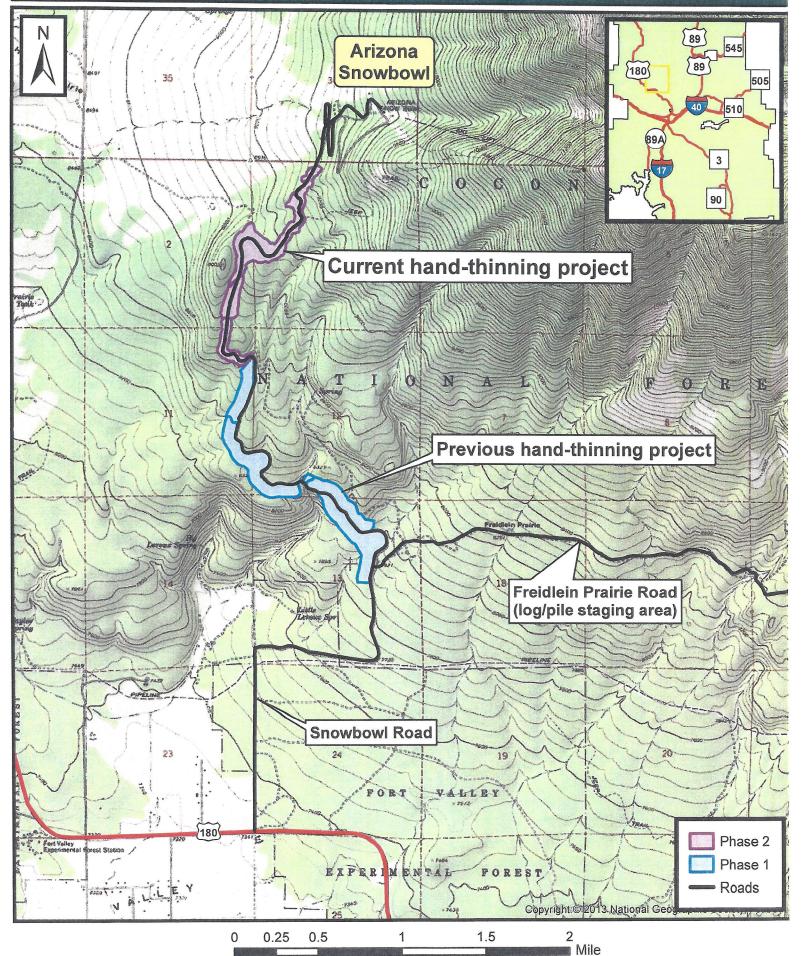
• For more info, contact: Ryan Rawlinson at ryan.rawlinson@usda.gov or Tyler Knight at steven.knight@usda.gov



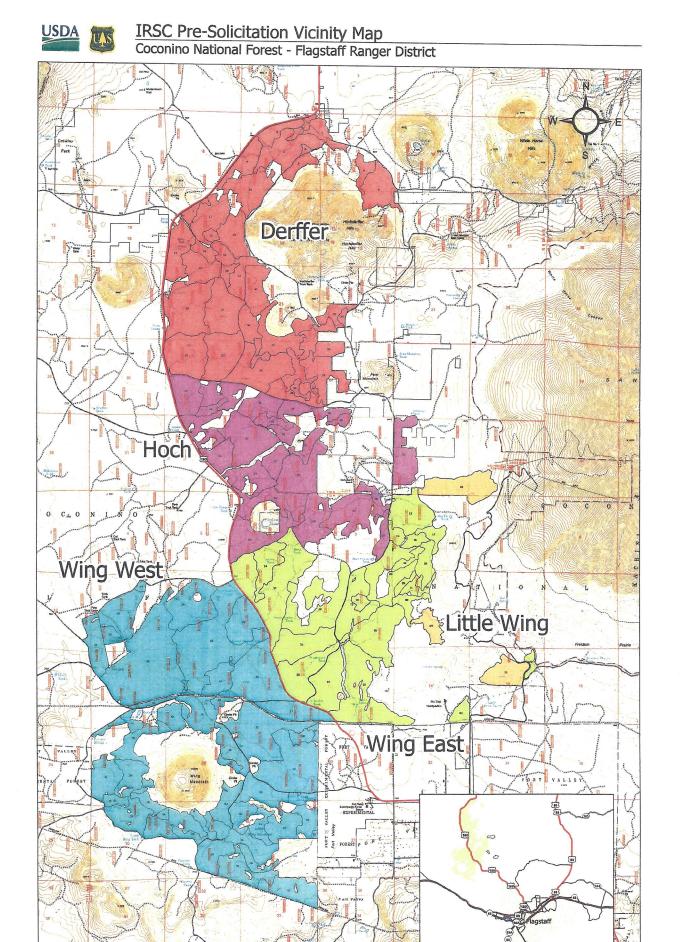
### Snowbowl Road Phase 2 Thinning Project

Flagstaff Ranger District, Coconino National Forest









### **Summit Fire and Medical District Fire Board Meeting**

## **Action 7a**

**To:** SFMD Fire Board

From: SFMD Administration

**Date:** September 18, 2024

Review, discuss and possible action: Approval of First Amendment

to Communications Site Lease Agreement with Cellco Partnership

**Title:** dba Verizon Wireless.

Approval of the First Amendment to Communications Site Lease

Agreement.

Action Summary: This is a contract renewal (amendment) for the cell tower located at

Fire Station #32, referred to as "American Tower". The contract currently expires on August 31, 2041, but this amendment allows for the tenant to extend the lease for six (6) additional five (5) year terms

which could take it to 2071.

Financial Impacts: This amendment also includes an escalator of 3% each year with the

original rent being \$1,140.60. This was not included in the original

lease.

Relation to Goals: Create efficiencies that improve and sustain the capabilities of the

District and Improve the resources of the District both human and

capital.

**Key Considerations:** 

Recommended Action:

Attachments: Site Lease Agreement

Suggested Motion Motion to approve the First Amendment to the Communications Site

Lease Agreement for the cell tower located at Sta #32.

#### THE FIRST AMENDMENT TO COMMUNICATIONS SITE LEASE AGREEMENT

This First Amendment to Communications Site Lease Agreement (this "Amendment") is made effective as of the latter signature date hereof (the "Effective Date") by and between Summit Fire District, a political subdivision of the State of Arizona ("Landlord") and Cellco Partnership d/b/a Verizon Wireless ("Tenant") (Landlord and Tenant being collectively referred to herein as the "Parties").

#### RECITALS

WHEREAS, Landlord owns the real property described on **Exhibit A** attached hereto and by this reference made a part hereof (the "Parent Parcel"); and

WHEREAS, Landlord (or its predecessor-in-interest) and Tenant (or its predecessor-in-interest) entered into that certain Communications Site Lease Agreement dated August 17, 2010 (as the same may have been amended, collectively, the "Lease"), pursuant to which the Tenant leases a portion of the Parent Parcel and is the beneficiary of certain easements for access and public utilities, all as more particularly described in the Lease (such portion of the Parent Parcel so leased along with such portion of the Parent Parcel so affected, collectively, the "Leased Premises"), which Leased Premises are also described on Exhibit A; and

WHEREAS, Tenant, Verizon Communications Inc., a Delaware corporation, and other parties identified therein, entered into a Management Agreement and a Master Prepaid Lease, both with an effective date of March 27, 2015 and both with ATC Sequoia LLC, a Delaware limited liability company ("American Tower"), pursuant to which American Tower subleases, manages, operates and maintains, as applicable, the Leased Premises, all as more particularly described therein; and

WHEREAS, Tenant has granted American Tower a limited power of attorney (the "POA") to, among other things, prepare, negotiate, execute, deliver, record and/or file certain documents on behalf of Tenant, all as more particularly set forth in the POA; and

WHEREAS, Landlord and Tenant desire to amend the terms of the Lease to extend the term thereof and to otherwise modify the Lease as expressly provided herein.

**NOW THEREFORE**, in consideration of the foregoing recitals and the mutual covenants set forth herein and other good and valuable consideration, the receipt, adequacy, and sufficiency of which are hereby acknowledged, the Parties hereby agree as follows:

1. Lease Term Extended. Notwithstanding anything to the contrary contained in the Lease or this Amendment, the Parties agree the Lease originally commenced on September 1, 2011 and, without giving effect to the terms of this Amendment but assuming the exercise by Tenant of all remaining renewal options contained in the Lease (each an "Existing Renewal Term" and, collectively, the "Existing Renewal Terms"), the Lease is otherwise scheduled to expire on August 31, 2041. In addition to any Existing Renewal Term(s), the Lease is hereby amended to provide Tenant with the option to extend the Lease for each of six (6) additional five (5) year renewal terms (each a "New Renewal Term" and, collectively, the "New Renewal Terms"). Notwithstanding anything to the contrary contained in the Lease, as modified by this Amendment, (a) all Existing Renewal Terms and New Renewal Terms shall automatically renew unless Tenant notifies Landlord that Tenant elects not to renew the Lease at least sixty (60) days prior to the commencement of the next Renewal Term (as defined below) and (b) Landlord shall be able to terminate the Lease only in the event of a material default by Tenant, which default is not cured within sixty (60) days of Tenant's receipt of written notice thereof, provided, however, in the event that Tenant has diligently commenced to cure a material default within sixty (60) days of Tenant's actual receipt of notice

ATC Site No: 418859 VZW Site No: 419543

Site Name: AZ2 WINONA AZ

thereof and reasonably requires additional time beyond the sixty (60) day cure period described herein to effect such cure, Tenant shall have such additional time as is necessary (beyond the sixty [60] day cure period) to effect the cure. References in this Amendment to "Renewal Term" shall refer, collectively, to the Existing Renewal Term(s) and the New Renewal Term(s). The Landlord hereby agrees to execute and return to Tenant an original Memorandum of Lease in the form and of the substance attached hereto as Exhibit B and by this reference made a part hereof (the "Memorandum") executed by Landlord, together with any applicable forms needed to record the Memorandum, which forms shall be supplied by Tenant to Landlord.

- 2. Rent and Escalation. As of the Effective Date, the Parties hereby acknowledge and agree that the rent payable from Tenant to Landlord under the Lease, is equal to One thousand one hundred forty and 60/100 Dollars (\$1,140.60) per month (the "Rent"). Commencing on September 1, 2024 and on each successive annual anniversary thereof, Rent due under the Lease, as modified by this Amendment, shall increase by an amount equal to three percent (3%) of the then current Rent. In the event of any overpayment of Rent prior to or after the Effective Date, Tenant shall have the right to deduct from any future Rent payments an amount equal to the overpayment amount. Notwithstanding anything to the contrary contained in the Lease, all Rent and any other payments expressly required to be paid by Tenant to Landlord under the Lease and this Amendment shall be paid to Summit AZ Fire District. The escalations in this Section shall be the only escalations to the Rent and any/all rental escalations otherwise contained in the Lease are hereby null and void and are of no further force and effect.
- 3. Landlord and Tenant Acknowledgments. Except as modified herein, the Lease and all provisions contained therein remain in full force and effect and are hereby ratified and affirmed. In the event there is a conflict between the Lease and this Amendment, this Amendment shall control. The Parties hereby agree that no defaults exist under the Lease. To the extent Tenant needed consent and/or approval from Landlord for any of Tenant's activities at and uses of the site prior to the Effective Date, including subleasing to American Tower, Landlord's execution of this Amendment is and shall be considered consent to and approval of all such activities and uses and confirmation that no additional consideration is owed to Landlord for such activities and uses. Tenant and Tenant's sublessees and customers shall have vehicular (specifically including truck) and pedestrian access to the Leased Premises from a public right of way on a 24 hours per day, 7 days per week basis, together with utilities services to the Leased Premises from a public right of way. Upon request by Tenant and at Tenant's sole cost and expense and for no additional consideration to Landlord, Landlord hereby agrees to promptly execute and return to Tenant building permits, zoning applications and other forms and documents, including a memorandum of lease, as required for the use of the Leased Premises by Tenant and/or Tenant's customers, licensees, and sublessees. Landlord hereby appoints Tenant as Landlord's attorney-in-fact coupled with an interest to prepare, execute and deliver land use and zoning and building permit applications that concern the Leased Premises, on behalf of Landlord with federal, state and local governmental authorities, provided that such applications shall be limited strictly to the use of the Leased Premises as a wireless telecommunications facility and that such attorney-in-fact shall not allow Tenant to re-zone or otherwise reclassify the Leased Premises or the Parent Parcel. The terms, provisions, and conditions of this Section shall survive the execution and delivery of this Amendment.
- 4. Non-Compete. During the original term, any Existing Renewal Terms, and/or any New Renewal Terms of the Lease, as modified by this Amendment, Landlord shall not sell, transfer, grant, convey, lease, and/or license by deed, easement, lease, license or other legal instrument, an interest in and to, or the right to use or occupy any portion of the Parent Parcel or Landlord's contiguous, adjacent, adjoining or surrounding property to any person or entity directly or indirectly engaged in the business of owning, acquiring, operating, managing, investing in or leasing wireless telecommunications infrastructure (any such person or entity, a "Third Party Competitor") without the prior written consent of Tenant, which may

ATC Site No: 418859 VZW Site No: 419543 Site Name: AZ2 WINONA AZ be withheld, conditioned, and/or delayed in Tenant's sole, reasonable discretion.

- 5. Landlord Statements. Landlord hereby represents and warrants to Tenant that: (i) to the extent applicable, Landlord is duly organized, validly existing, and in good standing in the jurisdiction in which Landlord was organized, formed, or incorporated, as applicable, and is otherwise in good standing and authorized to transact business in each other jurisdiction in which such qualifications are required; (ii) Landlord has the full power and authority to enter into and perform its obligations under this Amendment, and, to the extent applicable, the person(s) executing this Amendment on behalf of Landlord, have the authority to enter into and deliver this Amendment on behalf of Landlord; (iii) no consent, authorization, order, or approval of, or filing or registration with, any governmental authority or other person or entity is required for the execution and delivery by Landlord of this Amendment; (iv) Landlord is the sole owner of the Leased Premises and all other portions of the Parent Parcel; (v) to the best of Landlord's knowledge, there are no agreements, liens, encumbrances, claims, claims of lien, proceedings, or other matters (whether filed or recorded in the applicable public records or not) related to, encumbering, asserted against, threatened against, and/or pending with respect to the Leased Premises or any other portion of the Parent Parcel which do or could (now or any time in the future) adversely impact, limit, and/or impair Tenant's rights under the Lease, as amended and modified by this Amendment; (vi) so long as Tenant performs its obligations under the Lease, Tenant shall peaceably and quietly have, hold and enjoy the Leased Premises, and Landlord shall not act or permit any third person to act in any manner which would interfere with or disrupt Tenant's business or frustrate Tenant or Tenant's customers' use of the Leased Premises and (vii) the square footage of the Leased Premises is the greater of Tenant's existing improvements on the Parent Parcel or the land area conveyed to Tenant under the Lease. The representations and warranties of Landlord made in this Section shall survive the execution and delivery of this Amendment. Landlord hereby does and agrees to indemnify Tenant for any damages, losses, costs, fees, expenses, or charges of any kind sustained or incurred by Tenant as a result of the breach of the representations and warranties made herein or if any of the representations and warranties made herein prove to be untrue. The aforementioned indemnification shall survive the execution and delivery of this Amendment.
- 6. <u>Confidentiality</u>. Notwithstanding anything to the contrary contained in the Lease or in this Amendment, Landlord agrees and acknowledges that all the terms of this Amendment and the Lease and any information furnished to Landlord by Tenant or American Tower in connection therewith shall be and remain confidential. Except with Landlord's family, attorney, accountant, broker, lender, a prospective fee simple purchaser of the Parent Parcel, or if otherwise required by law, Landlord shall not disclose any such terms or information without the prior written consent of Tenant. The terms and provisions of this Section shall survive the execution and delivery of this Amendment.
- 7. Notices. The Parties acknowledge and agree that Section 17 of the Lease is hereby deleted in its entirety and is of no further force and effect. From and after the Effective Date the notice address and requirements of the Lease, as modified by this Amendment, shall be controlled by this Section of this Amendment. All notices must be in writing and shall be valid upon receipt when delivered by hand, by nationally recognized courier service, or by First Class United States Mail, certified, return receipt requested to the addresses set forth herein: to Landlord at: 8905 North Koch Field Road, Flagstaff, AZ 86004; to Tenant at: Verizon Wireless, Attn.: Network Real Estate, 180 Washington Valley Road, Bedminster, NJ 07921; with copy to: American Tower, Attn.: Land Management, 10 Presidential Way, Woburn, MA 01801; and also with copy to: Attn.: Legal Dept. 116 Huntington Avenue, Boston, MA 02116. Any of the Parties, by thirty (30) days prior written notice to the others in the manner provided herein, may designate one or more different notice addresses from those set forth above. Refusal to accept delivery of any notice or the inability to deliver any notice because of a changed address for which no notice was given as required herein, shall be deemed to be receipt of any such notice.

ATC Site No: 418859 VZW Site No: 419543 Site Name: AZ2 WINONA AZ

- 8. Counterparts. This Amendment may be executed in several counterparts, each of which when so executed and delivered, shall be deemed an original and all of which, when taken together, shall constitute one and the same instrument, even though all Parties are not signatories to the original or the same counterpart. Furthermore, the Parties may execute and deliver this Amendment by electronic means such as .pdf or similar format. Each of the Parties agrees that the delivery of the Amendment by electronic means will have the same force and effect as delivery of original signatures and that each of the Parties may use such electronic signatures as evidence of the execution and delivery of the Amendment by all Parties to the same extent as an original signature.
- 9. Tenant's Securitization Rights; Estoppel. The Parties acknowledge and agree that the second paragraph in Section 11 of the Lease is hereby deleted in its entirety and is of no further force and effect. From and after the Effective Date the obligations of the Parties with respect to Tenant's securitization rights shall be controlled by this Section of this Amendment. Landlord hereby consents to the granting by Tenant and/or American Tower of one or more leasehold mortgages, collateral assignments, liens, and/or other security interests (collectively, a "Security Interest") in Tenant's (or American Tower's) interest in the Lease, as amended, and all of Tenant's (or American Tower's) property and fixtures attached to and lying within the Leased Premises and further consents to the exercise by Tenant's (or American Tower's) mortgagee ("Tenant's Mortgagee") of its rights to exercise its remedies, including without limitation foreclosure, with respect to any such Security Interest. Landlord shall recognize the holder of any such Security Interest of which Landlord is given prior written notice (any such holder, a "Holder") as "Tenant" hereunder in the event a Holder succeeds to the interest of Tenant and/or American Tower hereunder by the exercise of such remedies. Landlord further agrees to execute a written estoppel certificate within thirty (30) days of written request of the same by Tenant, American Tower or Holder.
- 10. Taxes. The Parties acknowledge and agree that Section 12 of the Lease is hereby deleted in its entirety and is of no further force and effect. From and after the Effective Date the obligations of the Parties with respect to taxes shall be controlled by this Section of this Amendment. During the term of the Lease, as modified by this Amendment, Tenant shall pay when due all real property, personal property, and other taxes, fees, and assessments that are directly attributable to Tenant's improvements on the Leased Premises (the "Applicable Taxes") directly to the local taxing authority to the extent that the Applicable Taxes are billed directly to Tenant. Tenant hereby agrees to reimburse Landlord for any Applicable Taxes billed directly to Landlord (which shall not include any taxes or other assessments attributable to periods prior to the Effective Date). Landlord must furnish written documentation (the substance and form of which shall be reasonably satisfactory to Tenant) of any Applicable Taxes along with proof of payment of the same by Landlord. Landlord shall submit requests for reimbursement in writing to: American Tower Corporation, Attn: Landlord Relations, 10 Presidential Way, Woburn, MA 01801 unless otherwise directed by Tenant from time to time. Subject to the requirements set forth in this Section, Tenant shall make such reimbursement payment within forty-five (45) days of receipt of a written reimbursement request from Landlord. Anything to the contrary notwithstanding, Landlord is only eligible for reimbursement if Landlord requests reimbursement within one (1) year after the date such taxes became due. Additionally, Landlord shall not be entitled to reimbursement for any costs associated with an increase in the value of Landlord's real property calculated based on any monetary consideration paid from Tenant to Landlord. If Landlord fails to pay when due any real property, personal property, and other taxes, fees, and assessments affecting the Parent Parcel, Tenant shall have the right, but not the obligation, to pay such taxes on Landlord's behalf and: (i) deduct the full amount of any such taxes paid by Tenant on Landlord's behalf from any future payments required to be made by Tenant to Landlord hereunder; (ii) demand reimbursement from Landlord, which reimbursement payment Landlord shall make within thirty (30) days of such demand by Tenant; and/or (iii) collect from Landlord any such tax payments made by Tenant on Landlord's behalf by any lawful means.

ATC Site No: 418859 VZW Site No: 419543

Site Name: AZ2 WINONA AZ

- 11. Removal. The Parties acknowledge and agree that third sentence in Section 7(a) of the Lease is hereby deleted in its entirety and is of no further force and effect. From and after the Effective Date the obligations of the Parties with respect to removal shall be controlled by this Section of this Amendment. Within 60 days of the expiration or termination of the Lease, Tenant shall remove all of its communications equipment and other personal property from the Leased Premises, but not including underground utilities, if any, and restore the Leased Premises to its original condition, reasonable wear and tear excepted and casualty damage excepted. Landlord agrees and acknowledges that all of the equipment, conduits, fixtures and personal property of Tenant shall remain the personal property of Tenant and Tenant shall have the right to remove the same at any time during the term, whether or not said items are considered fixtures and attachments to real property under applicable laws.
- 12. <u>Conflict/Capitalized Terms</u>. The Parties hereby acknowledge and agree that in the event of a conflict between the terms and provisions of this Amendment and those contained in the Lease, the terms and provisions of this Amendment shall control. Except as otherwise defined or expressly provided in this Amendment, all capitalized terms used in this Amendment shall have the meanings or definitions ascribed to them in the Lease. To the extent of any inconsistency in or conflict between the meaning, definition, or usage of any such capitalized terms or similar or analogous terms in the Lease, the meaning, definition, or usage of any such capitalized terms in this Amendment shall control.

[SIGNATURES COMMENCE ON FOLLOWING PAGE]

ATC Site No: 418859 VZW Site No: 419543 Site Name: AZ2 WINONA AZ